

AGENDA MEETING OF THE INLAND EMPIRE UTILITIES AGENCY* BOARD OF DIRECTORS

WEDNESDAY, OCTOBER 18, 2023 10:00 A.M.

AGENCY HEADQUARTERS
BOARD ROOM
6075 KIMBALL AVENUE, BUILDING A
CHINO, CALIFORNIA 91708
VIEW THE MEETING LIVE ONLINE AT IEUA.ORG
TELEPHONE ACCESS: (415) 856-9169 / Conf Code: 373 012 992#

The public may participate and provide public comment during the meeting by attending the meeting inperson or by dialing the number provided above. Comments may also be submitted by email to the Board Secretary/Office Manager Denise Garzaro at dgarzaro@ieua.org prior to the completion of the Public Comment section of the meeting. Comments will be distributed to the Board of Directors.

CALL TO ORDER OF THE INLAND EMPIRE UTILITIES AGENCY BOARD OF DIRECTORS MEETING

FLAG SALUTE

PUBLIC COMMENT

Members of the public may address the Board on any item that is within the jurisdiction of the Board; however, no action may be taken on any item not appearing on the agenda unless the action is otherwise authorized by Subdivision (b) of Section 54954.2 of the Government Code. Those persons wishing to address the Board on any matter, whether or not it appears on the agenda, are requested to email the Board Secretary/Office Manager prior to the public comment section or request to address the Board during the public comments section of the meeting. Comments will be limited to three minutes per speaker.

ADDITIONS TO THE AGENDA

In accordance with Section 54954.2 of the Government Code (Brown Act), additions to the agenda require two-thirds vote of the legislative body, or, if less than two-thirds of the members are present, a unanimous vote of those members present, that there is a need to take immediate action and that the need for action came to the attention of the local agency subsequent to the agenda being posted.

NEW, PROMOTED AND RECLASSIFIED EMPLOYEE INTRODUCTIONS

*A Municipal Water District

PRESENTATION

• <u>ADVANCED WATER TREATMENT OPERATOR CHAMPIONS AWARD –</u> Charles Greely, California Water Environment Association President

1. CONSENT ITEMS

NOTICE: All matters listed under the Consent Calendar are considered to be routine and non-controversial and will be acted upon by the Board by one motion in the form listed below. There will be no separate discussion on these items prior to the time the Board votes unless any Board members, staff or the public requests specific items be discussed and/or removed from the Consent Calendar for separate action.

A. MINUTES

Approve minutes of the September 6 and September 20, 2023 Board Meetings.

B. REPORT ON GENERAL DISBURSEMENTS

Staff recommends that the Board approve the total disbursements for the month of August 2023, in the amount of \$23,762,590.39.

C. ONLINE LEARNING PLATFORM CONTRACT AMENDMENT

Staff recommends that the Board:

- 1. Amend Contract No. 4600002974 with Skillsoft Percipio in the amount of \$85,360, increasing the total contract from \$119,618 to \$204,979, for two additional years, extending the contract through September 2025; and
- 2. Authorize the General Manager to execute the contract amendment, subject to non-substantive changes.

D. <u>ADOPT RESOLUTION NO. 2023-10-2 FOR U.S. BUREAU OF RECLAMATION WATERSMART DROUGHT RESPONSE PROGRAM:</u> <u>DROUGHT RESILIENCY PROJECTS FOR FY 2024 GRANT APPLICATION</u>

Staff recommends that the Board Adopt Resolution No. 2023-10-2, authorizing the General Manager or designee to execute the U.S. Bureau of Reclamation WaterSMART Drought Response Assistance Agreement and to submit all required documents to the U.S. Bureau of Reclamation.

E. COLLECTIBLE WORK AGREEMENT AMENDMENT FOR GAS RELOCATION FOR THE NORTH SYSTEM NORTH TRUNK SEWER SIPHON REPLACEMENT PROJECT

Staff recommends that the Board:

- 1. Approve the amendment for the Collectible Work Agreement with SoCal Gas for the gas pipeline relocation in the amount of \$172,872, Project No. EN20064, increasing the agreement amount from \$390,156 to \$563,028 (44% increase); and
- 2. Authorize the General Manager to approve the final payment of the Collectible Work Agreement.

2. ACTION ITEMS

A. <u>APPROVAL AND EXECUTION OF NEW REGIONAL SEWAGE</u> SERVICE CONTRACT

Staff recommends that the Board:

- Approve the new Regional Sewage Service Contract for the establishment of the provisions governing the collection, treatment, and disposal of sewage to the IEUA Regional Sewage System and preservation of the right of the first purchase of recycled water; and
- 2. Authorize the President of the IEUA Board of Directors to execute the new Regional Sewage Service Contract with the City of Chino Hills, Cucamonga Valley Water District, City of Fontana, and City of Upland effective January 2, 2024, subject to non-substantive changes.

B. ADOPTION OF RESOLUTION NO. 2023-10-3, ESTABLISHING IMPORTED WATER RATES AND THE READINESS TO SERVE TENYEAR ROLLING AVERAGE PASS-THROUGH

Staff recommends that the Board adopt Resolution No. 2023-10-3, Establishing Imported Water Rates and Readiness-to-Serve (RTS) Ten-Year Rolling Average (TYRA) Pass-Through retroactive to July 1, 2023, and rescind Resolution No. 2023-6-5 adopted in June 2023.

C. POLYMER CHEMICAL CONTRACT AWARD

Staff recommends that the Board:

- 1. Approve the award to provide the supply of polymer chemical, Contract No. 4600003418, to Solenis, LLC, for an eight-month contract, with four one-year renewal options, for a potential total contract term of four years and eight months for a not-to-exceed amount of \$17,000,000; and
- 2. Authorize the General Manager to execute the contract, subject to non-substantive changes.

D. FISCAL YEAR 2023/24 FIRST QUARTER BUDGET AMENDMENT

Staff recommends that the Board:

- 1. Amend the annual budget for 69 projects in the amount of \$18,098,147 and amend the total project budget for 20 projects in the amount of \$14,389,500 in various funds; and
- 2. Adopt Resolution No. 2023-10-1, approving the Agency's FY 2023/24 amended budget.

3. INFORMATION ITEMS

A. <u>RP-5 EXPANSION PROJECT UPDATE - OCTOBER 2023</u> (POWERPOINT)

RECEIVE AND FILE INFORMATION ITEMS

- B. <u>FEDERAL LEGISLATIVE REPORT FROM CARPI AND CLAY</u> (WRITTEN)
- C. <u>STATE LEGISLATIVE REPORT FROM WEST COAST ADVISORS</u> (WRITTEN)
- D. PUBLIC OUTREACH AND COMMUNICATION (WRITTEN)
- E. GROUNDWATER RECHARGE UPDATE (POWERPOINT)
- F. TREASURER'S REPORT OF FINANCIAL AFFAIRS FOR THE MONTH ENDED AUGUST 2023 (WRITTEN/ POWERPOINT)
- 4. AGENCY REPRESENTATIVES' REPORTS
 - A. <u>SANTA ANA WATERSHED PROJECT AUTHORITY REPORT</u> (WRITTEN)

October 17, 2023 SAWPA Commission Meeting.

B. <u>METROPOLITAN WATER DISTRICT OF SOUTHERN CALIFORNIA</u>
<u>REPORT (WRITTEN)</u>

September 26 and October 10, 2023 MWD Board meetings.

C. REGIONAL SEWERAGE PROGRAM POLICY COMMITTEE REPORT (WRITTEN)

October 5, 2023 Regional Sewerage Program Policy Committee.

- D. <u>CHINO BASIN WATERMASTER REPORT (WRITTEN)</u>
 September 28, 2023 Chino Basin Watermaster Board meeting.
- E. <u>CHINO BASIN DESALTER AUTHORITY REPORT (WRITTEN)</u>
 October 5, 2023 CDA Board meeting.
- F. <u>INLAND EMPIRE REGIONAL COMPOSTING AUTHORITY REPORT</u>
 The next IERCA Board meeting is scheduled for November 6, 2023.
- 5. GENERAL MANAGER'S REPORT (WRITTEN)
- 6. BOARD OF DIRECTORS' REQUESTED FUTURE AGENDA ITEMS
- 7. DIRECTORS' COMMENTS

A. CONFERENCE REPORTS

This is the time and place for the Members of the Board to report on prescheduled Committee/District Representative Assignment meetings, which were held since the last regular Board meeting, and/or any other items of interest.

<u>ADJOURN</u>

Declaration of Posting

I, Denise Garzaro, CMC, Board Secretary/Office Manager of the Inland Empire Utilities Agency*, a Municipal Water District, hereby certify that, per Government Code Section 54954.2, a copy of this agenda has been posted at the Agency's main office, 6075 Kimball Avenue, Building A, Chino, CA and on the Agency's website at www.ieua.org at least seventy-two (72) hours prior to the meeting date and time above.

In compliance with the Americans with Disabilities Act, if you need special assistance to participate in this meeting, please contact the Board Secretary at (909) 993-1736 or dgarzaro@ieua.org, 48 hours prior to the scheduled meeting so that IEUA can make reasonable arrangements to ensure accessibility.

CONSENT CALENDAR ITEM

1A



MINUTES REGULAR WORKSHOP/MEETING OF THE INLAND EMPIRE UTILITIES AGENCY BOARD OF DIRECTORS

WEDNESDAY, SEPTEMBER 6, 2023 10:00 A.M.

DIRECTORS PRESENT:

Marco Tule, President Steven J. Elie, Vice President Jasmin A. Hall, Secretary/Treasurer Michael Camacho, Director

DIRECTOR ABSENT:

Paul Hofer, Director

STAFF PRESENT

Shivaji Deshmukh, P.E., General Manager Christiana Daisy, P.E., Deputy General Manager Kristine Day, Assistant General Manager Deborah Berry, Controller Pietro Cambiaso, Manager of Compliance and Sustainability Robert Delgado, Manager of Maintenance Adrianne Fernandez, Administrative Assistant II Denise Garzaro, Board Secretary/Office Manager Brandon Gonzalez Contreras, Technology Specialist I Michael Hurley, Director of Planning & Resources Nolan King, Manager of Information Technology Michael Larios, Technology Specialist Randy Lee, Director of Finance Alex Lopez, Acting Treasurer Jason Marseilles, Manager of Engineering Travis Sprague, Manager of Asset Management Ken Tam, Manager of Environmental Services Teresa Velarde, Manager of Internal Audit Jeff Ziegenbein, Acting Director of Operations & Maintenance

STAFF PRESENT via Video/Teleconference:

Jennifer Hy-Luk, Executive Assistant Monica Nelson, Administrative Assistant II

OTHERS PRESENT:

Jean Cihigoyenetche, JC Law Firm

A meeting of the Board of Directors of the Inland Empire Utilities Agency* was held at the office of the Agency, 6075 Kimball Avenue, Building A, Chino, California and via video/teleconference on the above date.

President Tule called the meeting to order at 10:05 a.m. Administrative Assistant II Adrianne Fernandez led the Pledge of Allegiance.

PUBLIC COMMENT

There were no public comments.

ADDITIONS TO THE AGENDA

There were no additions to the agenda.

1. ACTION ITEM

A. <u>AGREEMENT FOR THE PROVISION OF SEWER SERVICE TO SPEEDWAY</u> SBC DEVELOPMENT, LLC

Manager of Compliance and Sustainability Pietro Cambiaso provided the staff presentation.

Director Hall inquired about various portions of the agreement and noted that as the representative for the City of Fontana, she wanted to ensure she had sufficient time to reach out to representatives from the City to discuss the agreement.

MOVED BY DIRECTOR ELIE, SECONDED BY DIRECTOR CAMACHO, THE BOARD APPROVED THE AGREEMENT FOR THE PROVISION OF SEWER SERVICE BETWEEN SPEEDWAY SBC DEVELOPMENT, LLC, CITY OF FONTANA, SAN BERNARDINO COUNTY, AND INLAND EMPIRE UTILITIES AGENCY; AND AUTHORIZED THE GENERAL MANAGER TO EXECUTE THE AGREEMENT, SUBJECT TO NON-SUBSTANTIVE CHANGES, AS RECOMMENDED, BY THE FOLLOWING VOTE:

Aves: Camacho, Elie, Tule

Noes: Hall

Absent: Hofer

2. WORKSHOP ITEMS

A. REGIONAL WASTEWATER FEE COLLECTION

Controller Deborah Berry provided the staff presentation.

INFORMATION ITEM ONLY; NO ACTION TAKEN

B. TOOLS FOR EFFECTIVE MANAGEMENT OF ASSETS

Manager of Asset Management Travis Sprague and Manager of Maintenance Robert Delgado provided the staff presentation.

INFORMATION ITEM ONLY; NO ACTION TAKEN

C. REGULATORY COMPLIANCE EVOLUTION AND FUTURE

Manager of Compliance and Sustainability Pietro Cambiaso provided the staff presentation.

INFORMATION ITEM ONLY; NO ACTION TAKEN

3. **GENERAL MANAGER'S COMMENTS**

General Manager Shivaji Deshmukh stated that IEUA staff are currently participating in the Jurupa Community Services District Confined Space Rescue Symposium.

IEUA will be hosting its second career opportunities open house on September 14 from 5:30 to 7:30 p.m. at the IEUA event center. This workforce development initiative enables members of the public to network with IEUA staff and further the Agency's talent pipeline.

4. BOARD OF DIRECTORS' REQUESTED FUTURE AGENDA ITEMS

There were no future requested agenda items from the Board of Directors.

5. BOARD OF DIRECTORS' COMMENTS

There were no Board of Directors' comments.

ADJOURNMENT

President Tule adjourned the meeting at 12:33 p.m. in memory of former Chino Councilmember for Glenn Duncan.

Jasmin A. Hall, Secretary/Treasurer

APPROVED: OCTOBER 18, 2023



MINUTES MEETING OF THE INLAND EMPIRE UTILITIES AGENCY* BOARD OF DIRECTORS

WEDNESDAY, SEPTEMBER 20, 2023 10:00 A.M.

DIRECTORS PRESENT:

Marco Tule, President Steven J. Elie, Vice President Jasmin A. Hall, Secretary/Treasurer Michael Camacho, Director Paul Hofer, Director

STAFF PRESENT:

Christiana Daisy, P.E., Deputy General Manager Kristine Day, Assistant General Manager Andrew Alonzo, Human Resources Officer Tony Arellano, Safety Officer

Jerry Burke, Director of Engineering

Andrea Carruthers, Communications Officer

Francis Concemino, Senior Project Manager

Erik Cortez, Safety Analyst

Robert Delgado, Manager of Maintenance

Jon Florio, Deputy Manager of Maintenance

Denise Garzaro, Board Secretary/Office Manager

Brandon Gonzalez Contreras, Technology Specialist I

Don Hamlett, Director of Information Technology

Matthew Hanson, Acting Business Systems Supervisor

Branden Hodges, Environmental Resources Planner II

Paula Hooven, Acting Budget Officer

Michael Hurley, Director of Planning & Resources

Michael Larios, Technology Specialist I

Julio Lavenant Berumen, Wastewater Treatment Plant Operator-in-Training

Randy Lee, Director of Finance

Alex Lopez, Acting Treasurer Anne Pandey, Grants Administrator

Alyson Piguee, Director of External & Government Affairs

Lauramae Recupero, Business Systems Supervisor

Aurora Rocha Garcia, Associate Engineer

Sandra Salazar, Senior Associate Engineer

Vicky Salazar, Senior Associate Engineer

James Spears, Senior Engineer

Kenneth Tam, Manager of Environmental Services

Ashley Womack, Grants & Government Affairs Officer

Jeff Ziegenbein, Acting Director of Operations & Maintenance Jamal Zughbi, P.E., Senior Project Manager

STAFF PRESENT via Video/Teleconference:

Shivaji Deshmukh, P.E., General Manager Lisa Dye, Director of Human Resources Carolyn Echavarria, Administrative Assistant II Jennifer Hy-Luk, Executive Assistant Linda Johnson, Records Management Supervisor Monica Nelson, Administrative Assistant II Sushmitha Reddy, Manager of Laboratories Bill Tomlinson, Senior Accountant Teresa Velarde, Manager of Internal Audit

OTHERS PRESENT:

Jean Cihigoyenetche, JC Law Firm Nicole deMoet, City of Upland Randall Reed, Cucamonga Valley Water District

A meeting of the Board of Directors of the Inland Empire Utilities Agency* was held at the office of the Agency, 6075 Kimball Avenue, Building A, Chino, California and via video/teleconference on the above date.

President Tule called the meeting to order at 10:00 a.m. Grants Administrator Anne Pandey led the flag salute.

PUBLIC COMMENT

Cucamonga Valley Water District Board President Randall Reed addressed the Board expressing appreciation for the efforts that have been made to enter a new sewerage contract.

City of Upland Environmental Quality Administrator Nicole deMoet noted that the sewerage contract would be considered by the Upland City Council at the September 25 meeting.

ADDITIONS TO THE AGENDA

There were no additions to the agenda.

NEW, PROMOTED AND RECLASSIFIED EMPLOYEE INTRODUCTIONS

The following staff member from the Engineering Department was introduced:

Aurora Rocha Garcia, Associate Engineer, hired September 18, 2023, Engineering

The following staff member from the Finance Department was recognized:

• Bill Tomlinson, Senior Accountant, promoted August 20, 2023, Finance

The following staff member from the Information Technology Department was recognized:

 Phebe Wang, Principal Control Systems Administrator, promoted September 3, 2023, Information Technology The following staff member from the Operations & Maintenance Department was introduced:

 Julio Lavenant Berumen, Wastewater Treatment Plant Operator-in-Training, hired September 11, 2023, Operations

The Board of Directors welcomed Ms. Rocha Garcia and Mr. Lavenant Berumen to the IEUA team. The Board of Directors congratulated Mr. Tomlinson and Ms. Wang on their promotions.

1. CONSENT ITEMS

- A. MINUTES
- B. REPORT ON GENERAL DISBURSEMENTS (Finance & Admin)
- C. ADOPT POSITION OF SUPPORT ON THE WATER EFFICIENCY, CONSERVATION AND SUSTAINABILITY ACT (H.R.5016/2654) (Community & Leg)
- D. <u>ADOPTION OF RESOLUTION NO. 2023-9-1, CITY OF RIVERSIDE TRAINING MEMORANDUM OF UNDERSTANDING FOR URBAN AREA SECURITY INITIATIVE GRANT FUNDING</u>
- E. MEMORANDUM OF UNDERSTANDING WITH ONTARIO MUNICIPAL UTILITIES COMPANY FOR PHILADELPHA LIFT STATION FORCE MAIN IMPROVEMENTS (Eng/Ops/WR)
- F. INLAND EMPIRE BRINE LINE CAPACITY RIGHT AGREEMENT WITH IN-N-OUT BURGER (Eng/Ops/WR)
- G. INSTRUMENTATION MAINTENANCE CONTRACT AWARD (Eng/Ops/WR)
- H. MASTER SERVICES CONTRACT AWARD FOR SAP SUPPORT SERVICES (Finance & Admin)
- I. ADOPTION OF RESOLUTION NO. 2023-9-3, ADOPTING THE 2023 HAZARD MITIGATION PLAN UPDATE (Finance & Admin)
- J. <u>ADOPTION OF RESOLUTION NO. 2023-9-4, AMENDING THE AGENCY'S SALARY SCHEDULE/MATRIX FOR ALL GROUPS</u>
- K. <u>ADOPTION OF RESOLUTION NO. 2023-9-5, ADOPTING THE 2023 UPDATE TO THE RECHARGE MASTER PLAN (Eng/Ops/WR)</u>
- L. ADOPTION OF RESOLUTION NO. 2023-9-2, REVISING THE NON-RECLAIMABLE WASTEWATER SYSTEM LOS ANGELES COUNTY SANITATION DISTRICT NORTH RATES (Finance & Admin)

MOVED BY DIRECTOR ELIE, SECONDED BY DIRECTOR CAMACHO, AGENDA ITEM NOS. 1A THROUGH 1L APPROVED AS RECOMMENDED BELOW. BY THE FOLLOWING VOTE:

Ayes: Camacho, Elie, Hall, Hofer, Tule

Noes: None

Absent: None

- Approved the minutes of the August 2 and August 16, 2023 Board Meetings.
- Approved the total disbursements for the month of July 2023, in the amount of \$29,751,754.55.
- Adopted a Position of Support on the Water Efficiency, Conservation and Sustainability Act (H.R.5016/2654).
- Adopted Resolution No. 2023-9-1, authorizing the execution of a Memorandum of Understanding with the City of Riverside and the submittal of required documents to the City of Riverside and the California Office of Emergency Services.
- Authorized the General Manager to execute the Memorandum of Understanding with Ontario Municipal Utilities Company for the Philadelphia Force Main Improvements, Project No. EN23002.
- Approved the sale of two (2) Brine Line Capacity Units to In-N-Out Burger for \$430,000; and authorized the General Manager to execute the Capacity Right Agreement, subject to non-substantive changes.
- Awarded a contract to Hach Company, Contract No. 4600003398, for a three-year term for the not-to-exceed amount of \$315,000 for maintenance and repair services; and authorized the General Manager to execute the contract, subject to non-substantive changes.
- Awarded Master Services Contracts for SAP Support Services to the following vendors: Aspire HR, Deloitte Consulting, EPI-USE America, Phoenix Business Consulting, Sierra Digital Inc, and V3iT Consulting, in the amount of \$400,000 per fiscal year beginning October 1, 2023 for three-years with two one-year extension options, for a total potential contract term of five years, for an aggregate not-toexceed amount of \$2,000,000; and authorized the General Manager to execute the contracts, subject to non-substantive changes.
- Adopted Resolution No. 2023-9-3, adopting the 2023 Hazard Mitigation Plan update including any revisions necessary to receive approval by the Federal Emergency Management Agency and be included in the San Bernardino County Office of Emergency Services Multi-Jurisdictional Hazard Mitigation Plan.
- Adopted Resolution No. 2023-9-4, Amending the Agency's Salary Schedule/Matrix for all groups.

- Approved the 2023 Recharge Master Plan Update with non-substantial changes; adopt Resolution No. 2023-9-5, adopting the 2023 Update to the Recharge Master Plan; and accepted a joint filing to the Court for the 2023 Recharge Master Plan Update with Chino Basin Watermaster.
- Adopted Resolution No. 2023-9-2, revising the Non-Reclaimable Wastewater System (Los Angeles County Sanitation District North) Rates for Fiscal Year 2023/24 retroactive to July 1, 2023, and rescind Resolution No. 2023-6-3 adopted in June 2023.

2. ACTION ITEMS

A. PROJECT MANAGEMENT, INSPECTION, AND ADMINISTRATIVE SERVICES MASTER CONTRACT AMENDMENT

Director of Engineering Jerry Burke provided the presentation.

MOVED BY DIRECTOR CAMACHO, SECONDED BY DIRECTOR ELIE, THE BOARD AMENDED THE EXISTING AGGREGATE MASTER CONSULTANT CONTRACTS FOR PROJECT MANAGEMENT. INSPECTION, AND ADMINISTRATIVE SERVICES WITH BUTIER ENGINEERING. CAROLLO ENGINEERS, GK ASSOCIATES, MICHAEL BAKER INTERNATIONAL, MWH CONTRACTORS, PROJECT PARTNERS, WALACE ASSOCIATES. & AND WOOD ENVIRONMENTAL FOR AN ADDITIONAL TOTAL AGGREGATE NOT-TO-EXCEED AMOUNT OF \$24,000,000 OVER A TWO-YEAR PERIOD. **INCREASING** THE CONTRACT FROM \$10,000,000 TO \$34,00,000 (240% INCREASE) THROUGH DECEMBER 2025; AND AUTHORIZED THE GENERAL MANAGER TO EXECUTE THE MASTER CONTRACT AMENDMENTS, SUBJECT TO NON-SUBSTANTIVE CHANGES, BY THE **FOLLOWING VOTE:**

Ayes: Camacho, Elie, Hall, Hofer, Tule

Noes: None

Absent: None

3. <u>INFORMATION ITEMS</u>

A. GRANTS SEMI-ANNUAL UPDATE (POWERPOINT)

Director of External & Government Affairs Alyson Piguee provided the presentation.

The following items were received and filed by the Board:

- B. <u>2023 REVIEW OF AGENCY'S PURCHASING CARD PROGRAM FOOD,</u>
 TRAINING AND TRAVEL PURCHASES (WRITTEN/POWERPOINT)
- C. 2023 PETTY CASH AUDIT AND FOLLOW-UP REVIEW (WRITTEN/POWERPOINT)
- D. PROGRESS UPDATE FOR ALL PROCURE TO PAY AUDIT RECOMMENDATIONS
 SEVENTH UPDATE
- E. <u>INTERNAL AUDIT QUARTERLY STATUS REPORT FOR SEPTEMBER 2023</u> (WRITTEN)
- F. FEDERAL LEGISLATIVE REPORT FROM CARPI AND CLAY (WRITTEN)
- G. STATE LEGISLATIVE REPORT & MATRIX FROM WEST COAST ADVISORS (WRITTEN)
- H. PUBLIC OUTREACH AND COMMUNICATION (WRITTEN)
- I. RP-5 EXPANSION PROJECT UPDATE SEPTEMBER 2023 (POWERPOINT)
- J. SAFETY UPDATE (POWERPOINT)
- K. <u>FISCAL YEAR 2022/23 FOURTH QUARTER BUDGET VARIANCE</u>, <u>PERFORMANCE UPDATES</u>, <u>AND BUDGET TRANSFERS (POWERPOINT)</u>
- L. TREASURER'S REPORT OF FINANCIAL AFFAIRS FOR THE MONTH ENDED JULY 2023 (WRITTEN/POWERPOINT)

4. AGENCY REPRESENTATIVES' REPORTS

A. SANTA ANA WATERSHED PROJECT AUTHORITY (SAWPA) REPORT

Director Hall reported that at the September 5 SAWPA Commission Meeting, the Commission approved an adjustment to the medical insurance cap from \$1,944.00 to \$2,057.56, which is equal to the ACWA/JPIA 2024 Kaiser Family Plan rate; authorized the General Manager to execute a General Services Agreement and Task Order with CWE in the amount not to exceed \$93,711.00 for the Consulting Services of Surface Water Quality Monitoring and received an report on the Headwaters Arundo Removal.

B. <u>METROPOLITAN WATER DISTRICT OF SOUTHERN CALIFORNIA (MWD)</u> <u>REPORT</u>

Director Camacho reported that at the September 12 MWD Board meeting, the Board approved a total of 11 action items, including two items directly benefitting IEUA: 1) awarded a contract for \$15.6 million to construct an intertie pipeline between the Inland Feeder and Rialto Pipeline. This project is part of water supply reliability improvements in the Rialto Pipeline service area, connecting IEUA to Diamond Valley Lake by early 2025 and authorizing up to \$80 million for additional costs towards the design, construction, and operation of Water Bank facilities at the Antelope Valley-East Kern Water Agency, which will store SWP supplies immediately upstream of IEUA. 2) MWD continues its ongoing efforts to update planning assumptions to reflect anticipated climate change impacts. Until now, the Board has been considering four

plausible Scenarios for supplies and demands in Metropolitan's future. The Board voted to focus on the two scenarios representing unstable imported water supplies due to climate change. The findings of this analysis will help to inform MWD future mix of water resources and storage programs.

C. REGIONAL SEWERAGE PROGRAM POLICY COMMITTEE REPORT

President Tule reported that at the September 7 Committee meeting, the Committee heard a report on the status of the regional contract.

D. CHINO BASIN WATERMASTER REPORT

President Tule reported that at the August 24 Chino Basin Watermaster Board meeting, the Board approved an Amended and Restated Lease Agreement.

E. CHINO BASIN DESALTER AUTHORITY REPORT

Vice President Elie reported that although he was unable to attend the meeting, the matters on the agenda were routine in nature.

F. INLAND EMPIRE REGIONAL COMPOSTING AUTHORITY REPORT

There was nothing to report.

5. **GENERAL MANAGER'S REPORT**

Deputy General Manager Christiana Daisy reported that on September 6, IEUA staff participated in a Confined Space Rescue Rodeo in partnership with several local agencies. The team included staff from various trades within the Agency, including maintenance, electrical and instrumentation, and collections. Teams used various methods to transport victims to safety, including dragging, winching, carrying, and hoisting through tunnels and up and down a building. The event helped agencies learn about each other and improve their skills while raising awareness of the dangers of confined spaces and safety procedures.

On September 14, IEUA hosted its second Career Opportunities Open House. Approximately 100 community members attended the event and connected with staff from various departments about opportunities at IEUA.

6. BOARD OF DIRECTORS' REQUESTED FUTURE AGENDA ITEMS

There were no requested future items.

7. DIRECTORS' COMMENTS AND CONFERENCE REPORTS

Director Hall stated that she attended the ASBCSD General Membership Meeting & Dinner on August 21; the Urban Water Institute's 30th Annual Water Conference from August 23 through August 25; the IE Works Strategic Planning Retreat on September 11; the WEF Eastern Sierra Tour from September 12 through September 15; and the EUCI Leadership Conference for Women in Water/Wastewater on September 19.

Director Camacho reported that he attended the Urban Water Institute's 30th Annual Water Conference from August 23 through August 25; the 8th Annual California Water Data Summit from September 7 through September 8; and the San Gabriel Valley Public Affairs Network Luncheon Leadership Series featuring Adel Hagekhalil on September 14.

Vice President Elie reported that he attended the Swearing in for Chino's New Police Chief Kevin Menses on August 17; the Urban Water Institute's 30th Annual Water Conference from August 23 through August 25; and joined Congresswoman Torres for a tour of IERCF on September 7.

President Tule reported that he attended the IEUA Career Opportunities Open House on September 14.

8. CLOSED SESSION

The Board recessed to Closed Session at 10:58 a.m.

A. <u>PURSUANT TO GOVERNMENT CODE SECTION 54957(a) - THREAT TO PUBLIC SERVICES OR FACILITIES</u>

Consultation with Manager of Information Technology

B. PURSUANT TO GOVERNMENT CODE SECTION 54956.9(d)(2)(e)1 CONFERENCE WITH LEGAL COUNSEL - ANTICIPATED LITIGATION One Case

The meeting resumed at 12:04 p.m. General Counsel Cihigoyenetche stated that the Board discussed Items 8A and 8B with no reportable action.

ADJOURNMENT

President Tule adjourned the meeting at 12:05 p.m.

Jasmin A. Hall, Secretary/Treasurer

APPROVED: OCTOBER 18, 2023

CONSENT CALENDAR ITEM

1B



Date: October 18, 2023

SSD

To: The Honorable Board of Directors

From: Shivaji Deshmukh, General Manager

Staff Contact: Kristine Day, Assistant General Manager

Subject: Report on General Disbursements

Executive Summary:

Total disbursements for the month of August 2023 were \$23,762,590.39. Disbursement activity included check payments of \$1,092,923.40 to vendors and \$81,987.83 for worker's compensation related costs. Electronic payments included the Automated Clearing House (ACH) of \$19,108,636.91 and wire transfers (excluding payroll) of \$1,523,303.92. The total payroll was \$1,946,883.71 for employees and \$8,854.62 for the Board of Directors.

Staff's Recommendation:

Approve the total disbursements for the month of August 2023 in the amount of \$23,762,590.39.

Budget Impact Budgeted (Y/N): N Amendment (Y/N): N Amount for Requested Approval: Account/Project Name:

Fiscal Impact (explain if not budgeted):

Prior Board Action:

On September 20, 2023 the Board of Directors approved the July 2023 Report on General Disbursements totaling \$29,751,754.55.

Environmental Determination:

Not Applicable

Business Goal:

The report on general disbursements is consistent with the Agency's Business Goal of Fiscal Responsibility in providing financial reporting that accounts for general disbursements associated with operating requirements.

Attachments:

Attachment 1 - Background

Attachment 2 - Details of General Disbursements

Attachment 3 - PowerPoint

Board-Rec No.: 23218



Background

Subject: Report on General Disbursements

Table 1 summarizes the disbursements detailed in each of the six attachments affixed to this letter. Table 2 lists the disbursements in excess of an aggregated \$500,000 per vendor and is presented in largest to smallest dollar value.

Table 1: Disbursement Details

Attachment	Payment Type	Amount				
2A	Vendor Checks	\$ 1,092,923.40				
2B	Workers' Comp Checks	\$ 81,987.83				
2C	Vendor ACHs	\$ 19,108,636.91				
2D	Vendor Wires (excludes Payroll)	\$ 1,523,303.92				
2E	Payroll-Net Pay-Directors	\$ 8,854.62				
2F	Payroll-Net Pay-Employees	\$ 1,946,883.71				
	Total Disbursements					

Table 2: Disbursements in Excess of \$500,000 per Vendor

Vendor	Amount	Description	
WM LYLES COMPANY	\$ 5,843,875.16	Professional Svc's for EN19001- RP-5 Expansion to 30 mgd; EN19006- RP-5 Biosolids Facility.	
COUNTY SANITATION DISTRICTS OF LA COUNTY	\$ 2,533,555.67	4th Qtr 22/23 Wastewater Treatment Surcharge	
PARSONS WATER & INFRASTRUCTURE	\$ 1,057,320.65	Professional Svc's for EN19001- RP-5 Expansion to 30 mgd; EN19006- RP-5 Biosolids Facility.	
GARNEY PACIFIC INC	\$ 994,857.37	Professional Svc's for EN17006 CCWRF Asset Management and Improvements.	
SO CALIF EDISON	\$ 819,446.06	06/14/23 – 08/26/23 Electricity	
INTERNAL REVENUE SERVICE	\$ 818,369.10	P/R 16, 17; Dir 08 Taxes	

Vendor Amount		Description	
CAROLLO ENGINEERS	\$ 595,475.89	Professional Svc's for EN11039-RP-1 Disinfection Pump Improvements; EN17110-RP-4 Process Improvements; EN19051-RW Hydraulic Monitoring; EN20057-RP-4 Process Improvements Phase II; EN22044-RP-1 Thickening Building & Acid Phase Digester; PL21002-NRW Rate Study; RW15003.06-Wineville/Jurupa Force Main Improvements.	
INNOVATIVE CONSTRUCTION SOLUTIONS	\$ 548,918.25	Professional Svc's for EN11039-RP-1 Disinfection Pump Improvements.	

Attachment 2A

Vendor Checks

Inland Empire Util.Agency Chino, CA Company code 1000

Check Register CBB Disbursement Account August'23

User:

09/12/2023 / 10:17:29 CCAMPBEL

1 Page:

ONTARIO CA 917610000

Bank Bank Key Acct number 122234149

CHECK

231167641

CITIZENS BUSINESS BANK

Check number from to	Payment	Pmnt date	Crcy	Amount paid (FC)	Recipient/void reason code	Enca./voi
236571	2200131750	08/01/2023	USD	3,897.20	BURRIEC WASIE INDUSTRIES INC LOS ANGELES CA	08/07/202
236572		08/01/2023		992.65	CINTAS CORPORATION- LOC#150 PHOENIX AZ	08/08/202
236573		08/01/2023		85,500.00	CIPO CLOUD SOFTWARE INC CORONA CA	08/23/202
236574		08/01/2023		892.00	CONCENTRA MEDICAL CENTERS RANCHO CUCAMONGA CA	08/07/202
236575		08/01/2023			FRONTIER COMMUNICATIONS CORP CINCINNATI OH	08/10/202
236576		08/01/2023			G3 ENGINEERING INC GRANITE BAY CA	08/11/202
236577		08/01/2023		,	ROBERTS WATER TECHNOLOGIES INCBALITIMORE MD	08/08/202
236578		08/01/2023			SAN BERNARDINO COUNTY SAN BERNARDINO CA	08/07/202
236579		08/01/2023		- ,	WM CORPORATE SERVICES INC LOS ANGELES CA	08/10/202
236580		08/01/2023			WOODRUFF & SMART, APC COSTA MESA CA	08/07/202
236581		08/03/2023			AIR COMPRESSOR SERVICES GREENVILLE CT	08/16/202
	,	08/03/2023			AMERICAN HERITAGE LIFE INSURANDALLAS TX	08/16/202
236582		08/03/2023			CALM. COM INC PALO ALTO CA	08/25/202
236583 236584		08/03/2023			CITY OF CHINO CHINO CA	08/14/202
		08/03/2023			COLE PARMER INSTRUMENT CO CHICAGO IL	08/14/202
236585		08/03/2023			CUCAMONGA VALLEY WATER DISTRICLOS ANGELES CA	08/14/202
236586		08/03/2023			G/M BUSINESS INTERIORS RIVERSIDE CA	08/11/202
236587		08/03/2023		44,054.07	voided by PMUN - Wrong Company Code	08/03/202
236588		08/03/2023		1 222 70	PROFORMA PRINTING SYSTEMS LOS ANGELES CA	08/14/202
236589		08/03/2023			QUICK AUTO TAGS RIVERSIDE CA	08/11/202
236590				'	SOUTH COAST AOMD DIAMOND BAR CA	08/21/202
236591		08/03/2023			U S BANK NA MINNEAPOLIS MN	08/16/202
236592		08/03/2023	1		CINIAS CORPORATION- LOC#150 PHOENIX AZ	08/15/202
236593		08/08/2023	1			08/18/202
236594		08/08/2023	!		CINIAS FIRST AID & SAFETY LOCCINCINNATI OH CONCENIRA MEDICAL CENTERS RANCHO CUCAMONGA CA	08/14/202
236595	,	08/08/2023	1			08/16/202
236596		08/08/2023	1		FRONTIER COMMUNICATIONS CORP CINCINNATI OH	08/17/202
236597		08/08/2023			POWERHOUSE COMBUSTION SANIA ANA CA	08/21/202
236598		08/08/2023	!	·	SOUTH COAST AOND DIAMOND BAR CA	08/15/202
236599		08/08/2023			THE SHREDDERS POMONA CA	
236600		08/08/2023	!		WM CORPORATE SERVICES INC LOS ANGELES CA	08/21/202
236601	l l	08/10/2023	1	!	ASBCSD RANCHO CUCAMONGA CA	08/21/202
236602		08/10/2023	1		CINTAS FIRST AID & SAFETY LOCCINCINNATI OH	08/17/202
236603		08/10/2023	1		CITY OF CHINO CHINO CA	08/16/202
236604	!	08/10/2023	:		CONCENTRA MEDICAL CENTERS RANCHO CUCAMONGA CA	08/16/202
236605	!	08/10/2023			FKC COMPANY LTD PORT ANGELES WA	08/21/202
236606	2200131921	L 08/10/2023	USD	1	FRONTIER COMMUNICATIONS CORP CINCINNATI OH	08/18/202
236607	2200131914	1 08/10/2023	USD		PROJECT PARINERS INC LAGUNA HILLS CA	08/17/202
236608		3 08/10/2023			SUNBELT RENIALS INC ATLANIA GA	08/17/202
236609	2200131912	2 08/10/2023	USD		WM CORPORATE SERVICES INC LOS ANGELES CA	08/21/202
236610		08/10/2023		!	WORLDWIDE EXPRESS PASADENA CA	08/15/202
236611	2200131986	08/15/2023	USD	40.00	ASBCSD RANCHO CUCAMONGA CA	08/30/202
236612		08/15/2023		263.21	CUCAMONGA VALLEY WATER DISTRICLOS ANGELES CA	08/22/202
236613		08/15/2023		3,461.74	DEPARTMENT OF TOXIC SUBSTANCESSACRAMENTO CA	08/24/202
236614		08/15/2023		2.721.44	FIDELITY SECURITY LIFE INSURANCINCINNATI OH	08/23/202

Inland Empire Util.Agency Chino, CA Company code 1000

> 122234149 CHECK

231167641

Bank Bank Key

Acct number

Check Register CBB Disbursement Account August'23

09/12/2023 / 10:17:29 CCAMPBEL

2 Page:

ONTARIO CA 917610000

CBB CITIZENS BUSINESS BANK

iheak						
Check number from to	Payment	Pmnt date	Crcy	Amount paid (FC)	Recipient/void reason code	Enca./v
236615	2200131991	08/15/2023	USD		FONTANA WATER COMPANY EL MONTE CA	08/21/2
236616	2200131992	08/15/2023	USD	4,146.59	FRONTIER COMMUNICATIONS CORP CINCINNATI OH	08/24/2
23661.7	2200131988	08/15/2023	USD		LITTLE SISTER'S TRUCK WASH, INFONTANA CA	08/22/2
236618		08/15/2023		7,785.75	P2S ENGINEERING LONG BEACH CA	08/22/2
236619	2200131993	08/15/2023	USD	206.77	PERS LONG TERM CARE PROGRAM PASADENA CA	08/21/2
236620	2200131989	08/15/2023	USD	537.11	VITAL RECORDS HOLDINGS LLC CITY OF INDUSTRY CA	08/23/2
236621	2200131994	08/15/2023	USD	25.00	WILCAC LIFE INSURANCE COMPANY CHARLOTTE NC	08/25/2
236622	2200132028	08/17/2023	USD	6,415.50	ANTHESIS SERVICES ONTARIO CA	08/23/2
236623	2200132030	08/17/2023	USD	6,528.17	BURRIEC WASIE INDUSTRIES INC LOS ANCELES CA	08/22/2
236624	2200132027	08/17/2023	USD	498.14	CINTAS CORPORATION- LOC#150 PHOENIX AZ	08/24/2
236625	2200132031	08/17/2023	USD	3,452.95	FRONTIER COMMUNICATIONS CORP CINCINNATI OH	08/24/2
236626		08/17/2023	1 1	8,919.55	ONIARIO MUNICIPAL UTILITIES COONTARIO CA	08/21/2
236627		08/17/2023		206.77	PERS LONG TERM CARE PROGRAM PASADENA CA	08/22/2
236628		08/17/2023	1 1	9,036.18	SOUTH COAST AQMD DIAMOND BAR CA	08/30/2
236629	!	08/17/2023			U S BANK NA MINNEAPOLIS MN	08/24/2
236630		08/22/2023	1		CINIAS CORPORATION- LOC#150 PHOENIX AZ	08/30/2
236631	!	08/22/2023	:		CINTAS FIRST ALD & SAFETY LOCCINCINNATI OH	09/01/2
236632	1	08/22/2023	1		FRANCHISE TAX BOARD SACRAMENTO CA	09/08/2
236633		08/22/2023			SOUTHERN CONTRACTING COMPANY SAN MARCOS CA	08/30/2
236634		08/24/2023	1		CINIAS FIRST AID & SAFETY LOCCINCINNATI OH	09/05/2
236635	!	08/24/2023			CONCENTRA MEDICAL CENTERS RANCHO CUCAMONGA CA	08/30/2
		08/24/2023	1		FRONTIER COMMUNICATIONS CORP CINCINNATI OH	08/31/2
236636		08/24/2023			RINCON CONSULTANTS INC VENTURA CA	08/29/2
236637		08/29/2023			CHINO HILLS FORD CHINO CA	09/06/2
236638		1			CINIAS CORPORATION- LOC#150 PHOENIX AZ	09/06/2
236639		08/29/2023	!		CINIAS CORPORATION DOCUMENT AZ	09/07/2
236640		08/29/2023			FRANCHISE TAX BOARD SACRAMENIO CA	103/01/2
236641		08/29/2023	!		ONTARIO MUNICIPAL UTILITIES COONIARIO CA	09/01/2
236642		08/29/2023			17	09/06/2
236643		08/29/2023	1		REM LOCK & KEY ONTARIO CA	09/07/2
236644		08/29/2023			SUNSHINE FILTERS OF PINELLAS ILARGO FL	09/07/2
236645		08/29/2023			THREE VALLEYS MWD CLAREMONT CA	
236646		08/29/2023			WM CORPORATE SERVICES INC LOS ANGELES CA	09/05/2
236647		08/29/2023			WOODRUFF & SMART, APC COSTA MESA CA	09/05/2
236648		3 08/31/2023			AMERICAN HERITAGE LIFE INSURANDALLAS TX	00/07/0
236649		7 08/31/2023			CHINO VALLEY UNIFIED SCHOOL DICHINO CA	09/07/2
236650		08/31/2023			CITY OF CHINO CHINO CA	09/07/2
236651		3 08/31/2023		1	FLSMIDTH USA INC TUCSON AZ	
236652		L 08/31/2023	!		FONIANA WATER COMPANY EL MONTE CA	09/07/2
236653		2 08/31/2023		1,387.27	FRONTIER COMMUNICATIONS CORP CINCINNATI OH	09/08/2
236654		1 08/31/2023			Gran Covina LLC West Covina	
236655	2200132390	08/31/2023	USD	66.18	ONTARIO MUNICIPAL UTILITIES COONTARIO CA	09/05/2
236656	2200132385	08/31/2023	USD	395.00	RANCHO CUCAMONGA RANCHO CUCAMONGA CA	09/07/2
236657	2200132386	08/31/2023	USD	90.00	THREE VALLEYS MWD CLAREMONT CA	09/07/2
236658	2200132384	1 08/31/2023	LIED	369 38	WM CORPORATE SERVICES INC LOS ANGELES CA	09/06/2

Total of all entries

Check Register
CEB Disbursement Account August'23

09/12/2023 / 10:17:29

CCAMPBEL

Page:

3

Check number from to	Payment	Pmnt date	Crcy	Amount paid (FC)	Recipient/void reason code	Enca./void
* Payment method Check	1	1	USD	1,092,923.40		

Total of all entries

Check Register
CBB Disbursement Account August'23

09/12/2023 / 10:17:29 User:

CCAMPBEL

Page:

4

Check number from to	Payment	Pmnt date	Crcy	Amount paid (FC)	Recipient/void reason code	Enca./void
**		1	USD	1,092,923.40		

Attachment 2B

Workers' Comp Checks

Inland Empire Util.Agency Chino, CA Company code 1000

Check Register CBB Workers Compensation Account-Aug'23

User:

09/12/2023 / 10:16:39 CCAMPBEL

Page:

ONTARIO CA 917610000

Bank Bank Key Acct number

122234149

CITIZENS BUSINESS BANK

WCCM2 231159290

Checks created manually						
Check number from to	Payment	Pmnt date	Crcy	Amount paid (FC)	Recipient/void reason code	Enca./void
100529	2200132053	08/03/2023	USD	55,250.00	YORK RISK SERVICES GROUP INC MEMPHIS IN	08/14/2023
100530	2200132054	08/03/2023	USD	5,000.00	YORK RISK SERVICES GROUP INC MEMPHIS TN	08/11/2023
100531	2200132055	08/03/2023	USD	9,750.00	YORK RISK SERVICES GROUP INC MEMPHIS IN	
100532	2200132056	08/03/2023	USD		YORK RISK SERVICES GROUP INC MEMPHIS IN	
100533	2200132057	08/03/2023	USD		YORK RISK SERVICES GROUP INC MEMPHIS TN	08/24/2023
100534	2200132058	08/03/2023	USD	286.60	YORK RISK SERVICES GROUP INC MEMPHIS IN	08/07/2023
100535	2200132059	08/03/2023	USD	37.90	YORK RISK SERVICES GROUP INC MEMPHIS IN	08/07/2023
100536	2200132060	08/10/2023	USD	936.00	YORK RISK SERVICES GROUP INC MEMPHIS IN	08/17/2023
100537	2200132061	08/10/2023	USD	506.00	YORK RISK SERVICES GROUP INC MEMPHIS IN	08/17/2023
100538	2200132062	08/10/2023	USD		YORK RISK SERVICES GROUP INC MEMPHIS IN	08/15/2023
100539	2200132063	08/10/2023	USD		YORK RISK SERVICES GROUP INC MEMPHIS IN	08/15/2023
100540	2200132064	08/10/2023	USD	1,167.00	YORK RISK SERVICES GROUP INC MEMPHIS TN	08/15/2023
100541	2200132065	08/10/2023	USD	975.00	YORK RISK SERVICES GROUP INC MEMPHIS IN	08/15/2023
100542	2200132066	08/10/2023	USD		YORK RISK SERVICES GROUP INC MEMPHIS IN	08/14/2023
100543	2200132164	08/17/2023	USD		YORK RISK SERVICES GROUP INC MEMPHIS IN	08/22/2023
100544	2200132165	08/17/2023	USD		YORK RISK SERVICES GROUP INC MEMPHIS IN	08/22/2023
100545	2200132166	08/17/2023	USD	345.00	YORK RISK SERVICES GROUP INC MEMPHIS IN	
100546	2200132167	08/17/2023	USD		YORK RISK SERVICES GROUP INC MEMPHIS IN	08/24/2023
100547	2200132168	08/17/2023	USD		YORK RISK SERVICES GROUP INC MEMPHIS IN	08/21/2023
100548	2200132169	08/17/2023	USD		YORK RISK SERVICES GROUP INC MEMPHIS IN	08/22/2023
100549	2200132170	08/17/2023	USD		YORK RISK SERVICES GROUP INC MEMPHIS IN	08/21/2023
100550	2200132171	. 08/17/2023	USD		YORK RISK SERVICES GROUP INC MEMPHIS IN	08/21/2023
100551	2200132172	08/17/2023	USD		YORK RISK SERVICES GROUP INC MEMPHIS 'IN	08/28/2023
100552	2200132175	08/17/2023	USD		YORK RISK SERVICES GROUP INC MEMPHIS IN	08/24/2023
100553	2200132480	08/24/2023	USD		YORK RISK SERVICES GROUP INC MEMPHIS IN	08/29/2023
100554	2200132481	08/24/2023	USD	1	YORK RISK SERVICES GROUP INC MEMPHIS IN	08/28/2023
100555		08/24/2023			YORK RISK SERVICES GROUP INC MEMPHIS IN	
100556	2200132558	3 08/31/2023	USD		YORK RISK SERVICES GROUP INC MEMPHIS IN	
100557		08/31/2023			YORK RISK SERVICES GROUP INC MEMPHIS IN	[
100558		08/31/2023			YORK RISK SERVICES GROUP INC MEMPHIS IN	
100559	2200132563	08/31/2023	USD	180.00	YORK RISK SERVICES GROUP INC MEMPHIS IN	
* Payment method Checks crea	ted manually	7	USD	81,987.83		

Total of all entries

Check Register CBB Workers Compensation Account-Aug'23

09/12/2023 / 10:16:39 User:

CCAMPBEL

2

Page

ac	9	٠		

Check number from to	Payment	Pmnt date	Crcy	Amount paid (FC)	Recipient/void reason code	Enca./void
**			USD	81,987.83		

Attachment 2C

Vendor ACHs

1				
Report For 08	: ZFIR TREASURER /01/2023 ~ 08/31/2023	Inland Empire Utilit: 3 Treasurer Report	ies Agency	Page 1 Date 09/12/2023
Check	Payee / Description			Amount
ACH	BROWN AND CALDWELL PL19005 Prof Srvs 5,	/26-6/29/23 BROWN AND CALDWELL	12487900	439,155.97 439,155.97
ACH	HARRINGTON INDUSTRIA 4" FLANGE 1 PC S CP 1" VALVE PRES RELIE	VC SCH80 F CPVC PTFE	012M5837 012M5813	380.44 705.36 1,085.80
ACH	ROYAL INDUSTRIAL SO Warehouse parts Warehouse parts	HARRINGTON INDUSTRIAL LUTIONS ROYAL INDUSTRIAL SOLU	6441-1096208 6441-1095548	
ACH	AIRGAS USA LLC RP1-41.4 Gal Propand 63.9 GA PROPANE IN		9140557506 9140332294 \$	194.04 299.51 493.55
ACH	MISCO WATER Solution Ph 4 Buffer	r, Motor/Grease Cup A MISCO WATER	CF19823 \$	1,795.01 1,795.01
ACH	DELL MARKETING L P PowerEdge Server No	de DELL MARKETING L P	10684915277 \$	14,842.92
ACH	INDUSTRIAL SUPPLY C Supplies	O INDUSTRIAL SUPPLY CO	8458	62.26 62.26
ACH	LIEBERT CASSIDY WHI 6/30/23 Attorney Sv		245130 MORE \$	3,022.67
ACH	MCCROMETER INC MRP 8" MC TOP PLATE	SS316 MARATHON FLOWC	595264 \$	1,572.12 1,572.12
ACH	ROBERT HALF MANAGEM Olivares-Hernand, Jo	ENT RESOURC shua WE 07/21/2023 ROBERT HALF MANAGEME		3,350.00
ACH	SHI INTERNATIONAL C Office 365 E3, Proj		B17136805A	1,089.80

Report For 08	: ZFIR TREASURER /01/2023 ~ 08/31/202	Inland Empire Ut 3 Treasurer Repo	ilities Agency rt	Page 2 Date 09/12/2023
Check	Payee / Description			Amount
ACH	NATIONAL CONSTRUCTI Rental Services 07/		7091934 CTION RENTALS \$	290.88 290.88
ACH	ALLIANT INSURANCE S 7/1/23-7/1/24 Exces			40,533.70 40,533.70
ACH	GK & ASSOCIATES 4600002849-6/23 Pro	f Svcs GK & ASSOCIATES	23-042	30,016.00 30,016.00
ACH	MEYERS NAVE 6/23 PFAS Issues	MEYERS NAVE	207362A \$	2,145.00 2,145.00
ACH	JB'S POOLS & PONDS JULY POND MAINTENAN		2366760700 IDS INC \$	1,194.85 1,194.85
ACH	UPS PROTECTION INC APC Symmetra LX Bat	tery Module, Batt UPS PROTECTION I	_	1,703.19 1,703.19
ACH	EUROFINS EATON ANAL Annual GWR 8th-2/2		3800027575 NALYTICAL LLC \$	1,415.00 1,415.00
ACH	ELECTRO-CHEMICAL DE Senor, PVC flange	VICES INC	107337	603.17 603.17
ACH	ENVIRONMENTAL SCIEND202000275.13-6/1-6		186507 CIENCE ASSOCIAT\$	599.98 599.98
ACH	CALIFORNIA WATER TE NRW-41,620 Ferric C Prado-42,100 Ferric	Chloride	43860 44430	8,349.73 7,869.08
			R TECHNOLOGIES \$	16,218.81
ACH	THERMO ELECTRON NOF Unity Lab Svcs Esse		9021351815 NORTH AMERICA \$	23,451.70
ACH	EVOQUA WATER TECHNO Rental for DI Tank	DLOGIES LLC	905959199	169.62

Report: ZFIR TREASURER Inland Empire Utilities Agency Page 3 For 08/01/2023 ~ 08/31/2023 Treasurer Report Date 09/12/202						
Check	Payee / Description			Amount		
	EVO	QUA WATER TECHNOLO	OGIES LLC \$	169.62		
ACH	PRIORITY BUILDING SERVI Detail cleaning of the	SERVICES LLC the Guard Shack of RP 88813		150.00		
	PRI	PRIORITY BUILDING SERVICES LLC\$		150.00		
ACH	AMERICAN OFFICE PROFESS SERVICE HP 14817/14789	IONALS	3664	424.51		
	AME	RICAN OFFICE PROF	ESSIONALS \$	424.51		
ACH	LIBERTY LANDSCAPING INC Mfg Valve replacement July Monthly Maintenanc		118409 118055	304.77 19,088.00		
	LIB	ERTY LANDSCAPING	INC \$	19,392.77		
ACH	ADAM'S FALCONRY SERVICE 7/23 Bird Control Svcs	LLC	17976	1,560.00		
	ADA	M'S FALCONRY SERV	ICE LLC \$	1,560.00		
ACH	ASPIRE HR INC Testing Readiness (Week	4)	16766	14,848.00		
	ASF	PIRE HR INC	\$	14,848.00		
ACH	PIONEER AMERICAS LLC CCWRF-4,952 Sodium Hypoch RP1-4,922 Sodium Hypoch Sodium Hypochlorite 12. RP4-4,892 Sodium Hypoch RP5-4,960 Sodium Hypoch RP5-2,430 Sodium Hypoch RP1-4,932 Sodium Hypoch RP1-4,932 Sodium Hypoch RP1-4,936 Sodium Hypoch RP4-4,936 Sodium Hypoch RP1-4,646 Sodium Hypoch	alorite 5 alorite alorite alorite alorite alorite	900303889 900305056 900303075 900305057 900303890 900303586 900304160 900303359 900304159 900304379	9,700.74 9,641.97 8,256.40 9,583.20 9,716.41 5,296.26 9,661.56 9,602.79 9,669.39 9,565.90		
	PIC	NEER AMERICAS LLC	\$	90,694.62		
ACH	SO CALIF EDISON MWDTrnt15T-6/14-7/16 12	2100 Banyan St	8004147332 7/	44.91		
	SO	CALIF EDISON	\$	44.91		
ACH	CAMACHO, MICHAEL MlgReim-4/4 Meetings Ca MlgReim-5/2 Meetings Ca MlgReim-3/1 Meetings Ca	amacho, M	MLG 4/4 MLG 5/2 MLG 3/1	358.94 418.94 424.31		
	CAN	MACHO, MICHAEL	\$	1,202.19		
ACH	TULE, MARCO MlgReim-5/3 Meetings Tu	ıle,M	MLG 5/3	131.98		
	TUI	LE, MARCO	\$	131.98		

Report: ZFIR TREASURER Inland Empire Utilities Agency For 08/01/2023 ~ 08/31/2023 Treasurer Report					4 09/12/2023
Check	Payee / Description				Amount
ACH	CALTROL INC Assy, and Mount Kit	CALTROL INC	CD99183427 \$		13,589.40 13,589.40
ACH	HARRINGTON INDUSTRI Warehouse parts Supplies, Gaskets,		012M5874 012M5793 L PLASTICS\$		1,253.28 438.12 1,691.40
ACH	ROYAL INDUSTRIAL SO Cooling Fan Pkg Warehouse Parts Warehouse parts TEMPERATURE SWITCH, Htsink Fan	LUTIONS	6441-1096207 6441-1096325 6441-1095409 6441-1095604 6441-1071529		1,658.33 2,506.11 5,420.97 6,669.96 914.45
ACH	SANTA ANA WATERSHED June 2023 Service June 2023 Truck Dis		10323 10316 \$		78,762.01 28,805.27 107,567.28
ACH	UNIVAR SOLUTIONS US Prado 12,070 SOD BI		51358849 INC \$		8,212.93 8,212.93
ACH	WAXIE SANITARY SUPP Pacific Blue Gloves Soap, Tissue and va	LY	81872332		234.90 1,649.43
	WAXIE SANITARY SUPPLY \$		Y \$		1,884.33
ACH	WEST VALLEY MOSQUI 6/23 Svcs - Recharg	TO AND e Basins	2857		26,028.24
		WEST VALLEY MOSQUIT	O AND \$		26,028.24
ACH	AIRGAS USA LLC RP1-81 Gal Propane RP1-40 GAL PROPANE		9140557507 9140358025		379.66 187.49
		AIRGAS USA LLC	\$		567.15
ACH	3Z11R225 11R225 CAS	nance FILTER ATE RECYCLING FEE ING/2R74110 CASING RE ED TRUCK TIRE TRACTIO	00-0453427-00))))	187.61 192.66 98.40- 3.50- 50.00- 80.00- 30.00-
		PETE'S ROAD SERVICE	\$		118.37

Report For 08	: ZFIR TREASURER /01/2023 ~ 08/31/2023	Inland Empire Utilit 3 Treasurer Report	ies Agency	Page Date	5 09/12/2023
Check	Payee / Description				Amoun
ACH	GRAINGER INC WORK GLOVES,STYLE KI PAINT TRAY LINER,1 (NIT,9.7" L QT,2",15 1/2" L,PK10 GRAINGER INC	9781988077 9781988085 \$		433.78 1,336.46 1,770.24
ACH	THATCHER COMPANY OF RP 1 45,000 Aluminu RP 1 - 45,020 Alumi	CALIFORNIA um Sulfate	2023250111236 2023250111233		6,588.45 6,605.00
		THATCHER COMPANY OF	CALIFORNIA\$		13,193.45
ACH	ROSEMOUNT INC Temperature Transmit	ters	72152268		3,074.48
		ROSEMOUNT INC	\$		3,074.48
ACH	WESTERN WATER WORKS RP1 - various Flenge		1136352-00		1,079.67
		WESTERN WATER WORKS	SUPPLY CO \$		1,079.67
ACH	PFM FINANCIAL ADVISO 6/2023 Financial Adv		126258		19,747.07
		PFM FINANCIAL ADVISO	ORS LLC \$		19,747.07
ACH	ROBERT HALF MANAGEM Samore, John WE 07/2		62374692		797.50
		ROBERT HALF MANAGEM	ENT RESOURC\$		797.50
ACH	PEST OPTIONS INC ALL-Agency-Wide Wee	d Control Srvs 7/23	429263		4,500.36
		PEST OPTIONS INC	\$		4,500.36
ACH	CALIFORNIA WATER TE RP1 44,080.0 Ferric	CHNOLOGIES Chloride Solution	44462		8,156.48
		CALIFORNIA WATER TE	CHNOLOGIES \$		8,156.48
ACH	D & H WATER SYSTEMS SEAL BELLOW	INC	I2023-1016		387.31
		D & H WATER SYSTEMS	INC \$		387.31
ACH	PRO-CRAFT CONSTRUCT Lab Toilet Valve Le		22097-024		529.02
		PRO-CRAFT CONSTRUCT	ION INC \$		529.02
ACH	SMARTCOVER SYSTEMS Antenna Repair E-Box		26646 26508		1,091.00 1,706.74
	*	SMARTCOVER SYSTEMS	\$		2,797.74

Report For 08	: ZFIR TREASURER /01/2023 ~ 08/31/2023	Inland Empire Utilit: 3 Treasurer Report	ies Agency		6 09/12/202
Check	Payee / Description				Amoun
	EN22057,58,59-Retent	tion Release	RETRLS-EN2205		14,318.21
		SANCON TECHNOLOGIES	INC \$		14,318.21
ACH	ACCUSOURCE HR INC Backround check		#111733		530.42
		ACCUSOURCE HR INC	\$		530.42
ACH	FLYERS ENERGY LLC 55 Gal Mobil Delvac	1300 Sup	23-872821		1,024.09
		FLYERS ENERGY LLC	\$		1,024.09
ACH	ECONOMIC ALTERNATIV MonthlyWater Treatm		102154		883.33
		ECONOMIC ALTERNATIVE	S INC \$		883.33
ACH	DIVERSIFIED THERMAL RP1-6/27 AC Maint S HVAC Service Call-M 7/10 Emergency Serv 7/23 Emergency Call	vcs	S39002 S39228 S39267 S39418		511.63 602.02 627.50 1,278.50
		DIVERSIFIED THERMAL	SERVICES I\$		3,019.65
ACH	BLUEYEQ LLC RP1,RP4-Remote Vibr	ation Monitoring Svcs	I-230720-02		55,923.34
		BLUEYEQ LLC	\$		55,923.34
ACH	THE MINISTRY OF FOR 4/23 Denmark Fact f	EIGN AFFAIR inding hotels	23001898A		1,041.32
		THE MINISTRY OF FORE	IGN AFFAIR\$		1,041.3
ACH	Trnr3&4-6/27-7/27 9	1063 Turner Ave 16 Archibald Ave 000 Cherry Ave 1180 8th St	8001265279 7/		120.68
		SO CALIF EDISON	\$		347.39
ACH	SO CALIF GAS TP5-6/27-7/27 6075 RP5-6/27-7/27 6075 HQA/B-6/27-7/27 607	Kimball Ave Kimball Ave '5 Kimball Ave	15579076 7/23 16284813 7/23 15729783 7/23		22.09 1,111.59 115.3
		SO CALIF GAS	\$		1,248.9
ACH	BENEFIT COORDINATOR 7/23 LTD, Agency Pd	S CORPORATI Life,Employee Pd Life	13072	_	17,379.5
		BENEFIT COORDINATORS	CORPORATI\$		17,379.5
ACH	COLONIAL LIFE & ACC 7/23 Disability, Ca	CIDENT INSUR uncer , Universal Term	n 7274194080182	2	229.5

		3 Treasurer Report			09/12/202
Check	Payee / Description				Amoun
		COLONIAL LIFE & ACCII	DENT INSUR\$		229.57
ACH	BENEFIT COORDINATOR: 7/23 Agency Dental		BO9DML		21,956.90
		BENEFIT COORDINATORS	CORPORATI\$		21,956.90
ACH	RIPLEY, EDDY MlgReim-6/30 Call On MlgReim-7/1 Call Out	ut-Ripley,E t-Ripley,E	MLG 6/30 MLG 7/1		55.02 55.02
		RIPLEY, EDDY	\$		110.04
ACH	CAMACHO, MICHAEL MlgReim-6/6 Meeting	s/Trips-Camacho,M	MLG 6/6		325.01
		CAMACHO, MICHAEL	\$		325.01
ACH	MCSHANE, JAMES Mileage to RP-1		08/02/2023		56.20
		MCSHANE, JAMES	\$		56.20
ACH	DE LA MORA JR., MAR Reimb-7/18 Gas/Fuel		REIMBURSEMEN	Т	20.00
		DE LA MORA JR., MARIO	\$		20.00
ACH	AQUA BEN CORPORATIO RP2- Hydrofloc 748E RP1-23,000 Hydroflo		46541 46540		36,182.45 38,269.13
		AQUA BEN CORPORATION	\$		74,451.58
ACH	HARRINGTON INDUSTRI RP4-Valve Ball Inv-Tube Assy,Prime Warehouse Parts Warehouse Parts		012M5747 012M5665 012M5941 012M5942		2,143.78 1,453.97 304.62 85.50
		HARRINGTON INDUSTRIA	L PLASTICS\$		3,987.8
ACH	JCI JONES CHEMICALS CCWRP-5,000.00 Gals RP1-4,786 HYPOCHLOR RP5-2,4363.00 Gals	Sdm Hypchlrt ITE SOLUTION,	920041 919918 920050		8,882.50 8,502.33 4,327.59
		JCI JONES CHEMICALS	INC \$		21,712.3
ACH	SOUTHWEST ALARM SER July 2023 Monitorin Equip for perimeter RP5-August Monitori Service Charges Jul	ng Security System IEU beams Installation S ng Security System	080961 081419 081247 081420	_	50.09 9,949.8° 50.00 1,708.2

Report For 08		pire Utilit er Report	ies Agency	Page Date	8 09/12/202
Check	Payee / Description				Amoun
	Cylinder Rentals-Spec Alm Sm Cylinder Rentals-Large Helium	Other/Cradl , Spec Alm	5501333835 5501333833		57.35 11.16
	AIRGAS US	SA LLC	\$		68.51
ACH	PETE'S ROAD SERVICE 7/24 Vehicle Repair/All Tires Vehicle Tow Vehicle Tow Service Call/Vehicle Repair F 7/18 Tire Repair Svcs		23-0687739-00 23-0681537-00 23-0686601-00 23-0687729-00 23-0686193-00		1,434.12 311.25 311.25 265.00 189.79
	PETE'S RO	DAD SERVICE	\$		2,511.41
ACH	SOUTHERN CALIFORNIA WATER COA SCWC Annual Membership Dues		1753		25,000.00
	SOUTHERN	CALIFORNIA	WATER COAL\$		25,000.00
ACH	RESOURCE TRENDS INC GM Conference Phase 3		715		3,500.00
	RESOURCE	TRENDS INC	\$		3,500.00
ACH	PLUMBERS DEPOT INC Repairs of OZ-2 Camera Tiger Tail and Rope		PD-54206 PD-54218 PD-54232		334.75 1,831.21 2,008.87
	PLUMBERS	DEPOT INC	\$		4,174.83
ACH	KVAC ENVIRONMENTAL SERVICES I RP1-7/12 Vacuum Svcs	IN	KV2307313		7,017.00
	KVAC ENVI	RONMENTAL S	ERVICES IN\$		7,017.00
ACH	STANTEC CONSULTING INC EN23035 & EN23074-6/23 Prof S	Svcs	2104607		91,410.41
	STANTEC (CONSULTING I	NC \$		91,410.41
ACH	SUN WIRELESS Annual Support PTP800-820		23063		44,423.19
	SUN WIRE	LESS	\$		44,423.19
ACH	GHD INC EN19025 Prof Srvs 7/1-7/29/23	3	380-0036185		5,746.95
	GHD INC		\$		5,746.95
ACH	FRONTIER TECHNOLOGY, LLC Cisco Catalyst		2275556		25,631.76
	FRONTIER	TECHNOLOGY,	LLC \$		25,631.76
ACH	CALIFORNIA WATER TECHNOLOGIES RP-1 45,600.Ferric Chloride S NRW-42,840 Ferric Chloride S	Solution	44482 44464		8,499.48 8,004.36

Report For 08,	: ZFIR TREASURER /01/2023 ~ 08/31/202	Inland Empire Utilit 3 Treasurer Report	ies Agency	Page Date	9 09/12/2023
Check	Payee / Description				Amount
		CALIFORNIA WATER TEC	THNOLOGIES \$		16,503.84
ACH	D & H WATER SYSTEMS Acetate Buffer Solu		I2023-0994		129.80
		D & H WATER SYSTEMS	INC \$		129.80
ACH	V3IT CONSULTING INC SAP Basis Support J		V3IT2023IEUA0		6,184.00
		V3IT CONSULTING INC	\$		6,184.00
ACH	SUPERIOR ELECTRIC M Flygt Pump Motor - Motor, Gearbox;		133053 133001		5,831.22 12,203.79
		SUPERIOR ELECTRIC MC	TOR SERVIC\$		18,035.01
ACH	MANAGED MOBILE INC Smoke Opacity Test Repair Parts/Labor Windshield Repl Svc	Svcs F/Veh 1102 F/Veh 0700 s F/Veh 0808	IN00-0270950 IN00-0270948 IN00-0271573		354.80 209.80 543.37
		MANAGED MOBILE INC	\$		1,107.97
ACH	PACIFIC COURIERS IN Courier Services - 7/23 Courier Svcs		23-07-2006 23-07-2007		4,179.90 2,998.50
		PACIFIC COURIERS INC	\$		7,178.40
ACH	WALLACE & ASSOCIATE 4600002853-5/29-6/3		W801281		28,620.00
		WALLACE & ASSOCIATES	CONSULTIN\$		28,620.00
ACH	GILLIS + PANICHAPAN EN13016.05 Prof Srv	ARCHITECTS s 7/1-7/31/23	108575J		1,560.00
		GILLIS + PANICHAPAN	ARCHITECTS\$		1,560.00
ACH	TRANSENE COMPANY IN Buffer Solution	C	221466		497.80
		TRANSENE COMPANY INC	\$		497.80
ACH	DENISE GONZALES - Chair Massages fo	rWellness	08162023		1,305.00
		DENISE GONZALES	\$		1,305.00
ACH	ERAMOSA INTERNATION EN13016.05.G.CNSW.0	IAL INC 0.AD Prof Srvs 7/1-7,	/ US28022		4,208.00
		ERAMOSA INTERNATION	AL INC \$		4,208.00
ACH	CLIFTONLARSONALLEN 7/2023 Prof Svcs Au		3815535		5,722.50

Report	: ZFIR_TREASURER /01/2023 ~ 08/31/2023	Inland Empire Utiliti 3 Treasurer Report	es Agency	•	Page Date	10 09/12/2023
Check	Payee / Description					Amount
		CLIFTONLARSONALLEN LI	JP	\$		5,722.50
ACH	INFINITE CONTROL SYS July 2023 Monthly Ma		5469			2,960.00
		INFINITE CONTROL SYST	TEMS INC	\$		2,960.00
ACH	BLUEYEQ LLC Remote Vibration Mon	nitoring of RP-1, RP-	I-230725-	01		9,108.05
		BLUEYEQ LLC		\$		9,108.05
ACH	DRAGOS INC Retainer and Prof.	Servs 150 Hrs	#INV3046			70,380.00
		DRAGOS INC		\$		70,380.00
ACH	PrdDchlStn-6/28-7/3	14950 Telephone Ave 0 34 Johnson-Pine	800093204 800488195	4 7/ 9 7/ 5 7/		81.64 35.27 606.06 19,484.60 263.84
		SO CALIF EDISON		\$		20,471.41
ACH	SO CALIF GAS RP1Cmplx-6/28-7/28	2450 Phila St	12140888	7/28		45.09
		SO CALIF GAS		\$		45.09
ACH	AQUA BEN CORPORATION RP5-11,500lb Hydrof		46469			18,091.23
		AQUA BEN CORPORATION		\$		18,091.23
ACH	BURKE WILLIAMS & SO 5/23 Professional S 5/23 Professional S 6/23 Prof Svcs	ervices	303010 303009 305458A			35.00 1,295.00 260.00
		BURKE WILLIAMS & SOR	ENSEN LLP	\$		1,590.00
ACH	RP0-HYPOCHLORITE 4 RP1 HYPOCHLORITE SO RP-5 4974.00 HYPOCH	ITE SOLUTION, .853	920138 919785 919652			8,660.44 8,621.35 8,738.60 8,836.31 8,042.22
		JCI JONES CHEMICALS	INC	\$		42,898.92
ACH	ROYAL INDUSTRIAL SO Temperature Switch TEMPERATURE SWITCH DCS INPUT MODULE		6441-1095 6441-1095 6441-1097	5336		114.27 228.55 246.14
		ROYAL INDUSTRIAL SOL	UTIONS	\$		588.96

Report	: ZFIR_TREASURER	Inland Empire Utilit	ies Agency	Page 11
	/01/2023 ~ 08/31/202			Date 09/12/2023
Check	Payee / Description			Amount
ACH	WAXIE SANITARY SUPP Paper hot cups	LY	81890076	1,322.81
		WAXIE SANITARY SUPPL	У \$	1,322.81
ACH	AIRGAS USA LLC RP1-220.5 Gal Propa	ne	9138725747	1,033.52
		AIRGAS USA LLC	\$	1,033.52
ACH	DELL MARKETING L P PowerEdge FC640 Ser	ver Node	10689484441	33,756.68
		DELL MARKETING L P	\$	33,756.68
ACH	CHINO BASIN WATER C July 2023 SFR Audit		464	205.00
		CHINO BASIN WATER CO	NSERVATION\$	205.00
ACH	KONICA MINOLTA Service on 2 copie copiers lease and	ers HQB and Compliance copy charges	42922546 42922545	420.24 5,130.03
		KONICA MINOLTA	\$	5,550.27
ACH	WILLDAN FINANCIAL S ARBITRAGE REBATE SE		010-55548	1,250.00
		WILLDAN FINANCIAL SE	RVICES \$	1,250.00
ACH	2/7-2/28 Maintenand 5/1-5/31 Maint Agre 3/9-3/31 Maint Agre 2/7-2/28 Maint Agre 3/1-3/31 Maint Agre	opies for 06/27-07/26 se Agreement sement sement sement sement sement ntenance Agreement	286338314 287423131 286338177 286338045 286337479 287423124 286337480 9009450126	735.58 52.04 6.65 4.79 105.56 76.80 334.94 155.85 97.89
ACH	CAROLLO ENGINEERS	1	T3D20466	1 022 00
	EN20057-7/23 Prof S		FB39466	1,932.00
ACH	PANTHER PROTECTION Locksmith parts	CAROLLO ENGINEERS	\$ P 7603	1,932.00
		PANTHER PROTECTION	\$	1,490.32
ACH	W A RASIC CONSTRUCT	TION CO INC	RET RLS-EN20	
		W A RASIC CONSTRUCTI	ON CO INC \$	20,722.19

Check	Payee / Description			Amoun
ACH	PARSONS WATER & INFF	RASTRUCTURE		
	EN19001 & EN19006- 5	5/27-6/30 Prof Svcs	2307A817 2307A816	110,080.00 279,118.02
		PARSONS WATER & INFRA	ASTRUCTURE\$	389,198.02
ACH	HACH COMPANY Bnch Service Agreeme	ent Jul-23	13667587	887.00
		HACH COMPANY	\$	887.00
ACH	TRUSSELL TECHNOLOGIA 4600003024 Prof Srvs 4600002831 Prof Srvs	s 7/1-7/30/23	0000009233 0000009229	575.00 1,225.00
		TRUSSELL TECHNOLOGIES	S INC \$	1,800.00
ACH	ROBERT HALF MANAGEME Macias, Denise 07/28, Macias, Denise 07/14, Macias, Denise 07/21,	/2023 /2023	62358364A 62295969A 62325578A	2,040.00 2,040.00 2,040.00
		ROBERT HALF MANAGEMEN	NT RESOURC\$	6,120.00
ACH	SIEMENS INDUSTRY INC ECHOMAX XPS-10	C	5608660176	3,167.89
		SIEMENS INDUSTRY INC	\$	3,167.89
ACH	UPS PROTECTION INC APC Symmetra LX Batt	tery Module, Battery	2307046	951.10
		UPS PROTECTION INC	\$	951.10
ACH	TRICO CORPORATION 7/23 Oil Analysis 7/23 Oil Analysis 7/23 Oil Analysis		P66784 P66772 P66771	84.00 175.00 595.00
		TRICO CORPORATION	\$	854.00
ACH	CONSERV CONSTRUCTION 4600002791-Prof Svc. 4600002630-Prof Svc. 4600002872-Prof Svc. 2% Discount taken of	s s n Inv as Offered	2269 2268 2270 2268DISCOUNT 2270DISCOUNT	31,095.40 15,004.00 46,997.00 300.08 939.94
		CONSERV CONSTRUCTION	INC \$	91,856.38
ACH	CALIFORNIA WATER TE CCRWF-42,740 Ferric	CHNOLOGIES Chloride Solution	44505	7,912.26
		CALIFORNIA WATER TECH	HNOLOGIES \$	7,912.26
ACH	ARCADIS US INC RP-5 Expansion		49	370,124.29

Check	Report For 08	: ZFIR TREASURER /01/2023 ~ 08/31/202	Inland Empire Utilit: 3 Treasurer Report	ies Agency	Page 13 Date 09/12/2023
ACH MEST COAST ADVISORS Legislative Consulting Fee, August-23 13720 10,000.00	Check	Payee / Description			Amount
Removal, cutting, Loading , Transporting 3369 162,079.00 JEREMY HARRIS CONSTRUCTION, IN\$ 162,079.00 ACH WEST COAST ADVISORS Legislative Consulting Fee, August-23 13720 10,000.00 WEST COAST ADVISORS 10,000.00 ACH FIREHAWK FIRE & SAFETY 220.00 ACH FIREHAWK FIRE & SAFETY 220.00 ACH PRIORITY BUILDING SERVICES LLC July 2023-Monthly Janitorial Services 88887 20,389.06 PRIORITY BUILDING SERVICES LLC July 2023-Monthly Janitorial Services 88887 20,389.06 PRIORITY BUILDING SERVICES LLC 20,389.06 ACH ECOTECH SERVICES INC 4,851.62 ECOTECH SERVICES INC 4,851.62 ECOTECH SERVICES INC 9,304.38 ACH MWH CONSTRUCTORS INC 9,304.38 ACH CSI SERVICES INC 9,304.38 ACH CSI SERVICES INC 9,304.38 ACH CSI SERVICES INC 9,880.00 RP1 Atmospheric Paint 4/23 Prof Svcs 12043 9,880.00 RP1 Atmospheric Paint 4/23 Prof Svcs 12043 9,880.00 RP1 Atmospheric Paint 4/23 Prof Svcs 12128 4,560.00 CSI SERVICES INC \$ 14,440.00 ACH MICHAEL BAKER INTERNATIONAL IN EN20064 Prof Srvs 4/3-4/25/23 1186767 1,772.50 ACH MICHAEL BAKER INTERNATIONAL IN EN20064 Prof Srvs 4/3-4/25/23 1186767 1,772.50 ACH SHAW HR CONSULTING INC \$ 840.00 SHAW HR CONSULTING INC \$ 840.00 SHAW HR CONSULTING INC \$ 840.00 CSI SERVICES INC \$ 10.75 GARRATT CALLAHAN COMPANY \$ 1,121.45 ACH GARRATT CALLAHAN COMPANY \$ 1,121.45 ACH THE SOLIS GROUP EN19025 Prof Srvs 7/1-7/30/2023 11186 1,770.00			ARCADIS US INC	\$	370,124.29
ACH	ACH	JEREMY HARRIS CONST Removal, cutting, L	RUCTION, IN oading , Transporting	3369	162,079.00
Legislative Consulting Fee, August-23 13720 10,000.00 WEST COAST ADVISORS \$ 10,000.00 ACH FIREHAWK FIRE & SAFETY \$ 220.00 FIREHAWK FIRE & SAFETY \$ 220.00 FIREHAWK FIRE & SAFETY \$ 220.00 ACH PRIORITY BUILDING SERVICES LLC July 2023-Monthly Janitorial Services 88887 20,389.06 PRIORITY BUILDING SERVICES LLC 20,389.06 ACH ECOTECH SERVICES INC \$ 4,851.62 ACH MWH CONSTRUCTORS INC \$ 9,304.38 MWH CONSTRUCTORS INC \$ 9,304.38 ACH CSI SERVICES INC \$ 9,304.38 ACH CSI SERVICES INC \$ 9,304.38 ACH CSI SERVICES INC \$ 14,440.00 ACH MICHAEL BAKER INTERNATIONAL IN EN20064 Prof Srvs 4/3-4/25/23 1186767 1,772.50 ACH MICHAEL BAKER INTERNATIONAL IN EN20064 Prof Srvs 4/3-4/25/23 1186767 1,772.50 ACH SHAW HR CONSULTING INC 7/3-8/2/23 HR CONSULTING Srvs 009124 840.00 ACH SHAW HR CONSULTING SRVS 009124 840.00 ACH GARRATT CALLAHAN COMPANY RP1 Water Treatment Program July 2023 1271346 510.70 GARRATT CALLAHAN COMPANY RP2 Water Treatment Program July 2023 1271346 510.70 GARRATT CALLAHAN COMPANY \$ 1,121.45 ACH THE SOLIS GROUP EN19025 Prof Srvs 7/1-7/30/2023 11186 1,770.00			JEREMY HARRIS CONSTRU	JCTION, IN\$	162,079.00
ACH FIREHAWK FIRE & SAFETY FIREHAWK FIRE & SAFETY \$ 220.00 FIREHAWK FIRE & SAFETY \$ 220.00 ACH PRIORITY BUILDING SERVICES LLC July 2023-Monthly Janitorial Services 88887 20,389.06 PRIORITY BUILDING SERVICES LLC\$ 20,389.06 ACH ECOTECH SERVICES INC 07/23 Res. Hm pressure Reg. Prog. 2740 4,851.62 ECOTECH SERVICES INC \$ 4,851.62 ACH MWH CONSTRUCTORS INC \$ 4,851.62 ACH Prof. Srvs June 2023 23-30505777.1 9,304.38 ACH CSI SERVICES INC \$ 9,304.38 ACH CSI SERVICES INC \$ 9,304.38 ACH CSI SERVICES INC \$ 9,880.00 RP1-5/23 Coating Inspection Svcs 12043 9,880.00 RP1-5/23 Coating Inspection Svcs 12128 4,560.00 CSI SERVICES INC \$ 14,440.00 ACH MICHAEL BAKER INTERNATIONAL IN EN20064 Prof Srvs 4/3-4/25/23 1186767 1,772.50 MICHAEL BAKER INTERNATIONAL IN\$ 1,772.50 MICHAEL BAKER INTERNATIONAL IN\$ 1,772.50 ACH SHAW HR CONSULTING INC 7/3-8/2/23 HR CONSULTING Srvs 009124 840.00 SHAW HR CONSULTING INC \$ 640.00 ACH GARRATT CALLAHAN COMPANY \$ 610.75 RP2 Water Treatment Program July 2023 1271549 510.70 GARRATT CALLAHAN COMPANY \$ 1,121.45 ACH THE SOLIS GROUP 510.75 RP2 Water Treatment Program July 2023 1271346 510.70 GARRATT CALLAHAN COMPANY \$ 1,121.45	ACH		ing Fee, August-23	13720	10,000.00
RP1,RP5 Fire Supression Sys. E230727459 220.00			WEST COAST ADVISORS	\$	10,000.00
ACH PRIORITY BUILDING SERVICES LLC July 2023-Monthly Janitorial Services 88887 20,389.06 PRIORITY BUILDING SERVICES LLC\$ 20,389.06 ACH ECOTECH SERVICES INC 7/23 Res. Hm pressure Reg. Prog. 2740 4,851.62 ECOTECH SERVICES INC \$ 4,851.62 ACH Prof. Srvs June 2023 23-30505777.1 9,304.38 MWH CONSTRUCTORS INC \$ 9,304.38 ACH CSI SERVICES INC \$ 9,304.38 ACH PPI Atmospheric Paint 4/23 Prof Svcs 12043 9,880.00 RP1-5/23 Coating Inspection Svcs 12128 4,560.00 CSI SERVICES INC \$ 14,440.00 ACH MICHAEL BAKER INTERNATIONAL IN EN20064 Prof Srvs 4/3-4/25/23 1186767 1,772.50 MICHAEL BAKER INTERNATIONAL IN EN20064 Prof Srvs 4/3-4/25/23 1186767 1,772.50 ACH SHAW HR CONSULTING INC 7/3-8/2/23 HR Consulting Srvs 009124 840.00 SHAW HR CONSULTING INC \$ 840.00 SHAW HR CONSULTING INC \$ 840.00 ACH GARRATT CALLAHAN COMPANY RP1 Water Treatment Program July 2023 1271549 610.75 RF2 Water Treatment Program July 2023 1271346 510.70 GARRATT CALLAHAN COMPANY \$ 1,121.45 ACH THE SOLIS GROUP GARRATT CALLAHAN COMPANY \$ 1,121.45	ACH			E230727459	220.00
July 2023-Monthly Janitorial Services			FIREHAWK FIRE & SAFE	ry \$	220.00
ACH ECOTECH SERVICES INC 07/23 Res. Hm pressure Reg. Prog. 2740 4,851.62 ECOTECH SERVICES INC \$ 4,851.62 ECOTECH SERVICES INC \$ 4,851.62 ECOTECH SERVICES INC \$ 4,851.62 ACH MWH CONSTRUCTORS INC \$ 9,304.38 ACH CSI SERVICES INC \$ 9,304.38 ACH CSI SERVICES INC \$ 12043 9,880.00 RP1-5/23 Coating Inspection Svcs 12043 4,560.00 CSI SERVICES INC \$ 14,440.00 ACH MICHAEL BAKER INTERNATIONAL IN EN20064 Prof Srvs 4/3-4/25/23 1186767 1,772.50 ACH SHAW HR CONSULTING INC \$ 14,772.50 ACH SHAW HR CONSULTING Srvs 009124 840.00 CSI SERVICES INC \$ 840.00 SHAW HR CONSULTING INC \$ 840.00 CSI SERVICES INC \$ 840.00 ACH GARRATT CALLAHAN COMPANY \$ 610.75 RP2 Water Treatment Program July 2023 1271549 510.70 GARRATT CALLAHAN COMPANY \$ 1,121.45 ACH THE SOLIS GROUP GARRATT CALLAHAN COMPANY \$ 1,121.45 ACH THE SOLIS GROUP 570.70 570.70 EN19025 Prof Srvs 7/1-7/30/2023 11186 1,770.00	ACH			88887	20,389.06
Number Constructions Ecotech Services Inc Services A,851.62			PRIORITY BUILDING SE	RVICES LLC\$	20,389.06
ACH	ACH			2740	4,851.62
### Prof. Srvs June 2023 23-30505777.1 9,304.38 MWH CONSTRUCTORS INC \$ 9,304.38			ECOTECH SERVICES INC	\$	4,851.62
ACH CSI SERVICES INC RP1 Atmospheric Paint 4/23 Prof Svcs 12043 9,880.00 RP1-5/23 Coating Inspection Svcs 12128 4,560.00 CSI SERVICES INC \$ 14,440.00 ACH MICHAEL BAKER INTERNATIONAL IN EN20064 Prof Srvs 4/3-4/25/23 1186767 1,772.50 MICHAEL BAKER INTERNATIONAL IN\$ 1,772.50 ACH SHAW HR CONSULTING INC 7/3-8/2/23 HR Consulting Srvs 009124 840.00 SHAW HR CONSULTING INC \$ 840.00 ACH GARRATT CALLAHAN COMPANY RP1 Water Treatment Program July 2023 1271549 RP2 Water Treatment Program July 2023 1271346 510.70 GARRATT CALLAHAN COMPANY \$ 1,121.45 ACH THE SOLIS GROUP EN19025 Prof Srvs 7/1-7/30/2023 11186 1,770.00	ACH			23-30505777.1	9,304.38
RP1 Atmospheric Paint 4/23 Prof Svcs 12043 9,880.00 RP1-5/23 Coating Inspection Svcs 12128 4,560.00 CSI SERVICES INC \$ 14,440.00 ACH MICHAEL BAKER INTERNATIONAL IN EN20064 Prof Srvs 4/3-4/25/23 1186767 1,772.50 MICHAEL BAKER INTERNATIONAL IN\$ 1,772.50 ACH SHAW HR CONSULTING INC 7/3-8/2/23 HR Consulting Srvs 009124 840.00 SHAW HR CONSULTING INC \$ 840.00 ACH GARRATT CALLAHAN COMPANY RP1 Water Treatment Program July 2023 1271549 610.75 RP2 Water Treatment Program July 2023 1271346 510.70 GARRATT CALLAHAN COMPANY \$ 1,121.45 ACH THE SOLIS GROUP EN19025 Prof Srvs 7/1-7/30/2023 11186 1,770.00			MWH CONSTRUCTORS INC	\$	9,304.38
ACH MICHAEL BAKER INTERNATIONAL IN EN20064 Prof Srvs 4/3-4/25/23 1186767 1,772.50 MICHAEL BAKER INTERNATIONAL IN\$ 1,772.50 ACH SHAW HR CONSULTING INC 7/3-8/2/23 HR Consulting Srvs 009124 840.00 SHAW HR CONSULTING INC \$ 840.00 ACH GARRATT CALLAHAN COMPANY RP1 Water Treatment Program July 2023 1271549 610.75 RP2 Water Treatment Program July 2023 1271346 510.70 GARRATT CALLAHAN COMPANY \$ 1,121.45 ACH THE SOLIS GROUP EN19025 Prof Srvs 7/1-7/30/2023 11186 1,770.00	ACH	RP1 Atmospheric Pai	nt 4/23 Prof Svcs spection Svcs		
EN20064 Prof Srvs 4/3-4/25/23 1186767 1,772.50 MICHAEL BAKER INTERNATIONAL IN\$ 1,772.50 ACH SHAW HR CONSULTING INC 7/3-8/2/23 HR Consulting Srvs 009124 840.00 SHAW HR CONSULTING INC \$ 840.00 ACH GARRATT CALLAHAN COMPANY RP1 Water Treatment Program July 2023 1271549 610.75 RP2 Water Treatment Program July 2023 1271346 510.70 GARRATT CALLAHAN COMPANY \$ 1,121.45 ACH THE SOLIS GROUP EN19025 Prof Srvs 7/1-7/30/2023 11186 1,770.00			CSI SERVICES INC	\$	14,440.00
ACH SHAW HR CONSULTING INC 7/3-8/2/23 HR Consulting Srvs 009124 840.00 SHAW HR CONSULTING INC \$ 840.00 ACH GARRATT CALLAHAN COMPANY RP1 Water Treatment Program July 2023 1271549 610.75 RP2 Water Treatment Program July 2023 1271346 510.70 GARRATT CALLAHAN COMPANY \$ 1,121.45 ACH THE SOLIS GROUP EN19025 Prof Srvs 7/1-7/30/2023 11186 1,770.00	ACH			1186767	1,772.50
7/3-8/2/23 HR Consulting Srvs 009124 840.00 SHAW HR CONSULTING INC \$ 840.00 ACH GARRATT CALLAHAN COMPANY RP1 Water Treatment Program July 2023 1271549 RP2 Water Treatment Program July 2023 1271346 510.70 GARRATT CALLAHAN COMPANY \$ 1,121.45 ACH THE SOLIS GROUP EN19025 Prof Srvs 7/1-7/30/2023 11186 1,770.00			MICHAEL BAKER INTERN	ATIONAL INS	1,772.50
ACH GARRATT CALLAHAN COMPANY RP1 Water Treatment Program July 2023 1271549 RP2 Water Treatment Program July 2023 1271346 GARRATT CALLAHAN COMPANY \$ 1,121.45 ACH THE SOLIS GROUP EN19025 Prof Srvs 7/1-7/30/2023 11186 1,770.00	ACH			009124	840.00
RP1 Water Treatment Program July 2023 1271549 610.75 RP2 Water Treatment Program July 2023 1271346 510.70 GARRATT CALLAHAN COMPANY \$ 1,121.45 ACH THE SOLIS GROUP EN19025 Prof Srvs 7/1-7/30/2023 11186 1,770.00			SHAW HR CONSULTING I	NC \$	840.00
ACH THE SOLIS GROUP EN19025 Prof Srvs 7/1-7/30/2023 11186 1,770.00	ACH	RP1 Water Treatment	Program July 2023	1271549 1271346	
EN19025 Prof Srvs 7/1-7/30/2023 11186 1,770.00			GARRATT CALLAHAN COM	IPANY \$	1,121.45
THE SOLIS GROUP \$ 1,770.00	ACH	THE SOLIS GROUP EN19025 Prof Srvs 7	7/1-7/30/2023	11186	1,770.00
			THE SOLIS GROUP	\$	1,770.00

	: ZFIR_TREASURER /01/2023 ~ 08/31/2023	Inland Empire Utiliti 3 Treasurer Report	les Agency	Page 14 Date 09/12/202
Check	Payee / Description			Amour
ACH	MSA SAFETY SALES LL SENSOR, ULTIMA	C MSA SAFETY SALES LLC	963386223 \$	873.53 873.53
ACH	STAPLES CONTRACT & Towels, paper plate		3542695083 DMMERCIAL \$	154.92 154.92
ACH	INLAND EMPIRE WINDU Nuts, Washers, Bolts Inventory Parts-Wel CPLG, and Tubes and	ded Nipples & Thr 45- Connector	048287 01	241.97 724.76 449.34
		INLAND EMPIRE WINDUST	TRIAL CO \$	1,416.07
ACH	UNIVERSAL ENGINEERI EN17006 Prof Srvs 7 RP-1 Desfec-Improv		00731809 00732086	1,040.00
		UNIVERSAL ENGINEERING	G SCIENCES\$	12,760.00
ACH	CASAMAR GROUP LLC Labor Compliance Mo	nitoring & Enforcemen	13564-B	1,463.10
		CASAMAR GROUP LLC	\$	1,463.10
ACH	WEST YOST & ASSOCIA EN16021 Prof Srvs 6		2054559	770.00
		WEST YOST & ASSOCIATI	ES INC \$	770.00
ACH	THE GATE GUY Linear AP5 radio re	ceiver, power supply	749	1,712.16
		THE GATE GUY	\$	1,712.16
ACH	HUNT ORTMANN PALFFY 5/22-6/30 Prof Svc		100814	2,466.00
		HUNT ORTMANN PALFFY I	NIEVES \$	2,466.00
ACH	CARPI & CLAY INC Advocacy Servs. for	July 2023	23-07-IEU	7,000.00
		CARPI & CLAY INC	\$	7,000.00
ACH	OntLS-7/3-8/2 2525 RP2MntLnchRm-7/1-7/ CCWRP/TP/RWPS-6/26-	31 16400 El Prado Rd 7/26 14950 Telephone 7/30 6075 Kimball Ave Phila St 9 6th St th St 4 Phila	8001610323 7, 8005078295 7, 8004814080 7,	/ 39.13 / 17,239.6 / 93,176.3 / 314,073.5 / 112.9 / 99.4 / 398.3 / 28.5

Report For 08	: ZFIR TREASURER /01/2023 ~ 08/31/202	Inland Empire Utilit 3 Treasurer Report	ies Agency	Page 15 Date 09/12/2023
Check	Payee / Description			Amount
		SO CALIF EDISON	\$	684,468.46
ACH	SO CALIF GAS RP1-7/1-8/1 2450 Ph Lab-6/28-7/28 2450 CCWRP/TP-6/29-7/31	ila St Phila St 14950 Telephone Ave SO CALIF GAS	5300510 7/23 15577783 7/23 14959861 7/23	14.79
ACH	IEUA EMPLOYEES' ASS P/R 16 8/11/23 Empl P/R DIR 08 8/11/23	oyee Ded Employee Ded	HR 0118200	12.00
		IEUA EMPLOYEES' ASSO	CIATION \$	183.00
ACH	IEUA SUPERVISORS UN P/R 16 8/11/23 Empl		HR 0118200	352.50
		IEUA SUPERVISORS UNI	ON ASSOCIA\$	352.50
ACH	IEUA GENERAL EMPLOY P/R 16 8/11/23 Empl		HR 0118200	906.60
		IEUA GENERAL EMPLOYE	ES ASSOCIA\$	906.60
ACH	INLAND EMPIRE UNITE P/R 16 8/11/23 Empl		HR 0118200	21.00
		INLAND EMPIRE UNITED	WAY \$	21.00
ACH	IEUA PROFESSIONAL E P/R 16 8/11/23 Empl		HR 0118200	732.00
		IEUA PROFESSIONAL EM	PLOYEES AS\$	732.00
ACH	WEX HEALTH INC P/R 16 8/11/23 Cafe	teria Plan	HR 0118200	4,796.08
		WEX HEALTH INC	\$	4,796.08
ACH	CITY EMPLOYEES ASSO P/R 16 8/11/23 Empl		HR 0118200	300.00
		CITY EMPLOYEES ASSOC	CIATES \$	300.00
ACH	SIANPOUR, SIAMAK MlgReim-8/8 Call Ou MlgReim-7/13 Call C		MLG 8/8 MLG 7/13	19.00 62.23
		SIANPOUR, SIAMAK	\$	81.23
ACH	DESHMUKH, SHIVAJI Reim 8/2/23 CBPELSG	Hembership Renewal 2	8/2 CBPELSG N	180.00
		DESHMUKH, SHIVAJI	\$	180.00
ACH	QIAN, MENG MlgReim-8/8 Call Ou	ıt-Qian,Meng	MLG 8/8	6.16

For 08	: ZFIR TREASURER Inland Empire Ut: /01/2023 ~ 08/31/2023 Treasurer Repo	rt	Page 16 Date 09/12/202
Check	Payee / Description		Amour
	QIAN, MENG	\$	6.16
ACH	CERON, HAZEL MlgReim-8/1 Water Ed Dept of Water Re	es-C MLG 8/1/23	74.34
	CERON, HAZEL	\$	74.34
ACH	COUNTY SANITATION DISTRICTS 22/23-4TH QTR Wstwtr Trtmnt Surch	1881662 22/2	23 2,533,555.6
	COUNTY SANITATION	N DISTRICTS \$	2,533,555.6
ACH	AQUA BEN CORPORATION RP1-4,600lb Hydrofloc 748E RP1- 23,000lb Hydrofloc 750A	46577 46578	7,303.69 38,269.13
	AQUA BEN CORPORA'	TION \$	45,572.78
ACH	FISHER SCIENTIFIC BEAKER HEVI DUTY 2000ML SYR PTFE TIP PLUNGER BOTTLE WM 250ML 12/PK BOTTLE WM 250ML 12/PK, 60 ML BOTTLE '	4706833 4781180 4900380 TOP 4819970	317.23 563.40 665.29 1,613.24
	FISHER SCIENTIFIC	C \$	3,159.1
ACH	JCI JONES CHEMICALS INC RP5 HYPOCHLORITE SOLUTION CCWRF HYPOCHLORITE SOLUTION RP1 HYPOCHLORITE SOLUTION RP5 HYPOCHLORITE SOLUTION, RP4 HYPOCHLORITE RP1 HYPOCHLORITE SOLUTION,	920301 920657 920656 920671 920398 920155	8,688.8 7,956.9 8,791.9 8,685.3 8,632.0 8,484.5
	JCI JONES CHEMIC	ALS INC \$	51,239.5
ACH	ROYAL INDUSTRIAL SOLUTIONS DCS ANLG MOD	6441-109807	359.8
	ROYAL INDUSTRIAL	SOLUTIONS \$	359.8
ACH	UNDERGROUND SERVICE ALERT/SC July 2023-256 Dig Alerts	720230342	346.0
	UNDERGROUND SERV	ICE ALERT/SC \$	346.0
ACH	AIRGAS USA LLC RP1-95.3 Gal Propane Ind Bulk RP1-55.4 Gal Propane Ind Bulk	9140875792 9140875793	446.6 259.6
	AIRGAS USA LLC	\$	706.3
ACH	CITY OF FONTANA 2022 Auto Club Speedway Sewer Recon	GBMIS 64053	8,966.1
	CITY OF FONTANA	\$	8,966.1

Report For 08	: ZFIR TREASURER Inland Empire Utilit /01/2023 ~ 08/31/2023 Treasurer Report	ies Agency	Page 17 Date 09/12/2023
Check	Payee / Description		Amount
	Reim Admin Leadership Training 8/2/23 CHINO BASIN WATER CO	ADMIN LEADERS NSERVATION\$	350.00 350.00
ACH	AGILENT TECHNOLOGIES 7/31/23-7/30/26 Service AGILENT TECHNOLOGIES	9100806503	107,107.20 107,107.20
ACH	CAROLLO ENGINEERS EN17110-6/23 Prof Svcs CAROLLO ENGINEERS	FB39238	7,602.00
ACH	ROBERT HALF MANAGEMENT RESOURC Olivares-Hernand, Joshua 07/28/2023 Samore, John WE 08/04/2023 ROBERT HALF MANAGEME	62358340 62406703	3,350.00 326.25 3,676.25
ACH	MONTE VISTA WATER DISTRICT Reimbursement Pymt for MVWD's leak repai	IEUA IND LEAK	
ACH	CORRPRO COMPANIES INC RP1 Digester WL Assessmt & Test Station CORRPRO COMPANIES IN		27,089.33 27,089.33
ACH	GHD INC RP4 Asset Register- Assesment GHD INC	380-0036870 \$	7,857.65 7,857.65
ACH	CALIFORNIA WATER TECHNOLOGIES Phills-43,040 Ferric Chloride RP2-42,180 Ferric Chloride Solution Phills-41,500 Ferric Chloride Solution RP1-46,360 Ferric Chloride Solution RP1 Ferric Chloride CALIFORNIA WATER TEC	44551 44549 44543 44544 44525	8,061.16 7,827.44 7,604.16 8,682.98 7,940.93
ACH	EVOQUA WATER TECHNOLOGIES LLC Tank Rental	905946487	138.78
	EVOQUA WATER TECHNOL	OGIES LLC \$	138.78
ACH	EN13016.05-6/24-7/21 Prof Srvs EN22053.10 Prof Srvs 6/20-7/21/23	8218-001 8164-004 8205-002	5,570.00 12,410.00 1,920.00
	TECHNICAL SYSTEMS IN	TC \$	19,900.00
ACH	AMERICAN OFFICE PROFESSIONALS Service HP T2530 Scanner & Labor Svcs	3687	1,037.49

Report For 08	: ZFIR TREASURER /01/2023 ~ 08/31/202	Inland Empire Utiliti 3 Treasurer Report	les Agency	Page Date	18 09/12/202
Check	Payee / Description	L			Amoun
		AMERICAN OFFICE PROFE	ESSIONALS	\$	1,037.49
ACH	REDWOOD ENERGY STOR 6/23 RP1/RP5/CCWRP	AGE LLC Energy Storage System	1036		10,458.33
		REDWOOD ENERGY STORAG	E LLC	\$	10,458.33
ACH	CAPO PROJECTS GROUP 4600002731-6/23 Pro EN13016.05-7/23 Pro	of Svcs	7095 7273		37,272.15 334.00
		CAPO PROJECTS GROUP I	LLC	\$	37,606.15
ACH	UNIVERSAL ENGINEERI EN19025-6/27-7/20 F		00732271		5,282.00
		UNIVERSAL ENGINEERING	SCIENCES		5,282.00
ACH	ERAMOSA INTERNATION EN23119-7/1-7/21 Pr		US29222-4	:	14,649.50
		ERAMOSA INTERNATIONAL	L INC	\$	14,649.50
ACH	DENALI WATER SOLUTI RP2-7/23 Biosolids Biosolids Hauling-0	Hauling-Cake	INV566815 INV566814		26,325.23 19,777.54
		DENALI WATER SOLUTION	NS LLC	\$	46,102.7
ACH	ESKER INC 7/23 Prof Svcs		460252024		2,924.90
		ESKER INC		\$	2,924.90
ACH	LEVEL 3 COMMUNICATI 34987 08/2023 993-1		652167164		3,884.29
		LEVEL 3 COMMUNICATION	NS LLC	\$	3,884.29
ACH	WEX HEALTH INC July 2023 Admin Fee	es	000177962	29-IN	261.25
		WEX HEALTH INC		\$	261.25
ACH	AQUA BEN CORPORATION RP1-6900 Lbs Hydrof		46539		10,955.48
		AQUA BEN CORPORATION		\$	10,955.48
ACH	Flowmeters, Ball Val Seal Kits, Elbows Frt Credit Invoice	IAL PLASTICS NPT NORPRENE 1/2" ID Lves,Solvent,Pipes,Elb 012M0620,Seal Kits,El 40620,Seal Kits,Elbows	012L5932 012M0620 012M6067		507.60 1,326.93 582.28 50.32 531.96 57.35 769.97
		HARRINGTON INDUSTRIA	L PLASTIC	 S\$	2,661.8

Report For 08	: ZFIR TREASURER /01/2023 ~ 08/31/2023	Inland Empire Utiliti 3 Treasurer Report	es Agency	Page Date	19 09/12/2023
Check	Payee / Description				Amount
ACH	JCI JONES CHEMICALS RP1-4,970 HYPOCHLORI RP1-4,875 HYPOCHLORI CCWRF-4,539 HYPOCHLORI CCWRF-4,850 HYPOCHLORI CCWRF-4,494 HYPOCHLORI RP5-4,527 HYPOCHLORI RP1-4,830 Hypochlori RP1-4,917 HYPOCHLORI	ITE SOLUTION ITE SOLUTION ORITE SOLUTION ITE SOLUTION ORITE SOLUTION ITE SOLUTION ITE SOLUTION ite Solution	920767 920533 920874 920399 920283 920878 920863 920282	 \$	8,829.21 8,660.44 8,063.53 8,616.03 7,983.59 8,042.22 8,580.50 8,735.05
ACH	SANTA ANA WATERSHED 10/21-5/24-I1105-4/	I1114-3/I1096-3 Permi			900.00
		SANTA ANA WATERSHED		\$	900.00
ACH	PROJECT PARTNERS INC RP1 and RP5 Prof. Srvs Chino Bas Prof. Services Chino	C sin 11/26-12/30/22 o Basin 12/31-01/27/2	11027 10978 11023		4,340.00 10,587.50 15,262.50
		PROJECT PARTNERS INC		\$	30,190.00
ACH	GRISWOLD INDUSTRIES Labor		873533		447.00
		GRISWOLD INDUSTRIES		\$	447.00
ACH	EVOQUA WATER TECHNO: 8/1/23-10/31/23 PM (906009964	ļ	2,456.46
		EVOQUA WATER TECHNOLO	OGIES LLC	\$	2,456.46
ACH	TECHNICAL SYSTEMS II EN22034.00 Prof Srv		8206-002		8,380.00
		TECHNICAL SYSTEMS IN	C	\$	8,380.00
ACH	MANAGED MOBILE INC 7/31 Vehicle Mainte 7/26/23 Vehicle Ser	vice Call/Maintenance	IN00-0271 IN00-0271	L533 	1,300.39 7,129.48
		MANAGED MOBILE INC		\$	8,429.87
ACH	MEANS CONSULTING LL PL19005-7/23 Prof S		1E-5660		9,008.87
		MEANS CONSULTING LLC		\$	9,008.87
ACH	RBC RESOURCES 7/23 USARHCP Suppor	t	56		1,666.00
		RBC RESOURCES		\$	1,666.00
ACH	DECALS BY DESIGN IN Decals Graphic Sets		17713		68.08

Report	: ZFIR_TREASURER /01/2023 ~ 08/31/2023	Inland Empire Utiliti 3 Treasurer Report	es Agency	Page	20 09/12/2023
	Payee / Description	- Ileasurer Report		Date	Amount
CHECK	Payee / Description	DECALC BY DECTON INC	\$	-	68.08
		DECALS BY DESIGN INC	<u> </u>		00.00
ACH	UNIVERSAL ENGINEERII RW15003.06-7/5-7/23		00732323		610.00
		UNIVERSAL ENGINEERING	SCIENCES\$		610.00
ACH	RADAR ENVIRONMENTAL July 2023 Monthly S		2292		875.98
		RADAR ENVIRONMENTAL I	INC \$		875.98
ACH	ADAM'S FALCONRY SER' 8/23 Bird Control S		18010		1,820.00
		ADAM'S FALCONRY SERVI	CE LLC \$		1,820.00
ACH	DIVERSIFIED THERMAL HVAC Service Call-M		S39518		2,365.00
		DIVERSIFIED THERMAL S	SERVICES I\$		2,365.00
ACH	PIONEER AMERICAS LL RP2-2,500 Sodium Hy		900296594		5,397.89
		PIONEER AMERICAS LLC	\$	_ =	5,397.89
ACH	SO CALIF EDISON DclzBsn-6/30-8/1 13	978 Phila	8002283946	7/	63.09
		SO CALIF EDISON	\$		63.09
ACH	SO CALIF GAS RP2Dg-7/1-8/1 16400	El Prado Rd	14944655 7	/23	271.11
		SO CALIF GAS	\$		271.11
ACH	SOLAR STAR CALIFORN CCWRP/TP/RWPS-7/1-7 RP5/TP5/HQA/B-7/1-7	IA V LLC /31 14950 Telephone A /31 6075 Kimball Ave	INV-000123 INV-000122		9,998.52
		SOLAR STAR CALIFORNIA	A V LLC \$		20,163.68
ACH	AQUA BEN CORPORATIO RP1-23,000 Hydroflo RP1-4,600 Lbs Hydro	c 750A	46610 46609		38,269.13 7,303.65
		AQUA BEN CORPORATION	\$		45,572.78
ACH	JCI JONES CHEMICALS RP4-3,986 HYPOCHLOR RP1-4,665 HYPOCHLOR	ITE SOLUTION	920985 920983		7,081.13 8,287.37
		JCI JONES CHEMICALS	INC \$		15,368.50
ACH	UNIVAR SOLUTIONS US	A INC	51373183		8,515.78
		UNIVAR SOLUTIONS USA	INC \$		8,515.78

Report For 08	: ZFIR TREASURER /01/2023 ~ 08/31/2023	Inland Empire Utiliti Treasurer Report	es Agency	Page 21 Date 09/12/2023
Check	Payee / Description			Amount
ACH	CENTECTS CONSTRUCTION	т		
ACH	GENESIS CONSTRUCTION EN22041-7/23 Pay Est		PE 6-EN22041	298,917.50
		GENESIS CONSTRUCTION	\$	298,917.50
ACH	CAROLLO ENGINEERS			
	EN22044-7/23 Prof St EN19051-4/18-6/30 Pr		FB39908 FB38620	541,664.64 19,837.75
		CAROLLO ENGINEERS	\$	561,502.39
ACH	U S BANK NA			
	4/23-6/23 Custodial	Admin Fees	6996028	2,669.12
		U S BANK NA	\$	2,669.12
ACH	NATIONAL THEATRE FOR	CHILDREN conservation progra	#2776	9,855.00
	DIVE III-SCHOOL Water			
		NATIONAL THEATRE FOR	CHILDREN \$	9,855.00
ACH	W M LYLES COMPANY EN19006-7/23 Pay Est	t. 33	PE 33-EN1900	6 4,241,015.55
	EN19001-7/23 Pay Est		PE 33-EN1900	
		W M LYLES COMPANY	\$	5,843,875.16
ACH	MEYERS NAVE			550.00
	7/23 PFAS Issues		208320	770.00
		MEYERS NAVE	\$	770.00
ACH	DAVID WHEELER'S PEST RP1-8/8 Rodent Contr		68717	1,519.00
	CCWRF-8/8 Rodent Con		68560	2,796.00
	HQA&B-8/3 Pest Conti		68706	4,448.00
	RP5-6/23 Pest Contro		68439	900.00
	RP5-6/15 Pest Contro		67436	3,896.00
	RP2-8/8 Pest Control		68533	1,470.00
	RP5- 8/3 Pest Contro		68676	536.00
	RP4-8/8 Pest Control	l Svcs	68532	1,075.00
		DAVID WHEELER'S PEST	CONTROL I\$	16,640.00
ACH	GHD INC			
	EN22031-7/23 Prof S	vcs	380-0037068	15,169.18
		GHD INC	\$	15,169.18
ACH	MNR CONSTRUCTION IN RW15003.06-7/23 Pay		PE 23-RW1500	3 275,559.93
		MNR CONSTRUCTION INC	\$	275,559.93
	CALTOONIA MAMED ME			
ACH	CALIFORNIA WATER TE RP2-42,320 Ferric C		44564	7,872.34

For 08	: ZFIR_TREASURER /01/2023 ~ 08/31/2023	Inland Empire Util Treasurer Report	ities Agency	Page 22 Date 09/12/202
Check	Payee / Description			Amour
ACH	FERREIRA COASTAL COI	JOTOTICTTON		
ACI	EN19025-7/23 Pay Est EN20064-7/23 Pay Est	_	PE 12-EN19025 PE 2-EN20064	
		FERREIRA COASTAL C	CONSTRUCTION \$	293,566.39
ACH	GILLIS + PANICHAPAN EN20051-7/23 Prof St EN23100-7/23 Prof St EN22027-7/23 Prof St	cvs cvs	108576J 108578J 108577J	10,400.00 1,800.00 13,665.00
		GILLIS + PANICHAPA	N ARCHITECTS\$	25,865.00
ACH	THARSOS INC EN21042-7/23 Pay Est EN21042-6/23 Pay Est		PE 4-EN21042 PE 3-EN21042	111,815.00
		THARSOS INC	\$	132,430.00
ACH	LA OPINION 7/24-7/30 Newspaper	Display	28038	1,311.00
		LA OPINION	\$	1,311.00
ACH	REDWOOD ENERGY STORE RP1/RP5/CCWRP-7/23		cem 1037	10,458.33
		REDWOOD ENERGY STO	DRAGE LLC \$	10,458.33
ACH	REDWOOD ENERGY STOR 6/23 RP4 Energy Sto	AGE II LLC orage System Mgmt	2036	27,708.33
		REDWOOD ENERGY STO	DRAGE II LLC \$	27,708.3
ACH	BUCKNAM INFRASTRUCT 4600002738-7/23 Pro		358-09.02	10,135.1
		BUCKNAM INFRASTRUC	CTURE GROUP I\$	10,135.1
ACH	STAPLES CONTRACT & Batteries AA 24 pk Arrowhead Water Cups, Paper, Notebo		3544896713 3544896712 3544896714	44.95 42.00 310.08
		STAPLES CONTRACT 8	COMMERCIAL \$	397.03
ACH	PILLSBURY WINTHROP 6/30 Employee Benef		8545332	8,058.0
		PILLSBURY WINTHRO	P SHAW PITTMA\$	8,058.0
ACH	FRESNO FIRST BANK EN19001-7/23 Pay Es EN19006-7/23 Pay Es		PE 33-EN19001 PE 33-EN19006	
		FRESNO FIRST BANK	\$	307,572.3

For 08	: ZFIR TREASURER /01/2023 ~ 08/31/2023	Inland Empire Utilit 3 Treasurer Report		Page 23 Date 09/12/202
Check	Payee / Description			Amoun
	EN11039-7/23 Paay E	st 13	PE 13-EN11039	548,918.25
		INNOVATIVE CONSTRUCT	ION SOLUTI\$	548,918.25
ACH	WESTERN INTEGRATED 8 8/23-8/24 Fujitsu Ma		230810	2,245.00
		WESTERN INTEGRATED S	ystems \$	2,245.00
ACH	BANNER BANK RW15003.06-7/23 Pay	Est 23	PE 23-RW15003	14,503.15
		BANNER BANK	\$	14,503.15
ACH	ECONOMIC ALTERNATIVE RP1-8/23 Monthly Wa		102734	883.33
		ECONOMIC ALTERNATIVE	S INC \$	883.33
ACH	YELLOW JACKET DRILL EN23041-7/23 Pay Es		PE 3-EN23041	189,050.00
		YELLOW JACKET DRILLI	NG SERVICE\$	189,050.00
ACH	DR MARISSA INC 7/23 Team Building/	Coaching	202307	6,733.84
		DR MARISSA INC	\$	6,733.84
ACH	GARNEY PACIFIC INC EN17006.00-7/23 Pay	Est 3	PE 3-EN17006	994,857.37
		GARNEY PACIFIC INC	\$	994,857.37
ACH	SO CALIF EDISON HckryDm-7/8-8/6 1345 JrpBsn-7/8-8/6 1345 MntclLS-7/11-8/8 34 BnaBsn-7/8-8/6 1401 SnSvn5PmpStn-6/28-7 PhilLS-7/8-8/6 1818 ElyBsn-7/8-8/6 1665	0 Jurupa Palmetto-Phila 7 Whittram Ped /30 13785 Banyan Phila St	8000257085 7/ 8000401711 7/ 8000031789 7/ 8004504662 7/ 8004022929 7/ 8000031143 7/ 8000057558 7/	12,208.02 2,216.89 34.94 4,275.83 10,639.11
ACH	SOLAR STAR CALIFORN			
AUI	RP1-7/1-7/31 2450 P	hila St	INV-000121	27,710.28
		SOLAR STAR CALIFORNI	A V LLC \$	27,710.28
ACH	AQUA BEN CORPORATIO RP1-23,000lb Hydrof RP1-4,600lb Hydrofl	loc 750A	46641 46640	38,269.13 7,303.69
		AQUA BEN CORPORATION	\$	45,572.78
ACH	HARRINGTON INDUSTRI 3/4" REGULATOR PRES Warehouse Parts		012M6047 012M6026	1,843.76 790.50

	: ZFIR TREASURER /01/2023 ~ 08/31/202		ies Agency	Page Date	24 09/12/202
Check	Payee / Description				Amoun
		HARRINGTON INDUSTRIA	L PLASTICS\$		2,634.26
ACH	JCI JONES CHEMICALS CCWRF-4,501 HYPOCHLOR RP1-4,873 HYPOCHLOR CCWRF-4,135 HYPOCHLOR RP1-4,939 HYPOCHLOR RP5-1,926 HYPOCHLOR RP1-4,774 HYPOCHLOR CCWRF-4,881 HYPOCHLOR RP5-4,804 HYPOCHLOR RP1-4,871 HYPOCHLOR RP1-4,871 HYPOCHLOR RP1-4,917 HYPOCHLOR RP4-4,945 HYPOCHLOR RP1-4,875 HYPOCHLOR RP4-4,907 HYPOCHLOR	ORITE SOLUTION ITE SOLUTION ORITE SOLUTION ITE SOLUTION ITE SOLUTION ITE SOLUTION ORITE SOLUTION ITE SOLUTION, ITE SOLUTION RITE SOLUTION	921232 921352 921453 921226 921229 921116 921130 921452 921446 921240 921230 921239 921572 921556		7,996.03 8,656.88 7,345.83 8,774.14 3,421.54 8,481.01 8,671.10 8,534.31 8,653.33 8,735.05 8,784.79 8,660.44 8,717.29 8,660.44
		JCI JONES CHEMICALS	INC \$		114,092.18
ACH	SANTA ANA WATERSHED FY23-24 Basin Mntr	Prgm Task Force Contr			
		SANTA ANA WATERSHED	\$ 		29,071.05
ACH	UNDERGROUND SERVICE 2022 Dig Safe Board	ALERT/SC CA Regulatory Costs UNDERGROUND SERVICE			159.56 159.56
7 CILI	WEGE YALLEY MOGOLIT		ALLERI/SC S		
ACH	WEST VALLEY MOSQUI 7/23 Vector Control		2864		1,032.24
		WEST VALLEY MOSQUIT	O AND \$		1,032.24
ACH	AIRGAS USA LLC RP1-37.6 Gal Propan RP1-78.6 & 11.6 Gal RP1-64.30 Gal Propa	s propane Ind Bulk	9141247805 9141295256 9140827520		176.24 422.79 301.38
		AIRGAS USA LLC	\$		900.41
ACH	GRAINGER INC FIRE HOSE NOZZLE,CO Brcakcet, Nozzle,Ho	NSTANT ON,BRASS se, Boots , Mask	9793471062 9811517805		858.63 591.01
		GRAINGER INC	\$		1,449.64
ACH	CAROLLO ENGINEERS 4600003017 Prof Srv 4600002324 Prof Srv EN11039 Prof Srvs 7	s 7/1-7/31/23	FB40138 FB39971 FB39621		1,985.50 364.50 22,089.50
		CAROLLO ENGINEERS	\$		24,439.50
ACH	WESTERN WATER WORKS FLG CPLG ADAPTER an		1137062-00		1,001.91

Report For 08	: ZFIR TREASURER /01/2023 ~ 08/31/202	Inland Empire Utiliti 3 Treasurer Report	ies Agency	r] I	Page 25 Date 09/12/202
Check	Payee / Description				Amour
		WESTERN WATER WORKS	SUPPLY CO	\$	1,001.91
ACH	PARSONS WATER & INF EN19001 & EN19006 P	RASTRUCTURE rof Srvs 2/25-5/26/23	2306A835		668,122.63
		PARSONS WATER & INFRA	ASTRUCTURE	E\$	668,122.63
ACH	TRUSSELL TECHNOLOGI EN19001 Prof Srvs 7		000000923	30	5,507.50
		TRUSSELL TECHNOLOGIES	S INC	\$	5,507.50
ACH	INSIDE PLANTS INC Aug-2023 Monthly M 50% Deposit-Holiday	AINT. Decorations In HQA&B	95592 95890		777.00 1,619.70
		INSIDE PLANTS INC		\$	2,396.7
ACH	NATIONAL CONSTRUCTI REGULAR UNIT - RENT	ON RENTALS AL 8/4-8/31/23	7100486		572.7
		NATIONAL CONSTRUCTION	N RENTALS	\$	572.7
ACH	Credit For ORIG OE Credit For ORIG OE	# 55314426-00 # 55314426-00 # 55317194-00 ORDER # 46064627 ORDER 55295986-00	55318425- 55318426-	-00 -00 -00	1,238.73 186.53 130.60 153.53 116.63 263.00
		RSD		\$	388.3
ACH	PEST OPTIONS INC Weed Control Service	e AUg.	431209		4,500.3
		PEST OPTIONS INC		\$	4,500.3
ACH	PFM ASSET MANAGEMEN 7/1-7/31 Investment		13848869		7,584.1
		PFM ASSET MANAGEMENT	LLC	\$	7,584.1
ACH	CRB SECURITY SOLUTI Annual Camera Clean		19829		4,390.0
		CRB SECURITY SOLUTION	NS	\$	4,390.0
ACH	JB'S POOLS & PONDS 8/23 Pond Maint Svo		236676080	00	1,194.8
		JB'S POOLS & PONDS I	NC	\$	1,194.8
ACH	YORK RISK SERVICES 7/23-9/23 W/C Adm F		400000146	6038	7,279.0
		YORK RISK SERVICES G	ROUP INC	\$	7,279.0
ACH	BIG SKY ELECTRIC IN	IC			

Report For 08	: ZFIR_TREASURER /01/2023 ~ 08/31/2023	Inland Empire Utilit: 3 Treasurer Report	ies Agency	26 09/12/202
Check	Payee / Description			Amoun
	EN23124-7/23 Pay Est	: 1	PE 1-EN23124	570.00
		BIG SKY ELECTRIC INC	\$	 570.00
ACH	GHD INC	T/2 0/10/02	200 0025155	C 20C 7F
	4600002557 Prof Srvs		380-0037175	 6,206.75
		GHD INC	\$	6,206.75
ACH	EUROFINS EATON ANALY 6/15 Monthly Dioxins		3800027933	2,000.00
	7/12 Water Suitably		3800028098	 200.00
		EUROFINS EATON ANALY	FICAL LLC \$	2,200.00
ACH	CALIFORNIA WATER TEC RP1-41,240 Ferric C		44607	7,686.80
	PhilLS-43,940 Ferric	c Chloride	44593	8,249.56
	RP1-43,940 Ferric Ch	nloride	44596	 8,289.21
		CALIFORNIA WATER TECH	HNOLOGIES \$	24,225.57
ACH	GSE CONSTRUCTION CON		PE 1-EN23111	36,100.00
	EN23111-7/23 Pay Est			
		GSE CONSTRUCTION COM	PANY INC \$	36,100.00
ACH	FERREIRA COASTAL COI RW15004-Ret Rls 2-Pa		RW15004-RET R	 42,778.30
		FERREIRA COASTAL CON	STRUCTION \$	42,778.30
ACH	SUPERIOR ELECTRIC MONOR New Toshiba Motor	OTOR SERVIC	133212	3,686.40
		SUPERIOR ELECTRIC MO	TOR SERVIC\$	 3,686.40
ACH	MANAGED MOBILE INC 8/8 Vehicle Mainten 8/10 Vehicle Mainten Service Call and Re 8/8 Vehicle Maint S	nance/Service #1203 epairs	IN00-0272437 IN00-0272459 IN00-0271659 IN00-0272390	391.05 463.55 546.56 996.56
		MANAGED MOBILE INC	\$	 2,397.72
ACH	PRIORITY BUILDING S. Janitorial Services	ERVICES LLC for July 2023 RP-5 T	88889	1,489.03
		PRIORITY BUILDING SE	RVICES LLC\$	 1,489.03
ACH	UNITED LABORATORIES BIO-ACCEL,LIBERATOR	INC BACTERIAL TREAMNT	INV384225	10,032.19
		UNITED LABORATORIES	INC \$	 10,032.19
ACH	MWH CONSTRUCTORS IN EN19001 Prof Srvs 7		23-30505777.1	4,205.00
	THIT DOOR LIGHT DIVE !	/ / /		•

For 08	$/01/20\overline{2}3$ \sim 08/31/202	Inland Empire Utilit 3 Treasurer Report		Page 27 Date 09/12/202
Check	Payee / Description	1		Amoun
ACH	KEARNS & WEST 7/23 Prof Svcs		025398	146.25
		KEARNS & WEST	\$	146.25
ACH	THE SOLIS GROUP RW15003.06 Prof Srv	rs 7/1-7/31/23	11188	2,967.00
		THE SOLIS GROUP	\$	2,967.00
ACH	CALIFORNIA HEALTH & RP1-Scott Carbon Cy	SAFETY INC vlinder and Valve Asse	e 23-236CALB	16,052.28
		CALIFORNIA HEALTH &	SAFETY INC\$	16,052.28
ACH	AMERICAN PRINTING & Gloves, Beanies	PROMOTIONS	11024	14,583.55
		AMERICAN PRINTING &	PROMOTIONS\$	14,583.55
ACH	INLAND EMPIRE WINDU MM PIPE	JSTRIAL CO	048386 01	140.51
		INLAND EMPIRE WINDUS	STRIAL CO \$	140.51
ACH	LIBERTY LANDSCAPING All-August Monthly		118798	19,088.00
		LIBERTY LANDSCAPING	INC \$	19,088.00
ACH	CASAMAR GROUP LLC EN19001/19006-5/1-5	5/31 Prof Svcs	13564-A	12,352.14
		CASAMAR GROUP LLC	\$	12,352.14
ACH	HUNT ORTMANN PALFFY 7/23 Prof Svcs	NIEVES	101448	1,333.75
		HUNT ORTMANN PALFFY	NIEVES \$	1,333.75
ACH	THE ROVISYS COMPANY Project Management,	Document Reporting	85882	1,990.00
		THE ROVISYS COMPANY	\$	1,990.00
ACH	SO CALIF EDISON VctrBsn-7/19-8/16 1 MntclBsn-7/14-8/13		8004604345 8, 8000092569 7,	
		SO CALIF EDISON	\$	180.25
ACH	SO CALIF GAS MntBldg/Whs 7/19-8, RP4-7/18-8/16 12813		11726008 8/23 10605111 8/23	
		SO CALIF GAS	\$	84.56
ACH	IEUA EMPLOYEES' ASS		·	

Report: For 08/	ZFIR TREASURER /01/2023 ~ 08/31/2023	Inland Empire Utilit Treasurer Report	ies Agency	Page Date	28 09/12/2023
Check	Payee / Description				Amount
	P/R 17 8/25/23 Emplo	oyee Ded	HR 0118300		171.00
		IEUA EMPLOYEES' ASSO	CIATION \$		171.00
ACH	IEUA SUPERVISORS UNI		HR 0118300		352.50
	P/R 17 8/25/23 Emplo	jyee ded ieua supervisors uni			352.50
ACH	IEUA GENERAL EMPLOYE				
ACH	P/R 17 8/25/23 Emplo		HR 0118300		1,006.60
		IEUA GENERAL EMPLOYI	EES ASSOCIA\$		1,006.60
ACH	INLAND EMPIRE UNITED P/R 17 8/25/23 Emplo		HR 0118300		21.00
		INLAND EMPIRE UNITE	WAY \$		21.00
ACH	IEUA PROFESSIONAL EMP/R 17 8/25/23 Emplo		HR 0118300		756.00
		IEUA PROFESSIONAL E	MPLOYEES AS\$		756.00
ACH	WEX HEALTH INC P/R 17 8/25/23 Cafet	ceria Plan	HR 0118300		4,796.08
		WEX HEALTH INC	\$		4,796.08
ACH	CITY EMPLOYEES ASSOC P/R 17 8/25/23 Emplo		HR 0118300		300.00
		CITY EMPLOYEES ASSO	CIATES \$		300.00
ACH	CAMACHO, MICHAEL 8/9-8/11 CASA Annual	L Conference Camacho	, 8/9-8/11 CASA		1,107.69
		CAMACHO, MICHAEL	\$		1,107.69
ACH	BREIG, ANNA Reim Monthly Health	Prem	HEALTH PREM		132.25
		BREIG, ANNA	\$		132.25
ACH	LICHTI, ALICE Reim Monthly Health	Prem	HEALTH PREM		132.25
		LICHTI, ALICE	\$		132.25
ACH	NOWAK, THEO T Reim Monthly Health	Prem	HEALTH PREM		397.06
		NOWAK, THEO T	\$		397.06
ACH	DYKSTRA, BETTY Reim Monthly Health	Prem	HEALTH PREM		132.25

Report For 08	: ZFIR TREASURER /01/2023 ~ 08/31/2023	Inland Empire Utilit 3 Treasurer Report	ies Agency	Page 29 Date 09/12/202
Check	Payee / Description			Amoun
ACH	MUELLER, CAROLYN Reim Monthly Health	Prem MUELLER, CAROLYN	HEALTH PREM	132.25 132.25
ACH	CANADA, ANGELA Reim Monthly Health	Prem CANADA, ANGELA	HEALTH PREM	132.25 132.25
ACH	CUPERSMITH, LEIZAR Reim Monthly Health	Prem CUPERSMITH, LEIZAR	HEALTH PREM	132.25 132.25
ACH	DELGADO-ORAMAS JR, Reim Monthly Health		HEALTH PREM	283.25 283.25
ACH	GRANGER, BRANDON Reim Monthly Health	Prem GRANGER, BRANDON	HEALTH PREM	137.02 137.02
ACH	WEBB, DANNY C Reim Monthly Health	Prem WEBB, DANNY C	HEALTH PREM	151.00 151.00
ACH	HUMPHREYS, DEBORAH Reim Monthly Health		HEALTH PREM	141.63 141.63
ACH	MOUAT, FREDERICK W Reim Monthly Health		HEALTH PREM	141.63 141.63
ACH	MORGAN, GARTH W Reim Monthly Health	Prem MORGAN, GARTH W	HEALTH PREM	151.00 151.00
ACH	MAZUR, JOHN Reim Monthly Health	Prem MAZUR, JOHN	HEALTH PREM	518.95 518.95
ACH	HAMILTON, MARIA Reim Monthly Health	Prem HAMILTON, MARIA	HEALTH PREM	151.00 151.00
ACH	FISHER, JAY Reim Monthly Health	Prem FISHER, JAY	HEALTH PREM	151.00

Report For 08	: ZFIR TREASURER /01/2023 ~ 08/31/2023	Inland Empire Utilit: 3 Treasurer Report	ies Agency	Page 30 Date 09/12/2023
Check	Payee / Description			Amount
ACH	DIETZ, JUDY Reim Monthly Health	Prem DIETZ, JUDY	HEALTH PREM	151.00 151.00
ACH	PETERSEN, KENNETH Reim Monthly Health	Prem PETERSEN, KENNETH	HEALTH PREM	132.25 132.25
ACH	TRAUTERMAN, HELEN Reim Monthly Health	Prem TRAUTERMAN, HELEN	HEALTH PREM	132.25 132.25
ACH	TIEGS, KATHLEEN Reim Monthly Health	Prem TIEGS, KATHLEEN	HEALTH PREM	415.50 415.50
ACH	DIGGS, GEORGE Reim Monthly Health	Prem DIGGS, GEORGE	HEALTH PREM	406.28 406.28
ACH	RODRIGUEZ, LOUIS Reim Monthly Health	Prem RODRIGUEZ, LOUIS	HEALTH PREM	141.63 141.63
ACH	VARBEL, VAN Reim Monthly Health	Prem VARBEL, VAN	HEALTH PREM	283.25 283.25
ACH	CLIFTON, NEIL Reim Monthly Health	Prem CLIFTON, NEIL	HEALTH PREM	283.25 283.25
ACH	WELLMAN, JOHN THOMAS Reim Monthly Health		HEALTH PREM	283.25 283.25
ACH	TROXEL, WYATT Reim Monthly Health	Prem TROXEL, WYATT	HEALTH PREM	132.25 132.25
ACH	CORLEY, WILLIAM Reim Monthly Health	Prem CORLEY, WILLIAM	HEALTH PREM	283.25 283.25
ACH	LESNIAKOWSKI, NORBE Reim Monthly Health		HEALTH PREM	123.03

Report For 08	: ZFIR TREASURER /01/2023 ~ 08/31/2023	Inland Empire Utilit 3 Treasurer Report	ies Ager	cy	Page 31 Date 09/12/202
Check	Payee / Description				Amoun
		LESNIAKOWSKI, NORBER	T	\$	123.03
ACH	VER STEEG, ALLEN J Reim Monthly Health	Prem	HEALTH	PREM	137.02
		VER STEEG, ALLEN J		\$	137.02
ACH	HACKNEY, GARY Reim Monthly Health	Prem	HEALTH	PREM	283.25
		HACKNEY, GARY		\$	283.25
ACH	TOL, HAROLD Reim Monthly Health	Prem	HEALTH	PREM	132.25
		TOL, HAROLD		\$	132.25
ACH	BANKSTON, GARY Reim Monthly Health	Prem	HEALTH	PREM	132.25
		BANKSTON, GARY		\$	132.25
ACH	ATWATER, RICHARD Reim Monthly Health	Prem	HEALTH	PREM	151.00
		ATWATER, RICHARD		\$	151.00
ACH	ANDERSON, JOHN L Reim Monthly Health	Prem	HEALTH	PREM	415.50
		ANDERSON, JOHN L		\$	415.50
ACH	SANTA CRUZ, JACQUELY Reim Monthly Health		HEALTH	PREM	745.34
		SANTA CRUZ, JACQUELY	ZN .	\$	745.34
ACH	SOPICKI, LEO Reim Monthly Health	Prem	HEALTH	PREM	274.03
		SOPICKI, LEO		\$	274.03
ACH	GOSE, ROSEMARY Reim Monthly Health	Prem	HEALTH	PREM	151.00
		GOSE, ROSEMARY		\$	151.00
ACH	KEHL, BARRETT Reim Monthly Health	Prem	HEALTH	PREM	151.00
		KEHL, BARRETT		\$	151.00
ACH	RITCHIE, JANN Reim Monthly Health	Prem	HEALTH	PREM	151.00
		RITCHIE, JANN		\$	151.00
ACH	LONG, ROCKWELL DEE Reim Monthly Health	Prem	HEALTH	PREM	367.95

Report For 08	: ZFIR TREASURER /01/2023 ~ 08/31/2023	Inland Empire Utilit 3 Treasurer Report	ies Agency	Page 32 Date 09/12/202
Check	Payee / Description			Amoun
		LONG, ROCKWELL DEE	\$	367.95
ACH	FATTAHI, MIR Reim Monthly Health	Prem	HEALTH PREM	151.00
		FATTAHI, MIR	\$	151.00
ACH	VERGARA, FLORENTINO Reim Monthly Health	Prem	HEALTH PREM	283.25
		VERGARA, FLORENTINO	\$	283.25
ACH	WALL, DAVID Reim Monthly Health	Prem	HEALTH PREM	141.63
		WALL, DAVID	\$	141.63
ACH	CHUNG, MICHAEL Reim Monthly Health	Prem	HEALTH PREM	141.63
		CHUNG, MICHAEL	\$	141.63
ACH	BLASINGAME, MARY Reim Monthly Health	Prem	HEALTH PREM	132.25
		BLASINGAME, MARY	\$	132.25
ACH	ANDERSON, KENNETH Reim Monthly Health	Prem	HEALTH PREM	141.63
		ANDERSON, KENNETH	\$	141.63
ACH	POLACEK, KEVIN Reim Monthly Health	Prem	HEALTH PREM	283.25
		POLACEK, KEVIN	\$	283.25
ACH	ELROD, SONDRA Reim Monthly Health	Prem	HEALTH PREM	141.63
		ELROD, SONDRA	\$	141.63
ACH	HOAK, JAMES Reim Monthly Health	Prem	HEALTH PREM	151.00
		HOAK, JAMES	\$	151.00
ACH	CLEVELAND, JAMES Reim Monthly Health	Prem	HEALTH PREM	151.00
		CLEVELAND, JAMES	\$	151.00
ACH	LANGNER, CAMERON Reim Monthly Health	Prem	HEALTH PREM	132.2
		LANGNER, CAMERON	\$	132.2
ACH	HOOSHMAND, RAY			

Report For 08	Page 33 Date 09/12/2023			
Check	Payee / Description			Amount
	Reim Monthly Health	Prem	HEALTH PREM	151.00
		HOOSHMAND, RAY	\$	151.00
ACH	POOLE, PHILLIP	Drom	HEALTH PREM	226.32
	Reim Monthly Health	POOLE, PHILLIP	S	226.32
ACH	ADAMS, BARBARA	POOLE, PHILLIP	ب	220.32
ACH	Reim Monthly Health	Prem	HEALTH PREM	137.02
		ADAMS, BARBARA	\$	137.02
ACH	VANDERPOOL, LARRY Reim Monthly Health	Prem	HEALTH PREM	123.03
	real Policity Industri	VANDERPOOL, LARRY	\$	123.03
ACH	AMBROSE, JEFFREY		7	
	Reim Monthly Health	Prem	HEALTH PREM	283.25
		AMBROSE, JEFFREY	\$	283.25
ACH	MERRILL, DIANE Reim Monthly Health	Prem	HEALTH PREM	577.72
		MERRILL, DIANE	\$	577.72
ACH	HOUSER, RODERICK A		·	
	Reim Monthly Health	Prem	HEALTH PREM	714.73
		HOUSER, RODERICK A	\$	714.73
ACH	HUSS, KERRY Reim Monthly Health	Prem	HEALTH PREM	1,004.43
	-	HUSS, KERRY	\$	1,004.43
ACH	BINGHAM, GREGG			
	Reim Monthly Health		HEALTH PREM	132.25
		BINGHAM, GREGG	\$	132.25
ACH	CHARLES, DAVID Reim Monthly Health	Prem	HEALTH PREM	151.00
		CHARLES, DAVID	\$	151.00
ACH	ALVARADO, ROSEMARY	_		120.05
	Reim Monthly Health		HEALTH PREM	132.25
		ALVARADO, ROSEMARY	\$	132.25
ACH	BARELA, GEORGE Reim Monthly Health	Prem	HEALTH PREM	151.00
		BARELA, GEORGE	\$	151.00

Report For 08	: ZFIR TREASURER /01/2023 ~ 08/31/2023	Inland Empire Utilit 3 Treasurer Report	lies Agency	Page 34 Date 09/12/202
Check	Payee / Description			Amoun
ACH	FETZER, ROBERT Reim Monthly Health	Prem FETZER, ROBERT	HEALTH PREM	754.64 754.64
ACH	ROOS, JAMES Reim Monthly Health	Prem ROOS, JAMES	HEALTH PREM	367.95 367.95
ACH	MULLANEY, JOHN Reim Monthly Health	Prem MULLANEY, JOHN	HEALTH PREM	377.32 377.32
ACH	VALENZUELA, DANIEL Reim Monthly Health	Prem VALENZUELA, DANIEL	HEALTH PREM	603.64 603.64
ACH	PACE, BRIAN Reim Monthly Health	Prem PACE, BRIAN	HEALTH PREM	426.72 426.72
ACH	KING, JOSEPH Reim Monthly Health	Prem KING, JOSEPH	HEALTH PREM	151.00 151.00
ACH	VILLALOBOS, HECTOR Reim Monthly Health	Prem VILLALOBOS, HECTOR	HEALTH PREM	226.32 226.32
ACH	PENMAN, DAVID Reim Monthly Health	Prem PENMAN, DAVID	HEALTH PREM	603.64 603.64
ACH	ANGIER, RICHARD Reim Monthly Health	Prem ANGIER, RICHARD	HEALTH PREM	603.64
ACH	MERRILL, DEBORAH Reim Monthly Health	Prem MERRILL, DEBORAH	HEALTH PREM	141.63 141.63
ACH	O'DEA, KRISTINE Reim Monthly Health	Prem O'DEA, KRISTINE	HEALTH PREM	141.63
ACH	OAKDEN, LISA Reim Monthly Health	Prem OAKDEN, LISA	HEALTH PREM	754.64 754.64

Report: ZFIR TREASURER Inland Empire Utilities Agency For 08/01/2023 ~ 08/31/2023 Treasurer Report				Page 35 Date 09/12/2023
Check	Payee / Description			Amount
ACH	LAUGHLIN, JOHN Reim Monthly Health	Prem LAUGHLIN, JOHN	HEALTH PREM	151.00 151.00
ACH	HUGHBANKS, ROGER Reim Monthly Health	Prem HUGHBANKS, ROGER	HEALTH PREM	226.32 226.32
ACH	SPENDLOVE, DANNY Reim Monthly Health	Prem SPENDLOVE, DANNY	HEALTH PREM	141.63 141.63
ACH	HOULIHAN, JESSE Reim Monthly Health	Prem HOULIHAN, JESSE	HEALTH PREM	367.95 367.95
ACH	HERNANDEZ, DELIA Reim Monthly Health	Prem HERNANDEZ, DELIA	HEALTH PREM	226.32 226.32
ACH	GUARDIANO, GARY Reim Monthly Health	Prem GUARDIANO, GARY	HEALTH PREM	141.63 141.63
ACH	BARRER, SATURNINO Reim Monthly Health	Prem BARRER, SATURNINO	HEALTH PREM	377.32 377.32
ACH	LACEY, STEVEN Reim Monthly Health	Prem LACEY, STEVEN	HEALTH PREM	830.03 830.03
ACH	REED, RANDALL Reim Monthly Health	Prem REED, RANDALL	HEALTH PREM	754.64 754.64
ACH	RAMIREZ, REBECCA Reim Monthly Health	Prem RAMIREZ, REBECCA	HEALTH PREM	377.32 377.32
ACH	RAZAK, HALLA Reim Monthly Health	Prem RAZAK, HALLA	HEALTH PREM	151.00 151.00
ACH	OSBORN, CINDY L Reim Monthly Health	Prem	HEALTH PREM	377.32

Report For 08	: ZFIR TREASURER /01/2023 ~ 08/31/2023	Inland Empire Utilit 3 Treasurer Report	ies Agency	Page 36 Date 09/12/202
Check	Payee / Description			Amoun
		OSBORN, CINDY L	\$	377.32
ACH	FESTA, GARY Reim Monthly Health	Prem	HEALTH PREM	305.87
		FESTA, GARY	\$	305.87
ACH	DELGADO, FLOR MARIA Reim Monthly Health	Prem	HEALTH PREM	151.00
		DELGADO, FLOR MARIA	\$	151.00
ACH	GROENVELD, NELLETJE Reim Monthly Health	Prem	HEALTH PREM	226.32
		GROENVELD, NELLETJE	\$	226.32
ACH	BATONGMALAQUE, CHARI Reim Monthly Health	LIE L Prem	HEALTH PREM	358.64
		BATONGMALAQUE, CHARL	IE L \$	358.64
ACH	BOBBITT, JOHN Reim Monthly Health	Prem	HEALTH PREM	151.00
		BOBBITT, JOHN	\$	151.00
ACH	NEIGHBORS, CLAUDIA Reim Monthly Health	Prem	HEALTH PREM	141.63
		NEIGHBORS, CLAUDIA	\$	141.63
ACH	CHENG, TINA Y Reim Monthly Health	Prem	HEALTH PREM	132.25
		CHENG, TINA Y	\$	132.25
ACH	JACKSON, PATRICIA M Reim Monthly Health	Prem	HEALTH PREM	141.63
		JACKSON, PATRICIA M	\$	141.63
ACH	GIBSON, CONSTANCE A Reim Monthly Health		HEALTH PREM	151.00
		GIBSON, CONSTANCE A	\$	151.00
ACH	GU, JASON Reim Monthly Health	Prem	HEALTH PREM	141.63
		GU, JASON	\$	141.63
ACH	SCHERCK, JOHN Reim Monthly Health	Prem	HEALTH PREM	378.1
		SCHERCK, JOHN	\$	378.11
ACH	BUCHANAN, JAMES S Reim Monthly Health	Prem	HEALTH PREM	151.00

Report For 08	: ZFIR_TREASURER /01/2023 ~ 08/31/2023	Inland Empire Utilit 3 Treasurer Report	ies Agency	Page 37 Date 09/12/202
Check	Payee / Description	r		Amoun
		BUCHANAN, JAMES S	\$	151.00
ACH	LUCAS, LARRY Reim Monthly Health	Prem	HEALTH PREM	151.00
		LUCAS, LARRY	\$	151.00
ACH	LOPEZ, MARK A Reim Monthly Health	Prem	HEALTH PREM	377.32
		LOPEZ, MARK A	\$	377.32
ACH	SANTA CRUZ, VICTOR Reim Monthly Health	Prem	HEALTH PREM	594.34
		SANTA CRUZ, VICTOR	\$	594.34
ACH	TRAUGOTT, JEFFREY P Reim Monthly Health	Prem	HEALTH PREM	141.63
		TRAUGOTT, JEFFREY P	\$	141.63
ACH	RIVERA, VINCENT J Reim Monthly Health	Prem	HEALTH PREM	283.25
		RIVERA, VINCENT J	\$	283.25
ACH	DOAN, KHANH V Reim Monthly Health	Prem	HEALTH PREM	754.64
		DOAN, KHANH V	\$	754.64
ACH	ARGUELLES, ALEX Reim Monthly Health	Prem	HEALTH PREM	830.03
		ARGUELLES, ALEX	\$	830.03
ACH	PROCTOR, CRAIG Reim Monthly Health	Prem	HEALTH PREM	603.64
		PROCTOR, CRAIG	\$	603.64
ACH	STONE, VICTORIA L Reim Monthly Health	Prem	HEALTH PREM	603.64
		STONE, VICTORIA L	\$	603.64
ACH	KREIMEYER, CARL L Reim Monthly Health	Prem	HEALTH PREM	377.32
		KREIMEYER, CARL L	\$	377.3
ACH	CHAVEZ, NESTOR Reim Monthly Health	Prem	HEALTH PREM	377.3
		CHAVEZ, NESTOR	\$	377.3
ACH	CUNNINGHAM, RICHARD	A		

Check Payee Description Prem HEALTH PREM 141.63 14		: ZFIR TREASURER /01/2023 ~ 08/31/2023		ies Agency	Page 38 Date 09/12/2023
ACH MCCHRISTY, KAREN Reim Monthly Health Prem HEALTH PREM 151.00 MCCHRISTY, KAREN Reim Monthly Health Prem HEALTH PREM 141.63 ACH MCCHRISTY, KAREN Reim Monthly Health Prem HEALTH PREM 141.63 ACH ROSALES, TIMOTEO ROSALES, TIMOTEO P \$ 754.64 ACH ROSALES, TIMOTEO P \$ 754.64 ACH ROSALES, TIMOTEO P \$ 137.02 PELLY, GARY Reim Monthly Health Prem HEALTH PREM 137.02 PELLY, GARY Reim Monthly Health Prem HEALTH PREM 137.02 PELLY, GARY Reim Monthly Health Prem HEALTH PREM 151.00 ACH ROBISON, JOHN ROBISON, JOHN \$ 151.00 ACH REIM Monthly Health Prem HEALTH PREM 283.25 ACH CAKDEN, SCOTT A \$ 603.64 ACH Reim Monthly Health Prem HEALTH PREM 603.64 ACH Reim Monthly Health Prem HEALTH PREM 141.63 ACH HEIN, DAVID J \$ 603.64 ACH WALENCIA, CHRISTINA Reim Monthly Health Prem HEALTH PREM 226.32 ACH VALENCIA, CHRISTINA Reim Monthly Health Prem HEALTH PREM 226.32 ACH FRESQUEZ, ADRIAN Reim Monthly Health Prem HEALTH PREM 377.32 ACH Reim Monthly Reim Monthl	Check	Payee / Description			Amount
ACH Reim Monthly Health Prem HEALTH PREM 151.00 ACH MCCHRISTY, KAREN Reim Monthly Health Prem HEALTH PREM 141.63 ACH Reim Monthly Health Prem HEALTH PREM 141.63 ACH ROSALES, TIMOTEO P Reim Monthly Health Prem HEALTH PREM 754.64 ACH ROSALES, TIMOTEO P \$ 754.64 ACH PELLY, GARY Reim Monthly Health Prem HEALTH PREM 137.02 PELLY, GARY \$ 137.02 ACH ROBISON, JOHN Reim Monthly Health Prem HEALTH PREM 151.00 ACH ROBISON, JOHN Reim Monthly Health Prem HEALTH PREM 151.00 ACH ROBISON, JOHN \$ 151.00 ACH ROBISON, JOHN \$ 151.00 ACH REIM Monthly Health Prem HEALTH PREM 283.25 ACH REIM MONTHLY Health Prem HEALTH PREM 603.64 ACH REIM MONTHLY Health Prem HEALTH PREM 603.64 ACH REIM MONTHLY Health Prem HEALTH PREM 603.64 ACH HEIN, DAVID J REIM MONTHLY Health PREM 141.63 ACH REIM MONTHLY Health Prem HEALTH PREM 226.32 ACH VALENCIA, CHRISTINA REIM MONTHLY Health Prem HEALTH PREM 226.32 ACH FRESQUEZ, ADRIAN \$ 377.32 ACH SARMIENTO, JESSICA REIM MONTHLY Health Prem HEALTH PREM 377.32 ACH SARMIENTO, JESSICA REIM MONTHLY Health PREM 377.32 ACH SARMIENTO, JESSICA REIM MONTHLY Health PREM 377.32 ACH SARMIENTO, JESSICA REIM MONTHLY Health PREM 377.32		Reim Monthly Health	Prem	HEALTH PREM	141.63
Reim Monthly Health Prem HEALTH PREM 151,00			CUNNINGHAM, RICHARD	A \$	141.63
### ACCHRISTY, KAREN Reim Monthly Health Prem HEALTH PREM 141.63 ### ACCHRISTY, KAREN REIM MOCCHRISTY, KAREN REIM MONTHLY Health Prem HEALTH PREM 141.63 ### ACCHRISTY, KAREN \$ 141.63 ### ACCHRISTY, KAREN \$ 141.63 ### ACCHRISTY, KAREN BREIM PREM PREM PREM PREM PREM PREM PELLY, GARY \$ 137.02 ### ACCHRISTY, KAREN BREIM PREM PREM PREM PELLY, GARY \$ 137.02 ### ACCHRISTON, JOHN REIM MONTHLY Health PREM PREM PREM PREM PREM PREM PREM PREM	ACH		Draem		151 00
ACH ROSALES, TIMOTEO P Reim Monthly Health Prem HEALTH PREM 141.63 MCCHRISTY, KAREN \$ 141.63 ACH ROSALES, TIMOTEO P Reim Monthly Health Prem ROSALES, TIMOTEO P \$ 754.64 ACH PELLY, GARY Reim Monthly Health Prem HEALTH PREM 137.02 ACH ROBISON, JOHN Reim Monthly Health Prem HEALTH PREM 151.00 ROBISON, JOHN \$ 151.00 ACH ROBISON, JOHN Reim Monthly Health Prem HEALTH PREM 283.25 ACH ROBISON, JOHN \$ 283.25 ACH Reim Monthly Health Prem HEALTH PREM 603.64 ACH Reim Monthly Health Prem HEALTH PREM 603.64 ACH Reim Monthly Health Prem HEALTH PREM 603.64 ACH HEIN, DAVID J Reim Monthly Health Prem HEALTH PREM 141.63 ACH VALENCIA, CHRISTINA PREM HEALTH PREM 141.63 ACH Reim Monthly Health Prem HEALTH PREM 226.32 ACH Reim Monthly Health Prem HEALTH PREM 226.32 ACH Reim Monthly Health Prem HEALTH PREM 226.32 ACH Reim Monthly Health Prem HEALTH PREM 377.32 ACH SARMIENTO, JESSICA REIM PREM 1377.32		Reim Monthly Health			
Reim Monthly Health Prem HEALTH PREM 141.63 MCCHRISTY, KAREN \$ 141.63 ACH ROSALES, TIMOTEO PREIM Monthly Health Prem HEALTH PREM 754.64 ACH ROBISON, JOHN Reim Monthly Health Prem HEALTH PREM 137.02 ACH ROBISON, JOHN Reim Monthly Health Prem HEALTH PREM 151.00 ROBISON, JOHN \$ 151.00 ACH ROBISON, JOHN \$ 151.00 ACH ROBISON, JOHN \$ 283.25 ACH REIM Monthly Health Prem HEALTH PREM 283.25 ACH REIM Monthly Health Prem HEALTH PREM 603.64 ACH Reim Monthly Health Prem HEALTH PREM 603.64 ACH REIN, DAVID J Reim Monthly Health Prem HEALTH PREM 141.63 ACH VALENCIA, CHRISTINA Prem HEALTH PREM 226.32 ACH Reim Monthly Health Prem HEALTH PREM 226.32 ACH Reim Monthly Health Prem HEALTH PREM 226.32 ACH Reim Monthly Health Prem HEALTH PREM 377.32 ACH SARMIENTO, JESSICA Reim Monthly Health Prem HEALTH PREM 377.32 ACH SARMIENTO, JESSICA Reim Monthly Health Prem HEALTH PREM 377.32 ACH SARMIENTO, JESSICA Reim Monthly Health Prem HEALTH PREM 377.32 ACH SARMIENTO, JESSICA Reim Monthly Health Prem HEALTH PREM 377.32 ACH SARMIENTO, JESSICA Reim Monthly Health Prem HEALTH PREM 377.32 ACH SARMIENTO, JESSICA Reim Monthly Health Prem HEALTH PREM 377.32 ACH SARMIENTO, JESSICA Reim Monthly Health Prem HEALTH PREM 377.32 ACH	7.071	MOCHED TORRY 123 DENI	MYERS, ALAN R	Ş	151.00
ACH ROSALES, TIMOTEO P Reim Monthly Health Prem ROSALES, TIMOTEO P \$ 754.64 ACH PELLY, GARY Reim Monthly Health Prem HEALTH PREM 137.02 ACH ROBISON, JOHN Reim Monthly Health Prem HEALTH PREM 151.00 ACH ROBISON, JOHN ROBISON, JOHN \$ 151.00 ACH REIM MONTHLY Health Prem HEALTH PREM 283.25 ACH REIM MONTHLY Health Prem HEALTH PREM 283.25 ACH REIM MONTHLY Health Prem HEALTH PREM 603.64 ACH REIM MONTHLY Health Prem HEALTH PREM 603.64 ACH HEIN, DAVID J REIM MONTHLY Health Prem HEALTH PREM 141.63 ACH HEIN, DAVID J REIM MONTHLY Health Prem HEALTH PREM 141.63 ACH VALENCIA, CHRISTINA REIM MONTHLY Health Prem HEALTH PREM 226.32 ACH REIM MONTHLY Health Prem HEALTH PREM 377.32 ACH REIM MONTHLY Health Prem HEALTH PREM 377.32 ACH RESQUEZ, ADRIAN REIM MONTHLY Health Prem HEALTH PREM 377.32 ACH SARMIENTO, JESSICA REIM PREM HEALTH PREM 377.32	ACH		Prem	HEALTH PREM	141.63
Reim Monthly Health Prem HEALTH PREM 754.64 ROSALES, TIMOTEO P \$ 754.64 ACH PELLY, GARY Reim Monthly Health Prem HEALTH PREM 137.02 PELLY, GARY \$ 137.02 ACH ROBISON, JOHN Reim Monthly Health Prem HEALTH PREM 151.00 ROBISON, JOHN \$ 151.00 ACH REIM MONTHLY Health Prem HEALTH PREM 283.25 REIM MONTHLY Health Prem HEALTH PREM 283.25 ACH OAKDEN, SCOTT A Reim Monthly Health Prem HEALTH PREM 603.64 ACH Reim Monthly Health Prem HEALTH PREM 603.64 ACH HEIN, DAVID J Reim Monthly Health Prem HEALTH PREM 141.63 ACH VALENCIA, CHRISTINA Reim Monthly Health Prem HEALTH PREM 226.32 ACH FRESQUEZ, ADRIAN REIM MONTHLY Health Prem HEALTH PREM 377.32 ACH SARMIENTO, JESSICA Reim Monthly Health Prem HEALTH PREM 377.32 ACH SARMIENTO, JESSICA Reim Monthly Health Prem HEALTH PREM 377.32 ACH SARMIENTO, JESSICA Reim Monthly Health Prem HEALTH PREM 377.32			MCCHRISTY, KAREN	\$	141.63
ACH PELLY, GARY Reim Monthly Health Prem HEALTH PREM 137.02 PELLY, GARY \$ 137.02 ACH ROBISON, JOHN Reim Monthly Health Prem HEALTH PREM 151.00 ROBISON, JOHN \$ 151.00 ACH REIM MONTHLY Health Prem HEALTH PREM 283.25 DELZER, HARLAN D \$ 283.25 ACH CARLES ACH DELZER, HARLAN D \$ 283.25 ACH CARLES ACH DELZER, HARLAN D \$ 603.64 ACH BEIN, DAVID J Reim Monthly Health Prem HEALTH PREM 603.64 ACH HEIN, DAVID J Reim Monthly Health Prem HEALTH PREM 141.63 ACH Reim Monthly Health Prem HEALTH PREM 226.32 ACH Reim Monthly Health Prem HEALTH PREM 226.32 ACH FRESQUEZ, ADRIAN REIM MONTHLY Health Prem HEALTH PREM 377.32 ACH SARMIENTO, JESSICA REIM MONTHLY HEALTH PREM 377.32 ACH SARMIENTO, JESSICA REIM MONTHLY HEALTH PREM 226.32	ACH	ROSALES, TIMOTEO P Reim Monthly Health	Prem	HEALTH PREM	754.64
Reim Monthly Health Prem HEALTH PREM 137.02			ROSALES, TIMOTEO P	\$	754.64
ACH ROBISON, JOHN Reim Monthly Health Prem HEALTH PREM 151.00 ROBISON, JOHN \$ 151.00 ACH DELZER, HARLAN D Reim Monthly Health Prem HEALTH PREM 283.25 DELZER, HARLAN D DELZER, HARLAN D ACH OAKDEN, SCOTT A Reim Monthly Health Prem HEALTH PREM 603.64 OAKDEN, SCOTT A Reim Monthly Health Prem HEALTH PREM 603.64 ACH HEIN, DAVID J Reim Monthly Health Prem HEALTH PREM 141.63 HEIN, DAVID J \$ 141.63 ACH VALENCIA, CHRISTINA Reim Monthly Health Prem HEALTH PREM 226.32 VALENCIA, CHRISTINA Reim Monthly Health Prem HEALTH PREM 377.32 ACH FRESQUEZ, ADRIAN Reim Monthly Health Prem HEALTH PREM 377.32 ACH SARMIENTO, JESSICA Reim Monthly Health Prem HEALTH PREM 377.32 ACH SARMIENTO, JESSICA Reim Monthly Health Prem HEALTH PREM 377.32	ACH		Prem	HEALTH PREM	137.02
Reim Monthly Health Prem HEALTH PREM 151.00 ROBISON, JOHN \$ 151.00 ACH DELZER, HARLAN D Reim Monthly Health Prem DELZER, HARLAN D S 283.25 ACH OAKDEN, SCOTT A Reim Monthly Health Prem OAKDEN, SCOTT A S 603.64 ACH HEIN, DAVID J Reim Monthly Health Prem HEALTH PREM 141.63 ACH WALENCIA, CHRISTINA Reim Monthly Health Prem HEALTH PREM 226.32 ACH VALENCIA, CHRISTINA Reim Monthly Health Prem HEALTH PREM 226.32 ACH FRESQUEZ, ADRIAN Reim Monthly Health Prem HEALTH PREM 377.32 ACH SARMIENTO, JESSICA Reim Monthly Health Prem HEALTH PREM 377.32			PELLY, GARY	\$	137.02
ACH Reim Monthly Health Prem HEALTH PREM 283.25 ACH OAKDEN, SCOTT A Reim Monthly Health Prem OAKDEN, SCOTT A S 603.64 ACH OAKDEN, SCOTT A Reim Monthly Health Prem OAKDEN, SCOTT A S 603.64 ACH HEIN, DAVID J Reim Monthly Health Prem HEALTH PREM 141.63 ACH VALENCIA, CHRISTINA Reim Monthly Health Prem HEALTH PREM 226.32 ACH VALENCIA, CHRISTINA Reim Monthly Health Prem HEALTH PREM 226.32 ACH FRESQUEZ, ADRIAN Reim Monthly Health Prem HEALTH PREM 377.32 ACH SARMIENTO, JESSICA Reim Monthly Health Prem HEALTH PREM 377.32 ACH SARMIENTO, JESSICA Reim Monthly Health Prem HEALTH PREM 377.32	ACH		Prem	HEALTH PREM	151.00
Reim Monthly Health Prem HEALTH PREM 283.25 DELZER, HARLAN D \$ 283.25 ACH OAKDEN, SCOTT A Reim Monthly Health Prem HEALTH PREM 603.64 OAKDEN, SCOTT A Reim Monthly Health Prem HEALTH PREM 603.64 ACH HEIN, DAVID J Reim Monthly Health Prem HEALTH PREM 141.63 HEIN, DAVID J \$ 141.63 ACH VALENCIA, CHRISTINA Reim Monthly Health Prem HEALTH PREM 226.32 VALENCIA, CHRISTINA \$ 226.32 ACH FRESQUEZ, ADRIAN Reim Monthly Health Prem HEALTH PREM 377.32 FRESQUEZ, ADRIAN \$ 377.32 ACH SARMIENTO, JESSICA Reim Monthly Health Prem HEALTH PREM 226.32			ROBISON, JOHN	\$	151.00
ACH Reim Monthly Health Prem HEALTH PREM 603.64 COAKDEN, SCOTT A \$ 603.64 ACH HEIN, DAVID J Reim Monthly Health Prem HEALTH PREM 141.63 HEIN, DAVID J \$ 141.63 ACH VALENCIA, CHRISTINA Reim Monthly Health Prem HEALTH PREM 226.32 VALENCIA, CHRISTINA \$ 226.32 ACH FRESQUEZ, ADRIAN Reim Monthly Health Prem HEALTH PREM 377.32 ACH FRESQUEZ, ADRIAN PREM HEALTH PREM 377.32 ACH SARMIENTO, JESSICA Reim Monthly Health Prem HEALTH PREM 226.32	ACH		Prem	HEALTH PREM	283.25
Reim Monthly Health Prem HEALTH PREM 603.64 OAKDEN, SCOTT A \$ 603.64 ACH HEIN, DAVID J Reim Monthly Health Prem HEALTH PREM 141.63 HEIN, DAVID J \$ 141.63 ACH VALENCIA, CHRISTINA Reim Monthly Health Prem HEALTH PREM 226.32 VALENCIA, CHRISTINA \$ 226.32 ACH FRESQUEZ, ADRIAN Reim Monthly Health Prem HEALTH PREM 377.32 FRESQUEZ, ADRIAN \$ 377.32 ACH SARMIENTO, JESSICA Reim Monthly Health Prem HEALTH PREM 226.32			DELZER, HARLAN D	\$	283.25
ACH HEIN, DAVID J Reim Monthly Health Prem HEALTH PREM 141.63 ACH VALENCIA, CHRISTINA Reim Monthly Health Prem HEALTH PREM 226.32 VALENCIA, CHRISTINA \$ 226.32 ACH FRESQUEZ, ADRIAN Reim Monthly Health Prem HEALTH PREM 377.32 FRESQUEZ, ADRIAN \$ 377.32 ACH SARMIENTO, JESSICA Reim Monthly Health Prem HEALTH PREM 226.32	ACH		Prem	HEALTH PREM	603.64
Reim Monthly Health Prem HEALTH PREM 141.63 HEIN, DAVID J \$ 141.63 ACH VALENCIA, CHRISTINA Reim Monthly Health Prem HEALTH PREM 226.32 VALENCIA, CHRISTINA \$ 226.32 ACH FRESQUEZ, ADRIAN Reim Monthly Health Prem HEALTH PREM 377.32 FRESQUEZ, ADRIAN \$ 377.32 ACH SARMIENTO, JESSICA Reim Monthly Health Prem HEALTH PREM 226.32			OAKDEN, SCOTT A	\$	603.64
ACH VALENCIA, CHRISTINA Reim Monthly Health Prem HEALTH PREM 226.32 VALENCIA, CHRISTINA \$ 226.32 ACH FRESQUEZ, ADRIAN HEALTH PREM 377.32 FRESQUEZ, ADRIAN \$ 377.32 ACH SARMIENTO, JESSICA Reim Monthly Health Prem HEALTH PREM 226.32	ACH		Prem	HEALTH PREM	141.63
Reim Monthly Health Prem HEALTH PREM 226.32 VALENCIA, CHRISTINA \$ 226.32 ACH FRESQUEZ, ADRIAN Reim Monthly Health Prem HEALTH PREM 377.32 FRESQUEZ, ADRIAN \$ 377.32 ACH SARMIENTO, JESSICA Reim Monthly Health Prem HEALTH PREM 226.32			HEIN, DAVID J	\$	141.63
ACH FRESQUEZ, ADRIAN Reim Monthly Health Prem HEALTH PREM 377.32 FRESQUEZ, ADRIAN \$ 377.32 ACH SARMIENTO, JESSICA Reim Monthly Health Prem HEALTH PREM 226.32	ACH			HEALTH PREM	226.32
Reim Monthly Health Prem HEALTH PREM 377.32 FRESQUEZ, ADRIAN \$ 377.32 ACH SARMIENTO, JESSICA Reim Monthly Health Prem HEALTH PREM 226.32			VALENCIA, CHRISTINA	\$	226.32
ACH SARMIENTO, JESSICA Reim Monthly Health Prem HEALTH PREM 226.32	ACH		Prem	HEALTH PREM	377.32
Reim Monthly Health Prem HEALTH PREM 226.32			FRESQUEZ, ADRIAN	\$	377.32
SARMIENTO, JESSICA \$ 226.32	ACH		Prem	HEALTH PREM	226.32
	9		SARMIENTO, JESSICA	\$	226.32

Report For 08,	: ZFIR_TREASURER /01/2023 ~ 08/31/2023	Inland Empire Utilit: 3 Treasurer Report	ies Agen	ıcy	Page Date	39 09/12/2023
Check	Payee / Description					Amount
ACH	VANBREUKELEN, ALBERT Reim Monthly Health		HEALTH	PREM \$		151.00 151.00
ACH	O'BRIEN, MICHELLE Reim Monthly Health	Prem O'BRIEN, MICHELLE	HEALTH	PREM \$		227.11 227.11
ACH	AVILA, GLORIA Reim Monthly Health	Prem AVILA, GLORIA	HEALTH	PREM \$		226.32 226.32
ACH	MALKANI, SURESH Reim Monthly Health	Prem MALKANI, SURESH	HEALTH	PREM \$		377.32 377.32
ACH	JONES, ALLAN D Reim Monthly Health	Prem JONES, ALLAN D	HEALTH	PREM \$		226.32 226.32
ACH	NORIEGA, MANUAL Reim Monthly Health	Prem NORIEGA, MANUAL	HEALTH	PREM \$		226.32 226.32
ACH	KLING, WANDA Reim Monthly Health	Prem KLING, WANDA	HEALTH	PREM \$		377.32 377.32
ACH	MEDEIROS, SHAWN Reim Monthly Health	Prem MEDEIROS, SHAWN	HEALTH	PREM \$		830.03 830.03
ACH	WITTE, ANGELA Reim Monthly Health	Prem WITTE, ANGELA	HEALTH	PREM \$		141.63 141.63
ACH	MORGAN-PERALES, LISA Reim Monthly Health		HEALTH	PREM \$		226.32 226.32
ACH	DELGADO-ORAMAS III, Reim Monthly Health		HEALTH JOSE M	PREM \$		830.03 830.03
ACH	GLAZIER, JONATHAN Reim Monthly Health	Prem GLAZIER, JONATHAN	HEALTH	PREM \$		151.00 151.00

Report For 08	: ZFIR TREASURER /01/2023 ~ 08/31/2023	Inland Empire Utilit 3 Treasurer Report	ies Agency	Page 40 Date 09/12/2023
Check	Payee / Description			Amount
ACH	REYES, RAYMOND G Reim Monthly Health	Prem REYES, RAYMOND G	HEALTH PREM	226.32 226.32
ACH	SKINNER, JOHN H Reim Monthly Health	Prem SKINNER, JOHN H	HEALTH PREM	981.03 981.03
ACH	ESTRADA, HELEN L Reim Monthly Health	Prem ESTRADA, HELEN L	HEALTH PREM	132.25 132.25
ACH	GADDY, FERRY D Reim Monthly Health	Prem GADDY, FERRY D	HEALTH PREM	137.02 137.02
ACH	SCHLAPKOHL, KATHRYN Reim Monthly Health		HEALTH PREM	151.00 151.00
ACH	ARCHER, WILLIAM Reim Monthly Health	Prem ARCHER, WILLIAM	HEALTH PREM	377.32 377.32
ACH	HAYES, MYRNA Reim Monthly Health	Prem HAYES, MYRNA	HEALTH PREM	132.25 132.25
ACH	HORNE, JACQUELINE Reim Monthly Health	Prem HORNE, JACQUELINE	HEALTH PREM	738.18 738.18
ACH	CALTROL INC Valves	GALEEROL TAIG	CD99185136	786.48
ACH	HARRINGTON INDUSTRIA Valves and bushing Warehouse parts Valve and Ring Credit for Misapplia Credit f/Inv 012M60	SPIGs ed Payments	012M6120	786.48 1,548.01 52.27 877.45 1,038.66- 61.40- 1,377.67
ACH	JCI JONES CHEMICALS RP 2 HYPOCHLORITE S RP1-HYPOCHLORITE SO RP2-1,926 HYPOCHLOR	INC OLUTION, SS150 LUTION, SS150	920046 921682 921231	3,553.00 8,642.67 3,421.54

Report For 08	: ZFIR TREASURER /01/2023 ~ 08/31/2023	Inland Empire Utilit: 3 Treasurer Report	ies Agency	Page Date	41 09/12/2023
Check	Payee / Description				Amount
	CCWRF HYPOCHLORITE SO RP1 HYPOCHLORITE SOI RP5 HYPOCHLORITE SOI RP1 HYPOCHLORITE SOI RP1-4,842 HYPOCHLORI	LUTION, LUTION LUTION,	921809 921785 921804 921810 921892		7,917.86 8,791.90 8,793.68 8,656.88 8,601.81
		JCI JONES CHEMICALS	INC \$		58,379.34
ACH	SOUTHWEST ALARM SERV RP5-9/1 Monitoring S		081536		50.00
		SOUTHWEST ALARM SERV	ICE \$		50.00
ACH	WAXIE SANITARY SUPPI PURELL LTX DISPENSER Supplies Clean & Soft paper Soft Paper, Kleenes		81927676 81926948 81935330 81935422		28.79 2,635.69 56.37 2,097.45
		WAXIE SANITARY SUPPL	У \$		4,818.30
ACH	PETE'S ROAD SERVICE 8/22 Vehicle Service Vehicle Service Call RP4-Service Vaccum C RP2- VEHICLE SERVICE	l F350 #1813 Fruck 2001	23-0695230-00 23-0691968-00 23-0690291-00 23-0692287-00		978.45 730.97 1,312.35 4,971.12
		PETE'S ROAD SERVICE	\$		7,992.89
ACH	GRAINGER INC OIL FILTER, FOR 50-10	00 HP COMPRESSORS	9816715941		1,356.64
		GRAINGER INC	\$		1,356.64
ACH	FLUID COMPONENTS IN 7/29 Flowmeter Inspe		1153852		10,917.04
		FLUID COMPONENTS INT	ERNATIONAL\$		10,917.04
ACH	CHINO BASIN WATER CO Reim CBWCD Water Fer Crawford, K-8/22/23		CBWCD WATER C		2,500.00
		CHINO BASIN WATER CO	NSERVATION\$		2,550.00
ACH	AMERICAN COMPRESSOR AIR FILTER	CO	230649-P		81.03
		AMERICAN COMPRESSOR	CO \$		81.03
ACH	LOCKMASTERS USA IN Master Keys Padlock		1058579		1,148.27
		LOCKMASTERS USA INC	\$		1,148.27
ACH	LIEBERT CASSIDY WHI 7/23 Legal Svcs 7/23 Legal Svcs 7/23 Legal Svcs	TMORE	247435 247437 247433		613.50 8,362.00 1,751.35

	/01/2023 ~ 08/31/2023 Treasurer Report		Date	09/12/202
Check ———	Payee / Description			Amour
	LIEBERT CASSIDY WH	ITMORE \$		10,726.85
ACH	BOOT BARN INC Safety Shoe Purchase-Navarrete,O	INV0029145	4	225.00
	BOOT BARN INC	\$		225.00
ACH	BOOT BARN INC Safety Shoe Purchase-Matus,R Safety Shoe Purchase-Munoz,H Safety Shoe Purchase-Heredia,J	INV0029145 INV0029145 INV0029145	5	225.00 225.00 225.00
	BOOT BARN INC	ې 		675.00
ACH	OLSON REMCHO LLP PROF SRVS 7/23	740172		341.00
	OLSON REMCHO LLP	\$		341.00
ACH	HACH COMPANY Ryton Salt Bridge, Kynar Desiccant cartridge TU5300/TU5400sc Ta	13693945 x 13693950		418.69 8,461.4
	HACH COMPANY	\$		8,880.1
ACH	INLAND EMPIRE MAGAZINE Sept. 2023 Issue	INV51463		750.00
	INLAND EMPIRE MAGA	ZINE \$	-	750.00
ACH	O S T S INC Resource Conservation & Recovery Act	60545		1,350.00
	OSTS INC	\$		1,350.00
ACH	ROBERT HALF MANAGEMENT RESOURC Samore, John 08/18/2023	62468291		507.5
	ROBERT HALF MANAGE	MENT RESOURC\$	-	507.5
ACH	CS-AMSCO Valves 6" Packing Set,6" PEF Valve	18785 18839		8,156.95 2,043.8°
	CS-AMSCO	\$		10,200.8
ACH	SHI INTERNATIONAL CORP Microsoft 365 07/15-08/14/23 Infosec IQ Enterprise - Renewal Falcon Platforms and Mgmt Window Platform	B17275152 B17219056 B17247737 B17273441		24,926.2 8,755.2 15,062.2 283.2
	SHI INTERNATIONAL	CORP \$		49,026.9
ACH	GEI CONSULTANTS INC PL19005-7/23 Prof Svcs	3136984		45,987.5
	GEI CONSULTANTS IN	IC \$		45,987.5

Report For 08	: ZFIR TREASURER /01/2023 ~ 08/31/202	Inland Empire Utilit: 3 Treasurer Report	ies Agency	Page 43 Date 09/12/2023
Check	Payee / Description			Amoun
ACH	U S BANK *4246044555646425 8	/23	5564 6425 8/2	311,649.50
		U S BANK	\$	311,649.50
ACH	CALIFORNIA STRATEGI 7/23 Consulting Svc		072327	7,500.00
		CALIFORNIA STRATEGIE	S LLC \$	7,500.00
ACH	DAVID WHEELER'S PES ALL-7/26 Pest Contr ALL-Pest Control Se	ol Svcs	68017 67981	524.00 524.00
		DAVID WHEELER'S PEST	CONTROL I\$	1,048.00
ACH	UPS PROTECTION INC Run Communications	Card	2308019	1,337.67
		UPS PROTECTION INC	\$	1,337.67
ACH	ELECTRO-CHEMICAL DE Warehouse Parts Sensor and Electro		76112 76166	10,428.60 2,889.11
		ELECTRO-CHEMICAL DEV	ICES INC \$	13,317.71
ACH	AUTOZONE PARTS INC 66520 DISP NITRILE		5618064153	217.39
		AUTOZONE PARTS INC	\$	217.39
ACH	ATKINSON, ANDELSON, 7/2023 INVESTIGATIO	LOYA, N	689142	36,438.50
		ATKINSON, ANDELSON,	LOYA, \$	36,438.50
ACH	CALIFORNIA WATER TE RP-1 Ferric Chlorid	CHNOLOGIES le Solution	44641	8,589.46
		CALIFORNIA WATER TEC	HNOLOGIES \$	8,589.46
ACH	MANAGED MOBILE INC 8/17 Vehicle Mainte	nance/Service Call #1	IN00-0272846	734.16
		MANAGED MOBILE INC	\$	734.16
ACH	MICHAEL BAKER INTER EN23089 Prof Srvs 7		1187586	22,830.50
		MICHAEL BAKER INTERN	ATIONAL IN\$	22,830.50
ACH	AMERICAN OFFICE PRO Printer Diagnostic/		3694	248.78
		AMERICAN OFFICE PROF	ESSIONALS \$	248.78
ACH	COMPLETE PAPERLESS		TOOTOTATIO A	270.

Check	Payee / Description				Amoun
	Laserfische Services	5	3896		24,152.66
		COMPLETE PAPERLESS S	SOLUTIONS I	 _\$	24,152.66
ACH	THE SOLIS GROUP RP-1 Flare Improvement	ents Prof Srvs 7/-7/3	11187		1,000.00
		THE SOLIS GROUP		\$	1,000.00
ACH	LA OPINION 7/31-8/6 Aqua Intel	ligente	28079		1,311.00
		LA OPINION		\$	1,311.00
ACH	CAPO PROJECTS GROUP EN17006 Prof Srvs 7, Disinfection Pump In RW15003 Prof Srvs 7,	/1-7/31/23 mprovements	7272 7271 7276		334.00 501.00 2,465.00
		CAPO PROJECTS GROUP	LLC	\$	3,300.00
ACH	BUCKNAM INFRASTRUCTO 358-07 IEUA RP-1 Sep	URE GROUP I ptic Hauler TO7 Prof	358-07.08	3	1,510.83
		BUCKNAM INFRASTRUCTU	JRE GROUP	[\$	1,510.83
ACH	LIBERTY LANDSCAPING Landscaping-Magnolia	INC a Channel Riparian Ha	119102		1,358.00
		LIBERTY LANDSCAPING	INC	\$	1,358.00
ACH	ERAMOSA INTERNATION EN23000 7/22-8/18/23 EN13016.05 Prof. Sr	AL INC 3 IRP-1 Device Net Re vs. 7/22-08/18/23	US29322 - US28022 -	- 5 - 3	1,438.00
		ERAMOSA INTERNATIONA	AL INC	\$	6,069.75
ACH	ON CALL MECHANICAL Service Call 7/10/2		5117		382.76
		ON CALL MECHANICAL S	SERVICES II	.1\$	382.76
ACH	THE GATE GUY Max Pro 2200 Swing		808		6,530.00
		THE GATE GUY		\$	6,530.00
ACH	ARELLANO ASSOCIATES 7/23 Chino Basin Pro		20155		6,718.5
		ARELLANO ASSOCIATES	LLC	\$	6,718.5
ACH	WILLIAM RAY CONSULT QSM Document Review		2023-28		720.0
	20-1-				
	2.3.1	WILLIAM RAY CONSULT	ING LLC	\$	720.00

	: ZFIR TREASURER /01/2023 ~ 08/31/202	Inland Empire Utilit: 3 Treasurer Report	ies Agency	Page Date	45 09/12/2023
Check	Payee / Description				Amount
	W/E 8/12 Shipping C	harges	2308112926		60.00
		WWEX FRANCHISE HOLDIN	NGS LLC \$		162.92
ACH	RP2MntLnchRm-7/18-8 BrksStBsn-7/14-8/13 MWDTrnt15T-7/17-8/1 MWDTrnt18-7/18-8/15	3707 San Bernardino A /15 16400 El Prado Rd 10661 Silicon Ped 4 12100 Banyan St 13400 Betsy Ross Ct 5 5752 East Ave/475 1	8001015118 8/ 8000094378 7/ 8004147332 8/ 8000136547 8/ 8000207806 8/	,	30.98 4,023.51 6,658.30 38.54 39.87 38.19 204.87
		SO CALIF EDISON	\$ 		11,034.26
ACH	CAMPOS, JESSE MlgReim-7/8 Call Ou MlgReim-8/20 Call O MlgReim-8/14 Call O	ut-Campos,J	MLG 7/8 MLG 8/20 MLG 8/14		20.04 20.04 20.04
		CAMPOS, JESSE	\$		60.12
ACH	HALL, JASMIN ExpRpt_Hall,J-8/9-8	/11 CASA Conference	CASA ANNUAL C	2	1,004.64
		HALL, JASMIN	\$		1,004.64
ACH	WONG, RAELEN MlgReim-8/20-CalPER	S	08/22/23 MLG		40.61
		WONG, RAELEN	\$		40.61
ACH	JAUREGUI, DANIEL MlgReim-8/20 High a	larm call out to RP4	MLG 8/20		53.71
		JAUREGUI, DANIEL	\$		53.71
ACH	POLESKI, THOMAS MlgReim-12/22/22-8/	8/23 Call Out-Poleski	MLG 12/22-8/2	2	105.00
		POLESKI, THOMAS	\$		105.00
ACH	BURKE WILLIAMS & SC 7/23 Prof Svcs	RENSEN LLP	306700		175.00
		BURKE WILLIAMS & SOR	ENSEN LLP \$		175.00
ACH	FISHER SCIENTIFIC SYRINGE FILTER		5381412		749.29
		FISHER SCIENTIFIC	\$		749.29
ACH	HARRINGTON INDUSTRI Brushing and Bug Sc Tape, Pipe Bug scrn.		012M6398 012M6349 012M6430		65.61 642.50 158.39
		HARRINGTON INDUSTRIA	L PLASTICS\$		866.50

Dansast		Inland Empire Ittilia	ing Agences	Dago 46
For 08	: ZFIR TREASURER /01/2023 ~ 08/31/202	Inland Empire Utilit 3 Treasurer Report	les Agency	Page 46 Date 09/12/2023
Check	Payee / Description			Amount
ACH	JCI JONES CHEMICALS RP 4 4913 GL HYPOC CCWRF-4,513 HYPOCHL RP5-4,850 HYPOCHLOR P1- 3954. GL HYPOCH RP 1 HYPOCHLORITE S	HLORITE SOLUTION, ORITE SOLUTION ITE SOLUTION LORITE SOLUTION,	922127 922003 922004 922120 921993	8,727.94 8,017.34 8,616.03 7,042.05 8,699.52
		JCI JONES CHEMICALS	INC \$	41,102.88
ACH	ROYAL INDUSTRIAL SO Warehouse Parts COOLING FAN PKG and 16/2 SHLD 300V PVC Connector/Wire	Strap	6441-1099228 6441-1098609 6441-1099321 6441-1099123	829.16 1,222.87
		ROYAL INDUSTRIAL SOL	UTIONS \$	2,816.21
ACH	Monitoring Sept. 2	Security System	081533	106.00 4,852.00 50.00
		SOUTHWEST ALARM SERV	TICE \$	5,008.00
ACH	WAXIE SANITARY SUPP Purell LTX dispense		81933727	86.36
		WAXIE SANITARY SUPPL	.Y \$	86.36
ACH	WEST VALLEY MOSQUI 7/23 Svcs - Recharg		2865	18,387.73
		WEST VALLEY MOSQUIT	O AND \$	18,387.73
ACH	AIRGAS USA LLC RP1-30.9 Gal Propan RP2-7/31 Cylinder R RP1-9.9 Gal Propane	ental	9141478181 5501333831 9141430029	144.83 39.06 46.40
		AIRGAS USA LLC	\$	230.29
ACH	PETE'S ROAD SERVICE Service for Van 191 Service on Trailer	.8 Lic 1573345	23-0695537-00 23-0692477-00	•
		PETE'S ROAD SERVICE	\$	2,189.00
ACH	METTLER-TOLEDO Full Preventive Mai	ntenance	655216093	676.75
		METTLER-TOLEDO	\$	676.75
ACH	POLYDYNE INC RP1-15,600 Lbs Flos	sperse 30S	1767368	21,613.41
		POLYDYNE INC	\$	21,613.41
ACH	THATCHER COMPANY OF P1- 45340 LB Alumi	CALIFORNIA num Sulfate Solution	2023250111796	6,610.80

	: ZFIR_TREASURER /01/2023 ~ 08/31/2023		ties Agency	47 09/12/2023
Check	Payee / Description			Amount
	Orig Inv 20225010799 P1- 44800.LB Alumina CCWRF 44920 LB Alumina P1- 45220 LB Alumina RP 1 45220 Alumina	um Sulfate Liquid minum Sulfate Liquid um Sulfate	2023250109640 2023250111772 2023250111773 2023250111771 2023250111769	13,781.90- 6,545.62 6,549.56 6,579.62 6,593.30
		THATCHER COMPANY OF	CALIFORNIA\$	 19,097.00
ACH	POWER SYSTEMS SERVIORP4- MB4-1 Main Brea		559552	1,740.00
		POWER SYSTEMS SERVI	CES INC \$	 1,740.00
ACH	RED WING SHOE STORE Safety Shoe Purchase		2023082502355	225.00
		RED WING SHOE STORE	\$	 225.00
ACH	INDUSTRIAL SUPPLY Co		16-1A4	46.52
		INDUSTRIAL SUPPLY C	\$ \$	 46.52
ACH	TOM DODSON & ASSOCI EN19001 Prof Srvs 7		1E-375-3	1,259.60
		TOM DODSON & ASSOCI	ATES \$	1,259.60
ACH	BOOT BARN INC Safety Shoe Purchas Safety Shoe Purchas Safety Shoe Purchas Safety Shoe Purchas	e-Alvarez,K e-Coulombe,M	INV00291457 INV00291458 INV00291462 INV00291459	100.00 225.00 225.00 224.95
		BOOT BARN INC	\$	 774.95
ACH	WESTERN WATER WORKS Clamp Repair Svcs	SUPPLY CO	1136729-00	379.60
		WESTERN WATER WORKS	SUPPLY CO \$	379.60
ACH	KENNEDY/JENKS CONSU 4600002558-7/23 Pro		165720	 41,866.25
		KENNEDY/JENKS CONSU	LTANTS INC \$	41,866.25
ACH	INLAND EMPIRE REGIO Biosolids (RP2) -7/		90035380	 196,103.75
		INLAND EMPIRE REGIO	ONAL \$	196,103.75
ACH	MONTE VISTA WATER D Agncy Spnsrshp 23/2	ISTRICT 4 WEWAC Prgrms	WEWAC 23/24	 1,500.00
		MONTE VISTA WATER I	DISTRICT \$	1,500.00
ACH	CALIFORNIA STRATEGI 8/23 Consulting Svc		082327	 7,500.00

Report For 08,	: ZFIR TREASURER /01/2023 ~ 08/31/2023	Inland Empire Utilit: 3 Treasurer Report	ies Agency		48 09/12/2023
Check	Payee / Description				Amount
		CALIFORNIA STRATEGIES	S LLC \$		7,500.00
ACH	US BANK VOYAGER FLET 6/23 Gasoline F/Ager 8/23 Gasoline F/Ager	ncy Vehicle	869315093232 869315093233		58.40 63.79
		US BANK VOYAGER FLEET	r systems \$		122.19
ACH	GHD INC 4600002557-7/30-8/24	4 Prof Srvs	380-0037510		5,165.93
		GHD INC	\$		5,165.93
ACH	TRICO CORPORATION MLT I Training Cour	se & Testing	218400		16,300.00
		TRICO CORPORATION	\$		16,300.00
ACH	EUROFINS EATON ANALY 7/31 - Dioxins & Fural 7/12-Dioxins & Fural RP-5 DIOXINS 07/13/2 Semi-Annual Cake 07, Semi-Annual Cake 07, Special PTSC 08/08/2	rans ns 2023 /12/2023 /12/2023	3800028684 3800028683 3800029347 3800028998 3800028997 3800029804		500.00 1,500.00 500.00 25.00 25.00 10.00
		EUROFINS EATON ANALY	TICAL LLC \$		2,560.00
ACH	EPI-USE LABS LLC Pay Recon & Var Mon	itor Annual Maint Fee	INV_US8072		2,140.06
		EPI-USE LABS LLC	\$		2,140.06
ACH	FRONTIER TECHNOLOGY Cisco Catalyst	, LLC	2278131		8,465.60
		FRONTIER TECHNOLOGY,	LLC \$		8,465.60
ACH	CALIFORNIA WATER TE PhilLS-39,800 Lbs F		44643		7,382.48
		CALIFORNIA WATER TEC	HNOLOGIES \$		7,382.48
ACH	SUPERIOR ELECTRIC M G.E. Motor 125HP, 5 ToshibaVariable Fre	O5RPM,	133052 133435		4,064.75 10,265.77
		SUPERIOR ELECTRIC MO	TOR SERVIC\$		14,330.52
ACH	MICHAEL BAKER INTER EN0000000163 Prof S		1185792	-	3,525.00
		MICHAEL BAKER INTERN	ATIONAL IN\$		3,525.00
ACH	CAPO PROJECTS GROUP EN11039 Prof Srvs 7	LLC /1-7/31/23	7274		501.00
		CAPO PROJECTS GROUP	LLC \$		501.00

Report For 08	: ZFIR TREASURER /01/2023 ~ 08/31/202	Inland Empire Utilit 3 Treasurer Report	ies Agency	Page 49 Date 09/12/202
	Payee / Description			Amoun
ACH	DENISE GONZALES 9/20 Chair Massages	- Benefit Fair DENISE GONZALES	0920213	710.00 710.00
ACH	INLAND EMPIRE WINDU Strut Clamp, SS Nip Nipples, Tape Cplg Air Valves	ple, Thrd VB, Thr 90	048756 01 048761 01	562.15 334.69 14,185.70 15,082.54
ACH	ON CALL MECHANICAL Service Call 07/18		5167 SERVICES INS	1,598.07 1,598.07
ACH	INFINITE CONTROL SY August 2023 Monthly	STEMS INC	5491	2,960.00
ACH	HARKEY COMPLIANCE Designated Operator	Inspection HARKEY COMPLIANCE	1971	200.00
ACH	BRIDGEWATER CONSULT 7/23 Prof Coaching		5770	1,200.00
ACH	WWEX FRANCHISE HOLD W/E 7/26 Shipping C W/E 8/23 Shipping C	INGS LLC harges	2307210182 2308163728	2,767.05 134.29
ACH	WQI Wastewater Review -	WWEX FRANCHISE HOLDI Grade III 08/15-08/1 WQI	<u> </u>	7,000.00 7,000.00
ACH	MORGAN STANLEY INST FinAdm-3Q23 Investm	' INV ADVISO ent Consulting Servic MORGAN STANLEY INST		7,500.00 7,500.00
ACH	SO CALIF EDISON 1630EPmpStn-7/18-8/ 930RsvrPrjct-7/24-8 MWDCB11-7/19-8/16 1 1630WPmpStn-7/27-8/ 8thStBsn-7/27-8/24 SnSvnRW-7/25-8/22 6	9/21 2950 Galloping Hi .0498 Banyan St '24 1530 6th St 1180 8th St	8000414223 8/ 1 8001775817 8/ 8013383903 8/ 8004881955 8/ 8000035339 8/ 8000141055 8/	20.41 2 37.64 4 16,288.49 4 111.34
		SO CALIF EDISON	\$	72,603.66
ACH	MP2 ENERGY NE LLC	SO CALIF EDISON	\$	72,603

Report For 08,	: ZFIR TREASURER /01/2023 ~ 08/31/2023	Inland Empire Utiliti 3 Treasurer Report	les Agency	50 09/12/2023
Check	Payee / Description			Amount
	RP2-7/23 Power Usage	e	2044 7/23	24,946.85
		MP2 ENERGY NE LLC	\$	 24,946.85
ACH	BENEFIT COORDINATOR: 8/23 LTD, Agency Pd 1	S CORPORATI Life,Employee Pd Life	13239	17,085.27
		BENEFIT COORDINATORS	CORPORATI\$	 17,085.27
ACH	IEUA GENERAL EMPLOY Refund Overpayment (EES ASSOCIA of Monthly Dues-6/23	GU REFUND JZ1	50.00
		IEUA GENERAL EMPLOYEI	ES ASSOCIA\$	 50.00
ACH	COLONIAL LIFE & ACC 8/23 Disability, Car	IDENT INSUR ncer , Universal Term	7274194090171	229.57
		COLONIAL LIFE & ACCI	DENT INSUR\$	229.57
ACH	BENEFIT COORDINATOR 8/23 Agency Dental		B09PN9	21,778.50
		BENEFIT COORDINATORS	CORPORATI\$	21,778.50
ACH	ELIE, STEVE Reim Urban Water In	stitute 8/23-8/24	URBAN WATER I	1,116.05
		ELIE, STEVE	\$	1,116.05
ACH	HALL, JASMIN Reim Urban Water In	stitute 8/23-8/25	URBAN WATER I	946.28
		HALL, JASMIN	\$	946.28
ACH	ACEVES, MANUEL MlgReim-8/25 Call O	ut	MLG 8/25	37.73
		ACEVES, MANUEL	\$	37.73
ACH	DAY, KRISTINE Education Reim-7/3-	/26 Mktg Strtg	ED REIM MKTG	 1,247.39
		DAY, KRISTINE	\$	1,247.39
ACH	CRAWFORD, KATELYN MlgReim-8/22 CBWCD-	Crawford,K	MLG 8/22	 11.79
		CRAWFORD, KATELYN	\$	11.79
ACH	VIZCARRA, MICHELLE MlgReim 8/29 Meetin	g-Vizcarra,M	MLG 8/29	 79.39
		VIZCARRA, MICHELLE	\$	79.39
ACH	EMPOWER RETIREMENT P/R 16 8/11 Deferre P/R 16 8/11/23 Defe	d Comp rred Comp	081123 HR 0118200	601.36 106,158.67
		EMPOWER RETIREMENT	\$	 105,557.31

Report For 08	: ZFIR TREASURER Inland Empire Utilit /01/2023 ~ 08/31/2023 Treasurer Report	cies A	gency	Page Date	51 09/12/2023
Check	Payee / Description				Amount
ACH	EMPOWER RETIREMENT P/R 17 8/25 Deferred Comp P/R 17 8/25/2023 Deferred Comp	0825 HR		1	601.36 L05,813.31
	EMPOWER RETIREMENT		\$	1	106,414.67

Grand Total Payment Amount: \$ 19,108,636.91

Attachment 2D

Vendor Wires (excludes Payroll)

Report: ZFIR TREASURER Inland Empire Utilities Agency Page 1
For 08/01/2023 ~ 08/31/2023 Treasurer Report Date 09/12/2023

Check Payee / Description Amount

CHECK	rayee / Description				Pallouic
Wire	CAEATFA				
	RP-5 Project- Semi-	Annual Progress Repo	ADMIN	FEE PRO	1,714.17
		CAEATFA		\$	1,714.17
Wire	STATE BOARD OF EQUA 6/23 Sales Tax Depo		23784	561 6/23	28,326.00
		STATE BOARD OF EQUAL	IZATIO	N \$	28,326.00
Wire	STATE DISBURSEMENT P/R 16 8/11/23	UNIT	HR	0118200	1,633.03
		STATE DISBURSEMENT U	NIT	\$	1,633.03
Wire	STATE DISBURSEMENT P/R 17 8/25/23	UNIT	HR	0118300	1,633.03
		STATE DISBURSEMENT U	NIT	\$	1,633.03
Wire	INTERNAL REVENUE SE P/R DIR 08 8/11/23		HR	0118100	3,143.43
		INTERNAL REVENUE SER	RVICE	\$	3,143.43
Wire	INTERNAL REVENUE SE P/R 16 8/11/23 Taxe		HR	0118200	402,044.27
		INTERNAL REVENUE SER	RVICE	\$	402,044.27
Wire	INTERNAL REVENUE SE P/R 17 8/25/23 Taxe		HR	0118300	413,181.40
		INTERNAL REVENUE SER	RVICE	\$	413,181.40
Wire	EMPLOYMENT DEVELOPM P/R 16 8/11/23 Taxe P/R 16 8/11/23 Taxe	s	HR HR		13,429.73 70,748.64
		EMPLOYMENT DEVELOPME	ENT DEP	ARTM\$	84,178.37
Wire	EMPLOYMENT DEVELOPM P/R DIR 08 8/11/23		HR	0118100	386.83
		EMPLOYMENT DEVELOPME	ENT DEP	ARTM\$	386.83
Wire	EMPLOYMENT DEVELOPM P/R 17 8/25/23 Taxe P/R 17 8/25/23 Taxe	s	HR HR		13,388.72 74,442.02
		EMPLOYMENT DEVELOPME	ENT DEP	ARTM\$	87,830.74
Wire	PUBLIC EMPLOYEES REP/R 15 7/28 Emp (erP/R 15 7/28 Emp eeP/R 15 7/28/23 Defe	(2) PERS Cont	P/R 1 P/R 1 HR	5 7/28 A 5 7/28 A 0117300	10.02- 9.95- 250,741.93
		PUBLIC EMPLOYEES RET	TIREMEN	T SY\$	250,721.96

Report For 08	: ZFIR TREASURER Inland Empire Ut: /01/2023 ~ 08/31/2023 Treasurer Repo	ilities Agency rt	Page 2 Date 09/12/2023
Check	Payee / Description		Amount
Wire	PUBLIC EMPLOYEES RETIREMENT SY P/R 16 8/11 Emp ee (2) PERS Cont P/R 16 8/11/23 Deferred Comp P/R 16 8/11 Emp (er)	P/R 16 8/11 A HR 0118200 P/R 16 8/11 A	2.23- 248,512.65 0.27
	PUBLIC EMPLOYEES	RETIREMENT SY\$	248,510.69

Grand Total Payment Amount: \$ 1,523,303.92

Attachment 2E

Payroll-Net Pay-Directors

INLAND EMPIRE UTILITIES AGENCY

Ratification of Board of Directors

Payroll for August 11 ,2023 Presented at Board Meeting on October 18, 2023

DIRECTOR NAME	GROSS PAYROLL	NET PAYROLL
Jasmin Hall	\$2,113.57	\$1,017.01
Marco A. Tule	\$3,698.06	\$863.59
Michael Camacho	\$9,002.06	\$4,897.53
Steven J. Elie	\$5,882.06	\$2,076.49
Paul Hofer	\$0.00	\$0.00
TOTALS	\$20,695.75	\$8,854.62

	Count	Amount
TOTAL EFTS PROCESSED	4	\$8,854.62
TOTAL CHECKS PROCESSED	0	\$0.00
CHECK NUMBERS USED	N	/A

DIRECTOR PAYSHEET IEUA/MWD SAWPA (alternate) 1 of 2

MICHAEL CAMACHO EMPLOYEE NO.: 1140

ACCOUNT NO.: 10200-120100-100000-501010

JULY 2023

DATE	TYPE OF MEETING	ATTENDANCE	TOTAL COMPENSATION
7/3/2023	IEUA-Meeting w/ CVWD Director Jim Curatalo (In- Person)	Yes	\$312.00
7/5/2023	IEUA-Meeting w/ CVWD Director Jim Curatalo (In- Person)	Yes	\$312.00
7/6/2023	IEUA- Joint Inland and Orange County Caucus Meeting (In-Person)	Yes	\$312.00
7/6/2023	MWD - Meeting with GM Hagekhalil and Gonzalo Barriga re Desert Housing Projects (In-Person)	Yes (MWD)	\$312.00
7/10/2023	MWD - Committee Meetings (In-person)	Yes (MWD)	\$312.00
7/11/2023	MWD - Committee Meetings (In-person)	Yes (MWD)	\$312.00
7/12/2023	IEUA – IEUA Community & Legslative Affairs Committee (In-Person)	Yes	\$312.00
7/12/2023	MWD - Apprenticeship Completion Ceremony (In- Person)	Yes (MWD)	\$312.00
7/14/2023	MWD - Board Vice Chair Meeting meeting via Zoom	Yes (MWD)	\$312.00
7/14/2023	MWD - Ad Hoc Committee on Facilities Naming via Zoom	Yes (MWD same day)	\$0.00
7/18/2023	MWD - Ad Hoc Committee on State Audit via Zoom	Yes (MWD)	\$312.00
7/18/2023	MWD - Subcommittee on Public Affairs Engagement Planning Meeting via Zoom	Yes (MWD same day)	\$0.00
7/19/2023	IEUA – CBRFA Commission Meeting (In-Person)	Yes (same day)	\$0.00
7/19/2023	IEUA — IEUA Board Meeting (In-Person)	Yes	\$312.00
7/20/2023	IEUA – Paths to Leadership: AAPI Perspectives In the Water/Wastewater Sector (In-Person)	Yes	\$312.00
7/24/2023	MWD - Meeting w/Chair Ortega re Board appointment	Yes (MWD)	\$312.00
7/25/2023	MWD - Committee Meetings (In-person)	Yes (MWD)	\$312.00

DIRECTOR PAYSHEET IEUA/MWD SAWPA (alternate) 2 of 2

7/26/2023	IEUA – IEUA Employee Appreciation Summer Celebration (In-Person)	Yes	\$312.00
7/27/2023	IEUA - Women in Water IE Event (In-Person)	Yes	\$312.00
7/27/2023	MWD - Meeting w/Kelli Shope, MWD Asst Ethics Officer via phone conference	Yes (MWD)	\$312.00
7/28/2023	IEUA - RP-5 Tour w/Santa Ana Regional Water Board (In-Person)	Yes	\$312.00
7/31/2023	MWD - MWD AdHoc Committee re Investigation Status Update via Zoom	Yes (MWD)	\$312.00
7/31/2023	IEUA - Meeting with CBWCD GM Liz Skrzat and GM Deshmukh (In-Person)	Yes	\$312.00

Director's Signature

Michael Camacho, Director

Approved by: Shivaji Deshmukh

String Deshmulk

10 MWD / 10 IEUA

TOTAL REIMBURSEMENT \$6,240.00
TOTAL MEETINGS ATTENDED 23
TOTAL MEETINGS PAID 20

NOTE:

IEUA/MWD/IERCA

Up to 10 days of service per month per Ordinance No. 113, plus an additional 10 day of service per month for MWD meetings at \$312.00 (eff. 05/14/23). IEUA pays both primary and alternate for attendance.

SAWPA

Up to 10 days of service per month per Ordinance No. 113 (i.e., \$62.00 – difference between SAWPA (\$250.00 and Agency meetings \$312.00 (eff. 5/14/23). SAWPA pays both primary and alternate for attendance, including mileage.

DIRECTOR PAYSHEET IEUA/CBWM/CBWB/CDA Regional Policy Cte (alternate) 1 of 2

STEVEN J. ELIE

EMPLOYEE NO.: 1175

ACCOUNT NO.: 10200-120100-100000-501010

JULY 2023

DATE	TYPE OF MEETING	ATTENDANCE	TOTAL COMPENSATION
7/3/2023	IEUA - City of Chino Hills Independence Celebration (In-Person)	Yes	\$312.00
7/6/2023	CDA- Chino Basin Desalter Authority (CDA) Board Meeting (In-Person)	Yes	\$312.00
7/8/2023	IEUA - Assemblymember Freddie Rodriguez Summer BBQ (In-Person)	Yes	\$312.00
7/10/2023	IEUA - Special Audit Committee Meeting (In- Person)	Yes	\$312.00
7/12/2023	IEUA - Community and Legislative Affairs Committee (In-Person)	Yes	\$312.00
7/12/2023	IEUA - NWRI Board of Directors (In-Person)	Yes (same day)	\$0.00
7/14/2023	IEUA -SCWC Executive Committee Meeting via Zoom	Yes	\$312.00
7/19/2023	IEUA - CBRFA Commission Meeting (In-Person)	Yes (same day)	\$0.00
7/19/2023	IEUA - IEUA Board Meeting (In-Person)	Yes	\$312.00
7/19/2023	IEUA - Meeting with GM Deshmukh (In-Person)	Yes (staff)	\$0.00
7/26/2023	IEUA - IEUA Employee Appreciation Summer Celebration	Yes	\$312.00
7/27/2027	IEUA - Chino Valley Chamber of Commerce Business Awards & Recognition Dinner (In-Person)	Yes	\$312.00
7/28/2023	IEUA - SCWC Quarterly Board Meeting	Yes	\$312.00

DIRECTOR PAYSHEET IEUA/CBWM/CBWB/CDA Regional Policy Cte (alternate)

	IEUA - SCWC Quarterly Luncheon - Watershed		
7/28/2023	Moments: Insights Into Colorado River Water	Yes (same day)	\$0.00
	Management		

TOTAL REIMBURSEMENT

\$3,120.00

TOTAL MEETINGS ATTENDED

14

TOTAL MEETINGS PAID

Shing Deshmalk

10

Director's Signature

Steven J. Elie, Vice President

5 1. Eli

Approved by: Shivaji Deshmukh

NOTE:

IEUA

Up to 10 days of service per month per Ordinance No. 113, including MWD meetings at \$312.00 (eff. 05/14/23). IEUA pays both primary and alternate for attendance.

CBWM

Up to 10 days of service per month per Ordinance No. 113, including MWD meetings at \$312.00 (eff. 5/14/23). IEUA pays both primary and alternate for attendance. (i.e., \$187.00 - difference between Watermaster \$125.00 and Agency meetings \$312.00 (eff. 5/14/2023). Chino Basin Watermaster does not compensate an alternate Director unless the alternate Director is attending on behalf of an absent primary Director. In accordance to Ordinance No. 98, Section 1, (i) Attendance at any meeting provided for under Sections 1.b,c,e, and f, shall also include payment to both the primary representative and the alternate representative to said body if they both attend said meeting. Record full amount on timesheet for attendance by alternates.

CDA

Up to 10 days of service per month per Ordinance No. 113, (i.e., \$162.00 - difference between CDA (\$150 and Agency meetings \$312.00) (eff. 5/14/23), including MWD meetings. CDA pays directly to IEUA. Record full amount on timesheet. CDA pays both primary and alternate for attendance.

CBWB

Up to 10 days of service per month per Ordinance No. 113, including MWD meetings at \$312.00 (eff. 5/14/23). (i.e., \$212.00 - difference between CBWB \$100.00 and Agency meetings \$312.00, eff. 5/14/23). CBWB pays directly to IEUA. Record full amount on timesheet.

Regional Policy Committee

Up to 10 days of service per month per Ordinance No. 113, including MWD meetings at \$312.00 (eff. 5/14/23) IEUA pays Regional Policy Committee members (total amount should reflect on timesheet).

IEUA DIRECTOR PAYSHEET IEUA\IERCA\SAWPA 1 of 2

JASMIN A. HALL EMPLOYEE NO.: 1256

ACCOUNT NO.: 10200-120100-100000-501010

JULY 2023

DATE	TYPE OF MEETING	ATTENDANCE	TOTAL COMPENSATION
7/10/2023	IEUA - SCWC Legislative Task Force Meeting via Zoom	Yes	\$312.00
7/17/2023	IEUA - ASBCSD General Membership Meeting & Dinner (In-Person)	Yes	\$312.00
7/18/2023	SAWPA - SAWPA Commission Meeting (In-Person)	Yes	\$62.00
7/18/2023	IEUA - Meeting w/GM Deshmukh via MS Teams	Yes (staff)	\$0.00
7/19/2023	IEUA - CBRFA Commission Meeting (In-Person)	Yes (same day)	\$0.00
7/19/2023	IEUA - IEUA Board Meeting (In-Person)	Yes	\$312.00
7/25/2023	IEUA - Meeting w/GM Deshmukh via MS Teams	Yes (staff)	\$0.00
7/27/2023	IEUA - CASA ACE Workshroup Meeting via Zoom	Yes	\$312.00

TOTAL REIMBURSEMENT	\$1,310.00
TOTAL MEETINGS ATTENDED	8
TOTAL MEETINGS PAID	5

lasmin A. Hall, Director	Approved by: Shivaji Deshmukh, General Manager
Jasmu. a. Hall	Shiringi Deshmulk

NOTE:

IEUA DIRECTOR PAYSHEET IEUA\IERCA\SAWPA 2 of 2

IEUA/IERCA Up to 10 days of service per month per Ordinance No. 113 at \$312.00 (eff. 05/14/23). IEUA pays both primary and
alternate for attendance.
SAWPA
Up to 10 days of service per month per Ordinance No. 113 (i.e., \$62.00 – difference between SAWPA (\$250.00 and Agency meetings \$312.00 (eff. 5/14/23). SAWPA pays both primary and alternate for attendance, including mileage.

DIRECTOR PAYSHEET IEUA/IERCA 1 of 1

PAUL HOFER

EMPLOYEE NO.: 1349

ACCOUNT NO.: 10200-120100-100000-501010

JULY 2023

DATE	TYPE OF MEETING	ATTENDANCE	TOTAL COMPENSATION
7/10/2023	IEUA -Special Audit Committee Meeting (In- Person)	Yes	\$0.00
7/12/2023	IEUA - IEUA Engineering, Operations & Water Resource and Finance & Administration Committee Meetings (In-Person)	Yes	\$0.00
7/19/2023	IEUA - IEUA Board Meeting (In-Person)	Yes	\$0.00
7/19/2023	IEUA - CBRFA Commission Meeting (In-Person)	Yes	\$0.00
7/25/2023	IEUA - Meeting with GM Deshmukh (In-Person)	Yes	\$0.00

TOTAL REIMBURSEMENT \$0.00
TOTAL MEETINGS ATTENDED 5
TOTAL MEETINGS PAID 0

NOTE:

IEUA/IERCA

Up to 10 days of service per month per Ordinance No. 113 at \$312.00 (eff. 05/14/23). IEUA pays both primary and alternate for attendance.

Director Hofer has waived all stipend payments.

Director's Signature

Paul Hofer, Director

Approved by:

Shings Deshmalk

DIRECTOR PAYSHEET IEUA/Regional Policy Cte IERCA/CBWM/CDA (alternate) 1 of 2

MARCO TULE

EMPLOYEE NO.: 1520

ACCOUNT NO.: 10200-120100-100000-501010

JULY 2023

DATE	TYPE OF MEETING	ATTENDANCE	TOTAL COMPENSATION
7/12/2023	IEUA - IEUA Engineering, Operations & Water Resource and Finance & Administration Committee Meetings (In-Person)	Yes	\$312.00
7/17/2023	IEUA - IEUA & City of Ontario Meeting (In-Person)	Yes	\$312.00
7/18/2023	IEUA - Meeting with GM Deshmukh (In Person)	Yes (staff)	\$0.00
7/19/2023	IEUA - CBRFA Commission Meeting (In-Person)	Yes (same day)	\$0.00
7/19/2023	IEUA - IEUA Board Meeting (In-Person)	Yes	\$312.00

TOTAL REIMBURSEMENT

\$936.00

TOTAL MEETINGS ATTENDED

5

TOTAL MEETINGS PAID

3

Marco Tule, President

Director's Signature

Approved by:

Shivaji Deshmukh, General Manager

DIRECTOR PAYSHEET IEUA/Regional Policy Cte IERCA/CBWM/CDA (alternate) 2 of 2

NOTE:

IEUA/IERCA

Up to 10 days of service per month per Ordinance No. 113, with an additional 10 MWD meetings (for the MWD rep) at \$312.00 (eff. 05/14/23). IEUA pays both primary and alternate for attendance.

Regional Policy Committee

Up to 10 days of service per month per Ordinance No. 113, including MWD meetings at \$312.00 (eff. 05/14/23), (total amount should reflect on timesheet).

CDA

Up to 10 days of service per month per Ordinance No. 113, including MWD meetings at \$312.00 (eff. 05/14/23). CDA pays directly to IEUA. Record full amount on timesheet. CDA pays both primary and alternate for attendance

CBWM

Up to 10 days of service per month per Ordinance No. 113, including MWD meetings at \$312.00 (eff. 05/14/23). Chino Basin Watermaster does not compensate an alternate Director unless the alternate Director is attending on behalf of an absent primary Director. In accordance to Ordinance No. 107, Section 1, (i) Attendance at any meeting provided for under Sections 1.b,c,e, and f, shall also include payment to both the primary respreseantive and the alternate representative to said body if they both attend said meeting. Record full amount on timesheet for attendance by alternates.

Attachment 2F

Payroll-Net Pay-Employees

Non-Board Members	PP 16 Checks	PP 16 EFTs	PP 17 Checks	PP 17 EFTs	August
NET PAY TO EE	\$0.00	\$966,350.33	\$0.00	\$980,533.38	\$1,946,883.71

INLAND EMPIRE UTITLIES AGENCY

Payroll for August 11, 2023

Presented at Board Meeting on October 18, 2023

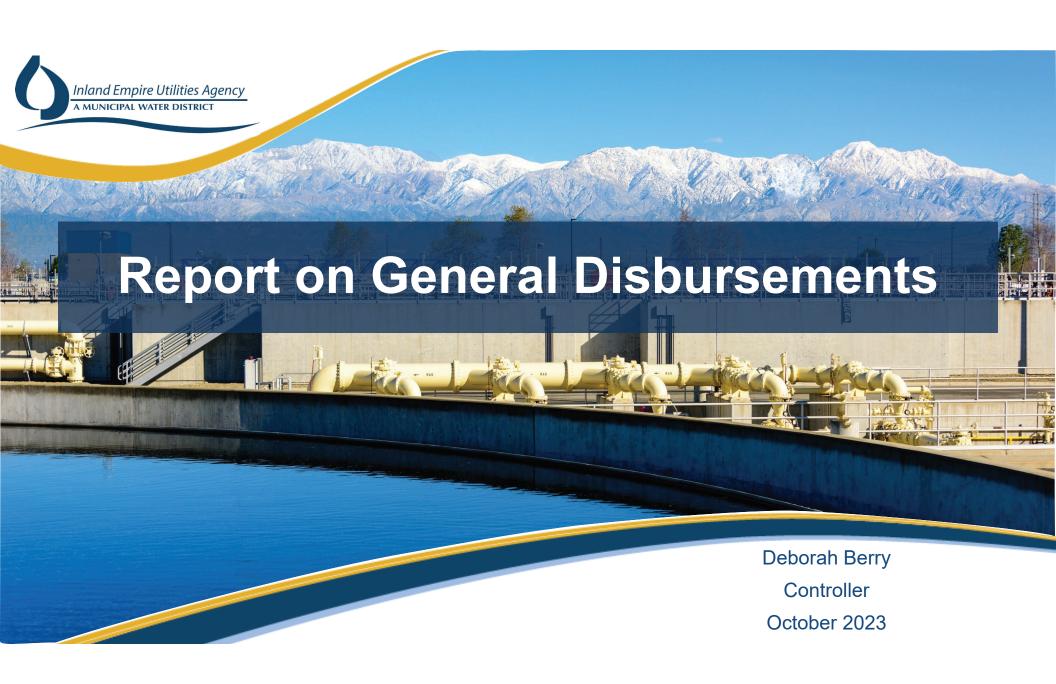
GROSS PAYROLL COSTS			\$1,718,723.51
DEDUCTIONS			(\$752,373.18)
NET PAYROLL			966,350.33
NET PAYROLL BREAKDOWN	CHECKS	EFT	TOTAL
CHECKS USED			
FRANSACTION PROCESSED	0	416	416
AMOUNT	\$0.00	\$966,350.33	\$966,350.33

INLAND EMPIRE UTITLIES AGENCY

Payroll for August 25, 2023

Presented at Board Meeting on October 18, 2023

GROSS PAYROLL COSTS			\$1,743,973.49
DEDUCTIONS			(\$763,440.11)
NET PAYROLL			980,533.38
NET PAYROLL BREAKDOWN	CHECKS	EFT	TOTAL
CHECKS USED			
TRANSACTION PROCESSED	0	417	417
AMOUNT	\$0.00	\$980,533.38	\$980,533.38





Staff's Recommendation

• Approve the total disbursements for the month of August 2023 in the amount of \$23,762,590.39.

The Report on General Disbursements is consistent with *IEUA's Business Goal under Fiscal Responsibility*, specifically safeguarding the Agency's fiscal health to effectively support short-term and long-term needs, while providing the best value for our customers.

CONSENT CALENDAR ITEM

1C



Date: October 18, 2023

To: The Honorable Board of Directors From: Shivaji Deshmukh, General Manager

200

Committee:

Staff Contact: Lisa Dye, Director of Human Resources

Subject: Online Learning Platform Contract Amendment

Executive Summary:

On September 25, 2020, IEUA entered into an agreement with Skillsoft Percipio (Percipio) to provide its online learning platform services to Agency employees. Percipio provides the opportunity for learners to participate in self-paced online courses, virtual live courses and access books and audio books on a wide variety of topics. In addition, Percipio allows Agency employees to set the course of their own learning and development, engaging in these learning opportunities on their own time, at their own pace.

The Agreement was initially amended in September 2022 to provide continuous access of the platform to Agency employees and based on employee engagement and utilization, staff is recommending to amend the agreement term again to allow for services to continue through September 2025.

Staff's Recommendation:

- 1. Amend Contract No. 4600002974 with Skillsoft Percipio in the amount of \$85,360, increasing the total contract amount from \$119,618 to \$204,979, for two additional years, extending the contract through September 2025; and
- 2. Authorize the General Manager to execute the contract amendment, subject to non-substantive changes.

Budget Impact Budgeted (Y/N): Y Amendment (Y/N): Amount for Requested Approval: Account/Project Name:

Fiscal Impact (explain if not budgeted):

Full account coding (internal AP purposes only): - - - Project No.:

Environmental Determination:

Not Applicable

Business Goal:

The online learning platform contract amendment supports the business goal of Workplace Environment: IEUA is committed to providing a dynamic work environment with a highly skilled and dedicated workforce.

Attachments:

Attachment 1 - PowerPoint

Attachment 2 - Amendment No. 2

Board-Rec No.: 23220



Background



1. Overview

2. User Utilization

3. Contract Amendment



Of employees are more likely to stay with their current employer if more upskilling opportunities are provided.

2022 Workplace Learning & Development Trends by Society of Human Resources Management



Skillsoft Percipio

Online learning platform



Self-paced online courses

Business Operations



Virtual live courses





Management



Professional Improvement



Books and audiobooks

Skillsoft Percipio



What would you like to learn today?

I would like to learn about Professional Improvement

focused on All Subjects

Professional Improvement

Browse all of the Professional Improvement subjects below.



Business Communication



Individual Professional Performance



Personal Accountability



Personal Productivity



Self-Discovery



Well-Being



Working and Learning Together From Home

Skillsoft Percipio



Individual Professional Performance

Browse all of the Individual Professional Performance content below.



Adapting to Change

Organizations need to change to remain competitive and vibrant.

Discover how to embrace change in your organization. Everyone in busin...



Administrative Skills

Learn essential skills for effective administration and understanding administrative processes.



Creative Thinking & Brainstorming

Brainstorming is one of the most effective creative thinking techniques. See how to generate innovative thinking to spur new ideas. Here, you...



Critical Thinking

The ability to think critically is more important than ever. Learn tips and strategies to develop this skill. Critical thinking is the ability to think clearly ...



Decision Making

Some decisions are more complicated or critical than others and require a disciplined process. Learn strategies for effective decision making. With s...



Influence & Persuasion

To drive your ideas forward, you need to positively influence and persuade decision makers. Improve your political savvy to maximize impact. An organi...



Managing Up

Managing up can be a real challenge and requires an appreciation for management's perspective. Develop the capability to manage those abov...



Networking & Building Relationships

Building relationships takes time, effort, and mutual interest. Learn to build and nurture your professional networks for success. Most job oppo...

Skillsoft Percipio





COURSE 20m 38s & 215 :

Problem Solving: Defining and Stating the Problem

For most business professionals, solving problems is a major part of their jobs. But what are often seen as problems are really symptoms of deeper challenges. Treating these symptoms may provide temporary relief, but the deeper issues remain. By...

View More V



COURSE 21m6s & 10 1142 :

Big Data Interpretation

Using big data can lead to significant gains for your organization. Managing big data effectively can lead to lower operating costs, better decision making, and innovative new product development. Dealing with big data means utilizing big data...

View More V

O Not Started

Start course

Take test

ic 1615 :



COURSE 18m 50s

Leading by Motivating

Motivation drives people to take action. Without proper motivational leadership, things simply would not get done. As a leader, your capacity for motivating plays a key element in the success of your team and your organization....

View More V

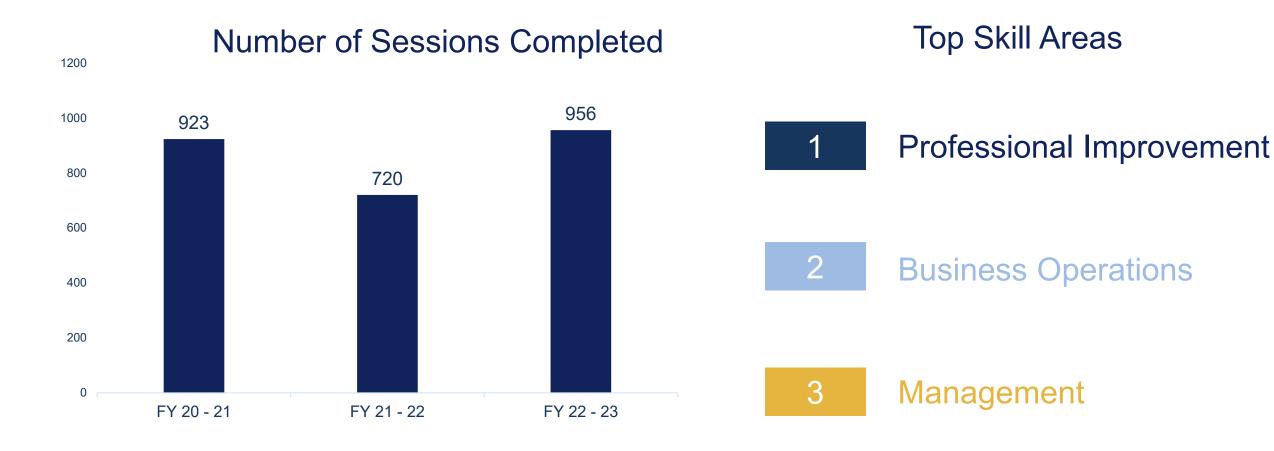
O Not Started

Start course

Take test

User Utilization









Based on Agency employee engagement and utilization, staff is recommending to extend the contract through September 2025.

This will increase the contract from \$119,618 to \$204,979.

Cost Breakdown

Year	Cost	Running Total
1 (initial) 2020 – 2021	\$39,091	\$39,091
2 (initial) 2021 - 2022	\$39,091	\$78,182
3 (current) 2022 - 2023	\$41,437	\$119,618
4 (renewal) 2023 - 2024	\$42,680	\$161,294
5 (renewal) 2024 - 2025	\$42,680	\$204,979

Staff's Recommendation



- 1. Amend contract No. 4600002974 with Skillsoft Percipio in the amount of \$85,360, increasing the total contract amount from \$119,618 to \$204,979, for two additional years, extending the contract through September 2025; and
- 2. Authorize the General Manager to execute the contract amendment, subject to non-substantive changes.



Questions



AMENDMENT NO. 2 TO LETTER AGREEMENT DATED 25 SEPTEMBER 2020 BETWEEN SKILLSOFT (US) LLC AND INLAND EMPIRE UTILITIES AGENCY

This Amendment No. 2 together with any Exhibits attached hereto which are hereby incorporated by reference (the "Amendment No. 2") is effective as of 25 September 2023 (the "Effective Date") by and between Skillsoft (US) LLC ("Skillsoft") and Inland Empire Utilities Agency ("Customer") and issued in accordance with the terms and conditions and made a part of the Letter Agreement between Skillsoft and Customer dated 25 September 2020 (the "Agreement").

WHEREAS, Skillsoft and Customer entered into the Agreement;

WHEREAS, Skillsoft and Customer entered into an Amendment No. 1 dated 25 September 2022 to the Agreement ("Amendment No. 1"); and

NOW, THEREFORE, in consideration of the mutual covenants and agreements hereinafter contained and for other good and valuable consideration, the receipt and sufficiency of which is hereby acknowledged, Skillsoft and Customer agree as follows:

- A. <u>License Term Extension.</u> The parties agree that the License Term of the Agreement is hereby extended by two (2) years ("License Term Extension"). Therefore, the new End Date of the License Term is now 24 September 2025. The parties agree, that upon the expiration of the amended License Term, the parties will negotiate in good faith new terms and conditions for any renewal.
- B. <u>Amendment to Skillsoft Product(s).</u> The parties agree that from the following Skillsoft Products shall be licensed by Customer for the License Term Extension:

SKILLSOFT PRODUCT	AUTHORIZED AUDIENCE
PERCIPIO BUSINESS EXPERT 2.0	310

DEPLOYMENT METHOD: Percipio

C. <u>Amendment No. 2 License Fees and Commitment.</u> Customer's total commitment hereunder is set forth below and is calculated as follows (the "Amendment No. 2 Commitment Fees"). In the event there is a license period less than a 12-month term ("Stub Period"), the 1st annual license fee shall account for the Stub Period and may be prorated based on the length of term. Applicable state and local taxes are not included in the totals below and will be calculated as of the date of the invoice(s) issued hereunder:

YEAR/TERM	COMMITMENT FEES
Y1	USD 42,679.55
Y2	USD 42,679.55
TOTAL	USD 85,359.10

The Amendment No. 2 Commitment Fees stated in the table above are for the License Term Extension set forth herein.

The Amendment No. 2 Commitment Fees shall be invoiced annually in advance and are due and payable as follows: 100% net 30 days from the date of the invoice.

RATIFICATION. The terms and conditions of the Agreement shall govern the use of the Skillsoft Products provided hereunder.

Except as modified above, all other terms and conditions of the Agreement remains effective as is. The authorized representatives of Skillsoft and Customer have executed this Amendment No. 2 signifying their agreement to its contents.

SKILLSOFT (US) LLC	INLAND EMPIRE UTILITIES AGENCY	INLAND EMPIRE UTILITIES AGENCY	
Signature	Signature		
Print Name	Print Name		
Title	Title		
Date	Date		



CUSTOMER INFORMATION EXHIBIT

BILL TO
CONTACT
PHONE
E-MAIL
ADDRESS
CITY
STATE
COUNTRY
ZIP CODE

Inland Empire Utilities Agency
Sheila Esparza
909-993-1828
sesparza@ieua.org
6075 Kimball Ave
Chino
CA
USA
91709

SHIP TO
CONTACT
PHONE
E-MAIL
ADDRESS
CITY
STATE
COUNTRY
ZIP CODE

Inland Empire Utilities Agency
Sheila Esparza
909-993-1828
sesparza@ieua.org
6075 Kimball Ave
Chino
CA
US
91708

CONSENT CALENDAR ITEM

1D



Date: October 18, 2023

To: The Honorable Board of Directors From: Shivaji Deshmukh, General Manager

200

Committee:

Staff Contact: Shivaji Deshmukh, General Manager

Subject: Adopt Resolution No. 2023-10-2 for U.S. Bureau of Reclamation WaterSMART

Drought Response Program: Drought Resiliency Projects for FY 2024 Grant

Application

Executive Summary:

On August 7, 2023, the U.S. Bureau of Reclamation (USBR) released a grant funding opportunity for the USBR WaterSmart Drought Response Program: Drought Resiliency Projects for Fiscal Year 2024. The objective of the funding opportunity is to identify projects that can increase the reliability of water supplies through infrastructure improvements, increase the reliability of water supplies through groundwater recovery, improve water management through decision support tools, modeling, and measurement, and construction of domestic water supply projects for tribes or disadvantaged communities. IEUA is applying for a grant on behalf of the Chino Basin Desalter Authority (CDA) for the Chino II Desalter Groundwater Sustainability Project. This project will provide critical groundwater pumping capacity that will reduce the reliance of this region on imported supply.

One of the application requirements is for the Board of Directors to adopt a resolution authorizing the designated representatives to execute a public assistance agreement and authorize the submittal of all required documents pertaining to the application.

Staff's Recommendation:

Adopt Resolution No. 2023-10-2, authorizing the General Manager or designee to execute the U.S. Bureau of Reclamation WaterSMART Drought Response Assistance Agreement and to submit all required documents to USBR.

Budget Impact Budgeted (Y/N): N Amendment (Y/N): N Amount for Requested Approval: Account/Project Name:

Fiscal Impact (explain if not budgeted):

If awarded the USBR Grant will reimburse a portion of CDA's costs for the construction of a new well. There will be no impact to IEUA's current fiscal year budget.

Full account coding (internal AP purposes only): - - - Project No.:

Prior Board Action:
Not Applicable
Environmental Determination:
Not Applicable
Business Goal:
This action supports the Agency's Business Goals of fiscal responsibility and water reliability.
Attachments
Attachments: Attachment 1 - Resolution No. 2023-10-2
Attachment 1 - Resolution No. 2025-10-2

Board-Rec No.: 23227

RESOLUTION NO. 2023-10-2

RESOLUTION OF THE BOARD OF DIRECTORS OF THE **EMPIRE UTILITIES** AGENCY*, BERNARDINO COUNTY, CALIFORNIA, AUTHORIZING THE INLAND EMPIRE UTILITIES AGENCY TO ENTER INTO A FINANCIAL ASSISTANCE AGREEMENT UNDER THE WATERSMART DROUGHT RESPONSE PROGRAM: DROUGHT RESILIENCY PROJECTS FOR FY 2024 WITH THE U.S. DEPARTMENT OF INTERIOR, BUREAU OF AND RECLAMATION **DESIGNATING** REPRESENTATIVE TO EXECUTE THE FINANCIAL ASSISTANCE AGREEMENT, AND ANY AMENDMENTS **THERETO**

- **BE IT RESOLVED**, that the Inland Empire Utilities Agency* (IEUA) is authorized to enter into a financial assistance agreement under the WaterSMART: Drought Response Program: Drought Resiliency Projects for Fiscal Year 2024 with the U.S. Department of Interior Bureau of Reclamation (USBR) to increase the reliability of water supplies through groundwater recovery on behalf of the Chino Basin Desalter Authority (CDA);
- **BE IT RESOLVED**, that the General Manager has reviewed and supports the application for CDA Project: Chino II Desalter Groundwater Sustainability;
- **BE IT RESOLVED**, that IEUA's Board of Directors authorizes the General Manager, or in his absence, his designees, to execute the financial assistance agreement, any amendments, and any grant-related documents thereto;
- **BE IT RESOLVED**, that CDA has the capacity to provide the amount of funding and/or in-kind contributions specified in the funding plan;
- **BE IT RESOLVED**, that IEUA will work with the USBR to meet established deadlines for entering into a cooperative agreement; and,
- **BE IT FURTHER RESOLVED**, that IEUA's Board of Directors hereby adopts Resolution No. 2023-10-2 on this 18th day of October, 2023.

Marco Tule, President of the Inland Empire Utilities Agency* and of the Board of Directors thereof

Resolution No.	2023-10-2
Page 2 of 3	

ATTEST:

Jasmin A. Hall, Secretary/Treasurer of the Inland Empire Utilities Agency* and of the Board of Directors thereof

^{*} A Municipal Water District

Page 3 of 3	
STATE OF CALIFORNIA COUNTY OF SAN BERNARDINO)) SS)
I, Jasmin A. Hall, Secretary/Treas	surer of the Inland Empire Utilities Agency*, DO
HEREBY CERTIFY that the foregoing R	Resolution No. 2023-10-2 was adopted at a regular
meeting on October 18, 2023 of said Agence	y* by the following vote:
AYES:	
NOES:	
ABSTAIN:	
ABSENT:	
	Jasmin A. Hall Secretary/Treasurer of the Inland Empire Utilities Agency* and of the Board of Directors thereof
(SEAL)	

Resolution No. 2023-10-2

* A Municipal Water District

CONSENT CALENDAR ITEM

1E



Date: October 18, 2023

To: The Honorable Board of Directors From: Shivaji Deshmukh, General Manager

200

Committee:

Staff Contact: Christiana Daisy, Deputy General Manager

Subject: Collectible Work Agreement Amendment for Gas Relocation for the North System

North Trunk Sewer Siphon Replacement Project

Executive Summary:

Due to maintenance issues and insufficient slope, the existing siphon in the North System North Trunk (NSNT) Sewer was experiencing a build-up of solids and odors. The project scope includes installing approximately 3,369 linear feet of 12-inch sewer pipeline along Hellman Avenue in Rancho Cucamonga to provide a long-term solution to odor-related issues. In January 2023, the Board approved a construction contract to Ferreira Construction. During design, a conflict with an existing 2-inch gas pipeline was identified on Hellman Avenue. In October 2021, the Board authorized the General Manager to execute a Collectible Work Agreement (CWA) with SoCal Gas to relocate approximately 1,500 linear feet of the conflicting gas pipeline to facilitate construction of the new sewer. SoCal Gas required the work to be completed by their contractor, and the work was completed in March 2022. The CWA provided an original cost estimate of \$390,156 for the work. During relocation of the gas pipeline, the contractor encountered unanticipated substructure utilities, corroded tie-in locations, modifications to the traffic control, and additional paving. This increased the total cost for the gas pipeline relocation to \$563,028; and therefore, an amendment to the CWA in the amount of \$172,872 is required to complete final payment.

Staff's Recommendation:

- 1. Approve the amendment for the Collectible Work Agreement with SoCal Gas for the gas pipeline relocation in the amount of \$172,872, Project No. EN20064, increasing the agreement amount from \$390,156 to \$563,028 (44% increase); and
- 2. Authorize the General Manager to approve the final payment of the Collectible Work Agreement.

Budget Impact Budgeted (Y/N): Y Amendment (Y/N): N Amount for Requested Approval:

Account/Project Name:

EN20064/NSNT Sewer Siphon Replacement

Fiscal Impact (explain if not budgeted):

The project has an approved FY 2023/24 budget of \$1,510,744 and an approved total project budget of \$4,572,126 in the Non-Reclaimable Wastewater (10500) Fund. This action is covered by the approved budget. The funding sources for the project include: CIP fees and reserves.

Prior Board Action:

On October 21, 2020, the Board of Directors approved the consulting engineering services contract for NSNT Sewer Siphon Replacement, Project No. EN20064, to Michael Baker International in the not-to-exceed amount of \$241,130; On October 20, 2021, the Board of Directors approved the collectible work agreement with the SoCal Gas to relocate an existing 2" gas line in the amount of \$390,156; and on January 18, 2023, the Board of Directors approved a construction contract to Ferreira Construction in the amount of \$2,686,640.

Environmental Determination:

Categorical Exemption

CEQA identifies certain categories of projects as exempt from more detailed environmental review because these categories have been deemed to have no potential for significant impact on the environment. This project qualifies for the Categorical Exemption, Class 3 as defined in Section 15303(d)of the State CEQA Guidelines.

Business Goal:

The NSNT Sewer Siphon Replacement Project is consistent with IEUA's Business Goal of Environmental Stewardship, specifically safeguarding public health and the environment. Staff will control odors at all Agency facilities for the purpose of improving the environment and being a good neighbor to the local community.

Attachments:

Attachment 1 - PowerPoint

Board-Rec No.: 23214

Attachment 1



Location





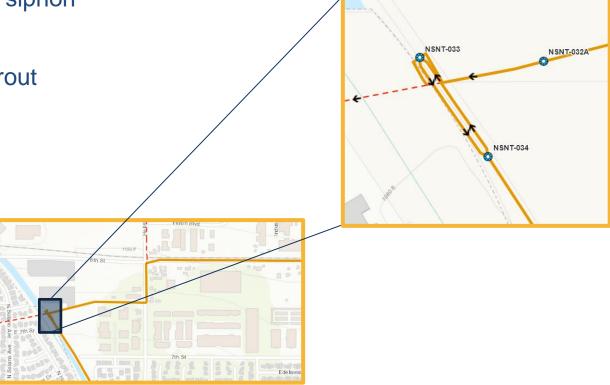


Scope

- Existing siphon maintenance challenges and odor issues
- Installing 3,369 LF of 12" sewer pipeline to replace siphon
- Install 14 manholes
- Existing siphon will be abandoned and filled with grout





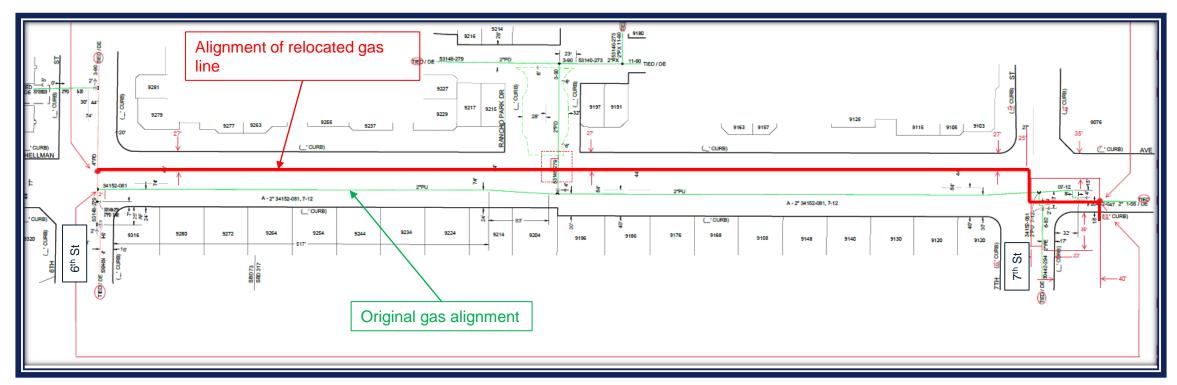


Siphon along the Cucamonga Creek Channel to be abandoned



Gas Pipeline Relocation

- Signed Collectible Work Agreement
- Relocated prior to construction for safety reasons
- Higher costs than original SoCalGas estimate





Project Budget and Schedule

Description	Estimated Cost
Design Services (actual)	\$558,149
Consultant Design Services	\$314,415
IEUA Design Services	\$243,734
Gas Line Relocation	\$563,028
SoCalGas Collectible Work Authorization	\$390,156
Final Invoice for Additional Costs (this action)	\$172,872
Construction Services	\$406,355
Engineering Services During Construction	\$156,355
IEUA Construction Services (~10%)	\$250,000
Construction	\$2,955,240
Construction	\$2,686,640
Contingency (~10%)	\$268,600
Total Project Cost	\$4,482,772
Total Project Budget	\$4,572,126

Project Milestone	Date
Construction	
Construction Contract Award	January 2023
Construction Completion	March 2024



Staff's Recommendation

- 1. Approve the amendment for the Collectible Work Agreement with SoCal Gas for the gas pipeline relocation in the amount of \$172,872, Project No. EN20064, increasing the agreement amount from \$390,156 to \$563,028 (44% increase); and
- 2. Authorize the General Manager to approve the final payment of the Collectible Work Agreement.

The NSNT Sewer Siphon Replacement Project is consistent with IEUA's *Business Goal of Environmental Stewardship*, specifically safeguarding public health and the environment. Staff will control odors at all Agency facilities for the purpose of improving the environment and being a good neighbor to the local community.

ACTION ITEM

2A



Date: October 18, 2023

To: The Honorable Board of Directors From: Shivaji Deshmukh, General Manager

Committee:

Staff Contact: Shivaji Deshmukh, General Manager

Subject: Approval and Execution of New Regional Sewage Service Contract

Executive Summary:

On January 2, 1973, IEUA and the Cities of Chino, Chino Hills, Fontana, Montclair, Ontario, Upland, and Cucamonga Valley Water District (Contracting Agencies) entered into a fifty-year agreement (Contract) for provisions of sewage treatment services within the IEUA service area that expired on January 2, 2023. IEUA and the Contracting Agencies began negotiations on an updated Contract in 2016, but were unable to reach agreement by the expiration date of the original Contract. To establish a governing document for continuation of wastewater treatment & recycled water services to the region, the IEUA Board adopted Ordinances No. 111 & 112 on December 21, 2022. A commitment was made to continue negotiations until April 30, 2023.

Negotiations between IEUA and Sewage Collection Agencies (SCAs) Principals resulted in several drafts exchanged between the groups. A final comprehensive draft Contract incorporating the SCA's feedback and input was submitted to SCAs on August 9, 2023. IEUA requested that all SCA governing bodies approve Contract by September 30, 2023. City of Chino Hills, Cucamonga Valley Water District, City of Fontana, and City of Upland approved the draft Contract. Provisions for wastewater treatment and recycled water services to Cities of Chino, Ontario, and Montclair will continue under Ordinances No. 111 and 112.

Staff's Recommendation:

- 1. Approve the new Regional Sewage Service Contract for the establishment of the provisions governing the collection, treatment, and disposal of sewage to the IEUA Regional Sewage System and preservation of the right of first purchase of recycled water; and
- 2. Authorize the President of the IEUA Board of Directors to execute the new Regional Sewage Service Contract with the City of Chino Hills, Cucamonga Valley Water District, City of Fontana, and City of Upland effective January 2, 2024, subject to non-substantive changes.

Budget Impact Budgeted (Y/N): N Amendment (Y/N): N Amount for Requested Approval: Account/Project Name:

N/A

Fiscal Impact (explain if not budgeted):

None

Full account coding (internal AP purposes only): - - - Project No.:

Prior Board Action:

On August 15, 1972, the IEUA Board entered into the Regional Contract with the Regional Contracting Agencies.

On April 12, 1984, the IEUA Board adopted amendments to the Regional Contract. On October 19, 1994, the IEUA Board adopted amendments to the Regional Contract. On December 21, 2022, the IEUA Board adopted Ordinances No. 111 and No. 112 regarding Regional Sewage Service and Regional Recycled Water Service

Environmental Determination:

Not Applicable

Business Goal:

The approval of the new Regional Sewage Service Contract is consistent with IEUA's Business Goals of Fiscal Responsibility, Business Practices, Wastewater Management, & Water Reliability by providing a governance structure that maintains reasonable service rates that support costs of service, applying the best industry practices to maintain or improve the quality and value of wastewater treatment services to the region, committing to meeting the regional wastewater demands, and preserving the right of first purchase of recycled water.

Attachments:

Attachment 1 - PowerPoint

Attachment 2 - Regional Sewage Service Contract

Board-Rec No.: 23230



Approval and Execution of New Regional Sewage Service Contract



Manager of Environmental Services

October 2023

Region's Original Regional Sewage Service Contract Expired and Ordinances No. 111/112 Were Adopted

- Original Regional Sewage Service Contract effective on January 2, 1973
 - -Contract expired January 2, 2023
 - -Forecasting, planning, and funding for regional sewage system
 - Advisory Regional Committees
- IEUA and the seven Regional Contracting Agencies unable to reach agreement after seven years of negotiations
- Ordinance No. 111 and 112 adopted on December 21, 2022
 - Contract expiration required IEUA to take action to protect all parties' interests
- IEUA and Sewage Collection Agencies (SCAs) continued negotiations after adoption of ordinances



Further Negotiations Culminated in Draft Contract Incorporating SCA's Input

- Contract draft sent to SCAs in April 2023
 - SCA response to draft in May and June 2023
- Final comprehensive draft submitted to SCAs on August 9, 2023
 - Approval at SCA governing bodies requested by September 30, 2023
- City of Chino Hills, Cucamonga Valley Water District, City of Fontana, City of Upland approved the final draft Contract
- City of Chino, City of Ontario, and City of Montclair submitted letter requesting further negotiation & withdrawal of deadline on September 29, 2023



Final Comprehensive Contract Draft Maintains Mutually Beneficial Relationship Between Parties

- IEUA Board's authority and responsibilities are maintained
 - Fiduciary duties (e.g., setting rates and budgets, allocating property taxes)
- Extra-territorial back-tax provision removed
- Preserves Regional Advisory Committees
- Regional Pretreatment Program authority clarified
- Recycled Water Base Entitlement maintained and Santa Ana River (SAR)
 Obligation language clarified from original Contract
 - Monthly Base Entitlement provisions added
 - Fulfillment of SAR Obligation with Recycled Water to be revisited in 10-year timeframe
- Wastewater and Recycled Water Services to Cities of Chino, Ontario, and Montclair will continue under Ordinances No. 111 and 112



Staff's Recommendation

- 1. Approve the new Regional Sewage Service Contract for the establishment of the provisions governing the collection, treatment, and disposal of sewage to the IEUA Regional Sewage System and preservation of the right of first purchase of recycled water; and
- 2. Authorize the President of the IEUA Board of Directors to execute the Regional Sewage Service Contract with the City of Chino Hills, Cucamonga Valley Water District, City of Fontana, and City of Upland, effective January 2, 2024, subject to non-substantive changes.

The approval of the new Regional Sewage Service Contract with the City of Chino Hills, Cucamonga Valley Water District, City of Fontana, and City of Upland is consistent with IEUA's Business Goals of Fiscal Responsibility, Business Practices, Wastewater Management, and Water Reliability by providing a governance structure that maintains reasonable service rates that support costs of service, applying the best industry practices to maintain or improve the quality and value of wastewater treatment services to the public and region, committing to meeting the regional wastewater demands, and preserving the right of first purchase of recycled water



Regional Sewage Service Contract

With Exhibits

Dated _____, 2023

Table of Contents

SECTION 1 - DEFINITIONS
SECTION 2 - RIGHTS AND OBLIGATIONS
SECTION 3 - COMMUNITY SEWER SYSTEMS 8
SECTION 4 - RESERVED8
SECTION 5 - REQUESTS FOR REGIONAL INTERCEPTORS AND WASTEWATER TREATMENT PLANTS
SECTION 6 - REGIONAL SEWERAGE SYSTEM; PROHIBITED DISCHARGES 10
SECTION 7 - REGIONAL PRETREATMENT PROGRAM
SECTION 8 - RESERVED12
SECTION 9 - CAPITAL FINANCING OF REGIONAL SEWERAGE SYSTEM 12
SECTION 10 - FORECASTING AND PLANNING
SECTION 11 - AVAILABILITY OF REGIONAL SYSTEM; IEUA's PEFORMANCE 21
SECTION 12 - EXTRA-TERRITORIAL SEWER SERVICE
SECTION 13 - DELIVERY POINTS: CONNECTION COSTS
SECTION 14 - DETERMINATION OF SEWAGE DELIVERIES: COSTS OF MEASURING EQUIPMENT24
SECTION 15 - CONTROL, PRODUCTION, AND DISPOSITION OF RECYCLED
WATER25
SECTION 16 - RESERVED28
SECTION 17 - SERVICE CHARGES FOR MAINTENANCE AND OPERATION OF
THE REGIONAL SEWERAGE SYSTEM28
SECTION 18 - RESERVED30
SECTION 19 - REGIONAL SEWERAGE SYSTEM BUDGETS
SECTION 20 - BILLING AND PAYMENT OF SERVICE CHARGES32

Table of Contents

(continued)

SECTION 21 - RESERVED	34
SECTION 22 - RESERVED	34
SECTION 23 - GRANTS AND FINANCIAL ASSISTANCE	34
SECTION 24 - REGIONAL POLICY COMMITTEE	35
SECTION 25 - REGIONAL TECHNICAL COMMITTEE	36
SECTION 26 - DISPUTE RESOLUTION	37
SECTION 27 - EFFECTIVE DATE OF CONTRACT	38
SECTION 28 - TERM OF CONTRACT	38
SECTION 29 - RENEWAL	39
SECTION 30 - AUTHORIZATION AND EXECUTION OF SEWAGE SERVI	CE
CONTRACT	40
SECTION 31 - NOTICE	42
SECTION 32 - PARTIAL INVALIDITY	43
SECTION 33 - INCORPORATION OF RECITALS	43
SECTION 34 - COUNTERPARTS	43

RECITALS

- A. WHEREAS, the parties previously entered into that certain Chino Basin Regional Sewage Contract, dated as of January 2, 1973, and amended April 12, 1984 and October 19, 1994; and
- B. WHEREAS, said contract provided an effective term of 50 years and lapsed on January, 2, 2023; and
- C. WHEREAS, the parties wish to enter into a new Regional Sewage Service Contract effective immediately; and

NOW THEREFORE, the parties agree as follows:

SECTION 1 - DEFINITIONS

Unless otherwise required by the context, various terms used in this Contract, including the recitals, shall have the meanings set forth in this section. The singular number includes the plural and the plural the singular.

"<u>Acquire</u>" or "<u>Acquisition</u>" means to acquire or make the acquisition of one or more of the following:

- A. Fee simple title to land.
- B. Any interest in land by deed, easement, lease, sublease, contract or otherwise.
- C. Title to or any interest in any existing facilities located upon land.
- D. Interests or capacity rights in any land or facilities owned by others.

"Capacity Demand" means the volume and strength (i.e., biochemical oxygen demand and suspended solids) of sewage discharged from the Community Sewer System of a Contracting Agency into the Regional Sewerage System.

"Capital Capacity Reimbursement Account" means the accounts established and maintained by the Contracting Agencies and to which are deposited or credited Capital Capacity Reimbursement Payments.

"Capital Capacity Reimbursement Payment" means a deposit or credit made to the Capital Capacity Reimbursement Account of a Contracting Agency for new connections to its Community Sewer System.

"Chino Basin" means that area underlain by the Chino and Cucamonga groundwater basins and that portion of the Claremont Heights groundwater basin within San Bernardino County which groundwater basins are described in Bulletin No. 53 of the California Division of Water Resources, dated March, 1947, and entitled "South Coastal Basin Investigation - Overdraft on Groundwater Basins."

"Commercial Unit" means a building, establishment or premises where businesses selling goods or providing professional or other services to the public or governmental offices are or will be located.

"Community Sewer System" means all facilities owned, controlled or operated by a Sewage Collection Agency for the purpose of collecting and conducting sewage to a Delivery Point, including collector sewers conducting sewage from the originating premises, trunk sewers conducting sewage from tributary collector sewers or other trunk sewers and any facilities appurtenant to the foregoing.

"Contracting Agency" means any Sewage Collection Agency located, in whole or in part, within the boundaries of IEUA which has entered into this Regional Sewage Service Contract with IEUA.

"Demand Deficit" means the difference between the aggregate total Forecasted Demand of a Contracting Agency and the total aggregate Equivalent Dwelling Units connected to its Community Sewer System during an eight-year period commencing with the fifth fiscal year preceding the fiscal year for which IEUA is at the time of the determination of such difference preparing a Ten-Year Sewer Capital Forecast, and including the initial three fiscal years of such Ten-Year Sewer Capital Forecast.

"<u>Delivery Point</u>" means the transfer point at which Sewage is delivered from a Community Sewer System into the Regional Sewerage System.

"<u>Dispose</u>" or "<u>Disposal</u>" means any process or method for the elimination or beneficial use of Sewage and any Effluent or solid waste residuals thereof, including exportation from the Chino Basin.

"Effluent" means the liquid outflow at the discharge point of any Regional Treatment Plant.

"Equivalent Dwelling Unit" or "EDU" means a measure of sewage flow equivalent in quantity and strength to the daily flow of an average single-family household determined by resolution of the Board of Directors of IEUA and referred to as Exhibit "J" hereto.

"Expansion" means the acquisition or construction of new facilities for the Regional Sewerage System and the making of any replacements, betterments, additions or extensions of the Regional Sewerage System.

"<u>Facilities</u>" means any pipelines, buildings, structures, works, improvements, fixtures, machinery, equipment, or appliances and any real property, or interests therein, necessary or convenient for the construction, maintenance and operation of any of the Regional Sewerage System.

"<u>Fiscal Year</u>" means a 12-month period commencing on July 1 and ending on the following June 30.

"Forecasted Demand" means the yearly forecasted or estimated volume and strength of sewage discharged from the Community Sewer System of a Contracting Agency into the Regional Sewerage System as set forth in a Ten-Year Sewer Capital Forecast.

"IEUA" means the Inland Empire Utilities Agency, a municipal water district.

"Industrial Unit" means a building, establishment, or premises where manufacturing, fabrication or assembly operations or industrial or chemical processes are conducted.

"Industrial Waste" means any wastewater and any water borne solid, liquid, or gaseous wastes resulting from any producing, manufacturing, or processing operations of whatever nature as more particularly defined, from time to time, by any federal, state, or regional agency authorized by law to prescribe quality standards for the discharge of sewage effluent and industrial waste effluent within the Chino Basin.

"Non-Domestic Waste" means waste or wastewater discharged into the Community Sewer System of a Contracting Agency which has a greater concentration of total dissolved solids or biochemical oxygen demand or any other constituents limited by IEUA than the waste or wastewater discharged from the typical single family domestic household in the Contracting Agency's Service Area.

"Orange County Judgment" means the judgment entered in the action entitled Orange County Water District v. City of Chino, et al. (Case No. 117628, Superior Court, County of Orange).

"Recycled Water" means as defined in Title 22, Division 4, Chapter 3, Water Recycling Criteria, Section 60301.050 et seq., of the California Code of Regulations; water which is available as a result of the treatment of wastewater. Also as described in subdivision (n) of Section 13050 of the Water Code of the State of California, treated wastewater that is suitable for direct beneficial use or a controlled use that would not otherwise occur.

"Regional Interceptor" includes, but is not limited to, pipelines, facilities and appurtenances which receive sewage from the most downstream trunk or collector sewer of a Community Sewer System, or a portion thereof, for the purpose of transmitting the sewage to a Regional Treatment Plant or to any other point of disposal, and any facilities appurtenant thereto, or any sewer which is utilized for the transmission of the sewage of two or more Contracting Agencies to such a plant or point of disposal.

"Regional Policy Committee" means the committee provided for in Section 24 hereof

"Regional Sewerage System" means all facilities owned, controlled, or operated by IEUA and any interest or capacity rights of IEUA in facilities owned, controlled, or operated by others, for the purpose of transmitting, treating and/or disposing of Sewage, including interceptor sewers, sewage treatment and disposal plants, facilities for the Disposal of Effluent and solid waste residuals and any facilities appurtenant to the foregoing. The Regional Sewerage System does not include the Recycled Water system which is owned, operated, managed, and maintained by IEUA. The Regional Sewerage System shall include all other disposal facilities which are required to meet the requirements of the National Pollutant Discharge Elimination System Permit or permits or Waste Discharge Requirements issued to IEUA by the Regional Water Quality Control Board, Santa Ana Region, for the operation of the Regional Treatment Plants.

"Regional Technical Committee" means the committee provided for in Section 25 hereof.

"Regional Treatment Plant" means a sewage and wastewater treatment plant operated by IEUA as part of the Regional Sewerage System.

"Regional Wastewater Capital Improvement Fund" means the fund of IEUA into which is deposited all Supplemental Capital Outlay Funds received by IEUA from the Contracting Agencies for the acquisition, construction, improvement, and expansion of the Regional Sewerage System.

"Residential Unit" means a single-family residence, a condominium unit, an apartment unit or other such structure or portion thereof which is equipped and suitable for human habitation or a mobile home space in a mobile home park, not including, however, transient lodging rooms in motels or hotels which are considered to be commercial units.

"Santa Ana River (SAR) Base Flow Obligation" means the obligation established under the Orange County Judgment and defined under the Prado Settlement, Stipulations and Orders of Dismissal re Certain Defendants and Cross-Defendants (filed April 17, 1969), and the October 2, 1968, CBMWD – WMWD Agreement re Satisfaction of Joint Obligation Prado Settlement ("Allocation Agreement"), the October 28, 1968 Agreement between Chino Basin Municipal Water District and City of Pomona re the Prado Settlement, and the December 18, 1968 Agreement Between Western Municipal Water District of Riverside County and City of Corona in Regard to Prado Settlement (collectively "Settlement Agreement"), which obligation defines the shared responsibility for a Base Flow obligation at Prado Dam between IEUA and Western Municipal Water District. IEUA implements the Chino Basin portion of the Settlement Agreement which is commonly referred to as the Santa Ana River ("SAR") Base Flow obligation at Prado.

"Service Area" means all territory now or hereafter served by the Community Sewer System owned, controlled or operated by any Contracting Agency. The IEUA service area includes the Cities of Chino, Chino Hills, Fontana, Montclair, Ontario, Upland, and the Cucamonga Valley Water District.

"Service Contract" means this Chino Basin Regional Sewage Service Contract and any substantially similar contract between IEUA and a Contracting Agency providing for the Page 6 of 46

Transmission, Treatment and Disposal of sewage from the Contracting Agencies by means of the Regional Sewerage System.

"Sewage" means any liquid waste and water borne solid waste resulting from residential, commercial, industrial, or institutional activities or uses.

"Sewage Collection Agency" means any county, city or special district, other than IEUA, which is located in whole or in part within the IEUA Service Area and which is authorized to own, control and operate a Community Sewer System.

"Sewer" means any pipeline conducting sewage, either by gravity or by pressure, and any facilities appurtenant thereto.

"Sewer User Charge" means any charge, fee, rental, or rate, excluding property taxes and Capital Capacity Reimbursement Payments, which is imposed on and collected from the owner, lessee, or occupant of property for providing services and facilities of any Community Sewer System or the Regional Sewerage System, or both.

"Supplemental Capital Outlay Funds" means contributions by a Contracting Agency from its Capital Capacity Reimbursement Account reserves to IEUA to supplement the funding of the planning, design and construction of Regional Sewerage System capital improvement projects.

"<u>Transmit</u>" or "<u>Transmission</u>" means the conducting (i) of Sewage from any Delivery Point to a Regional Treatment Plant or other point of Disposal or (ii) of Effluent from a Regional Treatment Plant to a point of Disposal;

"Treat" or "Treating" or "Treatment" means any process or method for altering the quality of Sewage and/or Effluent to meet applicable regulatory standards for Disposal or beneficial reuse.

"Wastewater Treatment Plant" or "WWTP" means a sewage and wastewater treatment plant constructed by a Contracting Agency and is not a part of the Regional Sewerage System.

SECTION 2 - RIGHTS AND OBLIGATIONS

The Contracting Agencies shall have the right to deliver all Sewage collected by its Community Sewer Systems to the Regional Sewerage System and IEUA shall have the obligation to receive into the Regional Sewerage System all Sewage so delivered by the Contracting Agency subject to the provisions of this contract.

SECTION 3 - COMMUNITY SEWER SYSTEMS

Each Contracting Agency shall be responsible for all costs and expenses of the acquisition, construction, operation, and maintenance of its Community Sewer System.

A. <u>Inspection of Facilities</u>

Any authorized officer or employee of IEUA may enter and inspect any part of the Community Sewer System of any Contracting Agency during normal working hours on regular business days and upon the giving of not less than 24 hours prior notice of the inspection, except during emergencies.

SECTION 4 - RESERVED

SECTION 5 - REQUESTS FOR REGIONAL INTERCEPTORS AND WASTEWATER TREATMENT PLANTS

Regional Interceptors are a part of the Regional Sewerage System and their design and construction or acquisition shall be financed as provided in Section 9 hereof. Separate from the Regional Sewerage System, a Contracting Agency may construct, own and operate a wastewater treatment plant ("WWTP") or permit another person, firm or corporation to construct a WWTP which will be controlled and operated by the Contracting Agency when to do so is not detrimental to the operation of the Regional Sewerage System. The IEUA Board shall consider requests for Regional Interceptors and Contracting Agency construction of WWTPs pursuant to the following procedures:

A. Request To IEUA – Regional Interceptor and Contracting Agency Construction of WWTP.

- 1. Any Contracting Agency may make a written request to IEUA for a determination as to the location of a new Regional Interceptor, an acquisition of an existing Regional Interceptor, or the construction of a WWTP.
- 2. Notification. IEUA shall provide the Regional Technical Committee notice of written request from the Contracting Agency within 45 days of its receipt.
- 3. Determination by IEUA. IEUA shall review and determine whether the action proposed in the request will be detrimental to the operation of the Regional Sewerage System and present an informational item with a recommendation to the Regional Technical Committee for the request.
- 4. Recommendation By Regional Technical Committee. The Regional Technical Committee shall review the request and determination by IEUA and shall provide a recommendation to the Regional Policy Committee as an informational item.
- 5. Review and Recommendation By Regional Policy Committee. The Regional Policy Committee shall review the recommendation from the Regional Technical Committee and issue its own recommendation to IEUA regarding the request.

B. Determination by the IEUA Board.

The IEUA Board shall review and consider the Regional Policy Committee's recommendation for the request, and shall issue its final determination. The failure of the Regional Technical Committee or the Regional Policy Committee to take action on the request shall not preclude IEUA from taking action on the request.

C. Request For Hearing.

Any Contracting Agency, that disagrees with the determination may file a written request for a hearing before the IEUA Board.

D. Cost/Expense of Contracting Agency WWTP.

A Contracting Agency which constructs a WWTP shall be solely responsible for the cost and expense of the construction and maintenance and operation of said plant. Any such WWTP which is constructed and owned by a Contracting Agency shall not be operated by IEUA as a part of the Regional Sewerage System without the written consent of all other Contracting Agencies and IEUA.

E. Operation And Maintenance of Contracting Agency WWTP.

A Contracting Agency which constructs a WWTP may enter into a contract with IEUA for the maintenance and operation of the plant subject to the terms and conditions agreed to by the parties. In the event a Contracting Agency and IEUA enter into such a contract, the budgeting and funding for the maintenance and operation of the plant shall be accounted for separately by IEUA in order to prevent any adverse impact on the Regional Sewerage System or any impact on the rates and charges imposed by IEUA under this Service Contract.

SECTION 6 - REGIONAL SEWERAGE SYSTEM; PROHIBITED DISCHARGES

IEUA shall own and operate a Regional Sewerage System for the Transmission, Treatment and Disposal of Sewage delivered by any Contracting Agency. The Regional Sewerage System, including any interests or capacity rights of IEUA in facilities owned, controlled or operated by others, shall be as shown or described in the IEUA Wastewater Facilities Master Plan, as amended from time to time, and is intended to accept domestic waste.

Use of the Regional Sewerage System by industrial users discharging process wastewater shall be governed by Ordinance No. 109, or any successors thereof.

Except as may be specifically provided on a temporary basis, no Contracting Agency shall discharge or cause to be discharged in the Regional Sewerage System any waste which exceeds or results in the inability of the wastewater treatment plant effluent to meet the wastewater discharge

requirements presently established by any State or Federal regulatory agency, or which may be adopted in the future.

A Contracting Agency shall not discharge wastewater, in quantities or concentrations, alone or in conjunction with a discharge or discharges from other sources that cause the pH of the wastewater entering the headworks of any Regional Treatment Plant to decrease below 6.0 Standard Units at any time.

A Contracting Agency shall not discharge wastewater, in quantities or concentrations, alone or in conjunction with a discharge or discharges cause an increase in temperature of a Regional Treatment Plant's influent to be above 90 degrees Fahrenheit, which normally occurs during the period of June through October, nor above 78 degrees Fahrenheit during the remainder of the year.

IEUA shall pay all costs and expenses incurred in the acquisition, construction, maintenance, and operation of the Regional Sewerage System. Each Contracting Agency shall, as provided in Section 17 hereof, pay to IEUA service charges representing a pro rata share of all net audited costs incurred by IEUA in the maintenance and operation of the Regional Sewerage System, and each Contracting Agency shall contribute Supplemental Capital Outlay Funds to IEUA for the improvement and expansion of the Regional Sewerage System as provided in Section 9 hereof.

Expansion of the Regional Sewerage System is done to accommodate growth and development within the respective Contracting Agency's service area and is based largely on growth projections and requests for expansion from the Contracting Agencies. Accordingly, voluntary withdrawal of wastewater flows by one or more Contracting Agencies could be detrimental to the Regional Sewerage System by creating stranded assets and resulting in increased costs to the remaining Contracting Agencies. Nevertheless, should a voluntary withdrawal of flows from the Regional Sewerage System occur, the impact of the withdrawal will be calculated by IEUA and an impact fee will be assessed against the withdrawing Contracting Agency.

SECTION 7 - REGIONAL PRETREATMENT PROGRAM

IEUA owns and operates the Regional Sewerage System facilities that are regulated by National Pollutant Discharge Elimination System (NPDES) permits issued by the Regional Water Quality Control Board, and which are subject to numerical discharge limitations and requirements. Those permit regulations and discharge limitations require the control and restrictions to the discharge of industrial wastewater on Significant Industrial Users (SIUs). Furthermore, the permit regulations require IEUA to implement pretreatment regulations in all jurisdictions tributary to IEUA's service area. The regional pretreatment program requirements between IEUA and the Contracting Agencies shall be established by resolution of the Board of Directors of IEUA and in Ordinance No. 109 and any successors thereof.

SECTION 8 - RESERVED

SECTION 9 - CAPITAL FINANCING OF REGIONAL SEWERAGE SYSTEM

A. General

The Regional Sewerage System and any improvement or expansion of that system will provide benefits to the entire territory served by that system in that the entire territory will be benefited by the protection of public health, the protection of the quality of water sources, the improvement of water management through integrated use of all sources of water supply, including sewage treatment plant effluent, the improvement of general conditions for individual, residential, commercial and agricultural development and the reduction in costs for the Transmission, Treatment, and Disposal of Sewage by the pro rata sharing of all costs incurred by IEUA in the maintenance and operation of the Regional Sewerage System.

The acquisition, construction, improvement, and expansion of the Regional Sewerage System shall be financed with real property tax revenues, revenues from capital capacity fees, sewage service charges levied by the Board of Directors of IEUA, grants and other financial assistance which may be available from any federal, state, local or other source, Supplemental Capital Outlay Funds contributed by the Contracting Agencies.

B. Taxes, Sewage Service Standby or Availability Charges

The Board of Directors of IEUA may fix, levy, and collect sewage service standby or availability charges for the purpose of financing the acquisition, improvement, and expansion of the Regional Sewerage System. The IEUA Board of Directors will adopt a property tax allocation plan, which will remain in effect until amended in IEUA's discretion. The IEUA Board of Directors may elect to add, consolidate, or rename funds as necessary to best manage the IEUA funds.

At the time of review of fund budgets, IEUA shall develop a plan that includes the basis for the tax allocation. IEUA shall inform the Regional Technical Committee and Regional Policy Committee of any proposed allocations of the property tax revenues intended for the Regional Wastewater Capital Improvement Fund and will consider input and recommendations from the committees prior to making a final determination.

C. <u>Capital Capacity Reimbursement Account and Capital Capacity Reimbursement Payments</u>

1. General

As a condition to sewage treatment service and for the purpose of providing Supplemental Capital Outlay Funds to IEUA, each Contracting Agency shall establish and maintain a Capital Capacity Reimbursement Account to which the Contracting Agency shall deposit or credit its Capital Capacity Reimbursement Payments. The amounts so deposited or credited by a Contracting Agency to its said account shall be used by the Contracting Agency only for the purpose of providing Supplemental Capital Outlay Funds to IEUA; provided that interest earned on such amounts shall not be so restricted and may be used by the Contracting Agency for any lawful purpose. The source of Capital Capacity Reimbursement Payments shall be at the discretion of each Contracting Agency.

2. <u>Capital Capacity Reimbursement Payments</u>

Each Contracting Agency shall have deposited or credited to its Capital Capacity Reimbursement Account a Capital Capacity Reimbursement Payment for each connection which has been or will be made to its Community Sewer System or for each change in use of an existing commercial or industrial connection in an amount determined as follows:

- a. The amount of the Capital Capacity Reimbursement Payment for each new connection to a Contracting Agency's Community Sewer System and for each change in use of any existing Commercial Unit or Industrial Unit which results in an increase in volume or strength of Sewage therefrom shall be determined by computing the number of Equivalent Dwelling Units therefor as provided in that document approved by Resolution of the Board of Directors and identified as "Exhibit J" and made a part hereof and applying the then current Capital Capacity Reimbursement Payment amount as established by the IEUA Board to each such EDU.
- b. Notwithstanding the preceding provisions, the amount which a Contracting Agency is required to have deposited in or credited to its Capital Capacity Reimbursement account for any such new connection or change of use shall be reduced by payments, if any, made by the Contracting Agency to IEUA for the new connection or change of use to support Supplemental Capital Outlay Payments, made at IEUA's request.
- c. A Capital Capacity Reimbursement Payment shall be deposited or credited to a Contracting Agency's Capital Capacity Reimbursement Account for such a new connection or change of use at the time of the issuance of a building permit or a sewer connection permit, or for changes in the use of existing Commercial Units and Industrial Units, or the permits required therefor. Upon request by a Contracting Agency, IEUA will review, with support and consultation as needed from the Building Activity Report (BAR) Subcommittee, fee calculations and collections by any Contracting Agency for any errors, within 30 days from the receipt of the monthly building activity report, as further described herein, unless a more expedited review is requested by Contracting Agency. In the event a Contracting Agency fails to deposit Capital Capacity Reimbursement Payments into the Contracting Page 14 of 46

Agency's Capital Capacity Reimbursement Account by the applicable deadlines, the Contracting Agency shall be required to make late payments in amounts which correspond to the adopted EDU rate in place at the time that said payments first became due and owing.

3. <u>Capital Capacity Reimbursement Reports</u>

- a. Each Contracting Agency shall report monthly to IEUA, at such time as IEUA shall designate, the balance of the funds in its Capital Capacity Reimbursement Account as of the last day of the preceding month. Such monthly reports shall be in writing and shall include the calculation sheets and also contain the number of building permits and sewer permits which were issued in the Contracting Agency's Service Area during the preceding month and estimated volume of Sewage flows for all residential, commercial, and industrial connections within the Contracting Agency's Service Area for the current month and the cumulative total thereof. Commercial and industrial sewer connection permits shall be listed by individual permit with the number of fixture units and expected volume and strength of sewage for each permit. IEUA shall have 30 days from receipt of said reports to contact the applicable Contracting Agency with any questions or requests for clarification regarding the connection fee calculations reflected in said report.
- b. IEUA shall maintain a summary accounting of the Capital Capacity Reimbursement Account reserves of all Contracting Agencies and shall make written semiannual reports to the Contracting Agencies on or before 1) July 15 (with actuals up to March 31) and January 15, (with actuals up to September 30) of each fiscal year. The reports shall include: (i) the amounts of the Capital Capacity Reimbursement Account reserves of all Contracting Agencies as of the last day of March and September respectively, (ii) the amount of the Regional Wastewater Capital Improvement Fund reserves as of the last day of March and September respectively, (iii) a summary of all expenditures from said fund incurred up to March and September respectively

for each Regional Sewerage System capital improvement project then in progress, (iv) an estimate of the amounts to be expended from said fund for each such project during the quarter then commencing or in progress (the "current quarter"), (v) the estimated amount of Supplemental Capital Outlay Funds, if any, which will be necessary for the Contracting Agencies to contribute to IEUA during the current quarter in order to provide a working capital balance in said fund which shall not exceed \$5,000,000 on the last day of the quarter next succeeding the current quarter, and (vi) the amount, if any, of the contribution of Supplemental Capital Outlay Funds for each Contracting Agency for the current quarter, determined as provided in subparts E and F of this Section.

D. <u>Determination of Demand Deficits</u>

At the time of the preparation of each Ten-Year Sewer Capital Forecast, pursuant to Section 10 hereof, IEUA shall determine each Contracting Agency's Demand Deficit, if any. The determination of Demand Deficits pursuant to this subpart is for the sole purpose of allocating shortages in Supplemental Capital Outlay Fund payments as provided in subpart F of this Section. Except as provided in said subpart F, such determinations shall not result in the creation of an obligation or indebtedness on the part of any Contracting Agency to IEUA or other Contracting Agencies.

E. Supplemental Capital Outlay Fund Payments

On July 15, and January 15, of any fiscal year IEUA may require payment by each Contracting Agency from its Capital Capacity Reimbursement Account of Supplemental Capital Outlay Funds for the planning, design and construction of Regional Sewerage System capital improvement projects in the amount, if any, set forth for the Contracting Agency in the semiannual report due from IEUA on such date. Upon receiving such a demand from IEUA, each Contracting Agency shall pay the amount demanded to IEUA within 45 days of receipt of such demand. The amount of each Contracting Agency's proportionate share of the total amount of Supplemental Capital Outlay Funds demanded by IEUA from all Contracting Agencies shall be determined based on the

percentage which the amount of Supplemental Capital Outlay Funds demanded by IEUA from all Contracting Agencies is to the total amount of the current Capital Capacity Reimbursement Account reserves of all Contracting Agencies set forth in the semiannual report upon which the demand is based. The amount demanded by IEUA from each Contracting Agency on any such date shall be an amount determined by applying the percentage thus obtained to the balance of the reserves, not including interest, in the Contracting Agency's Capital Capacity Reimbursement Account set forth in the semiannual report upon which the demand is based. All amounts received by IEUA from the Contracting Agencies as Supplemental Capital Outlay Funds shall be deposited in or credited to the Regional Wastewater Capital Improvement Fund. All such amounts together with all interest earned thereon shall be available and utilized by IEUA solely for the purpose of financing the acquisition, improvement and expansion of the Regional Sewerage System.

F. Allocation of Supplemental Capital Outlay Fund Shortages

If at the time of any demand by for Supplemental Capital Outlay Funds, pursuant to subpart E of this Section, there are not sufficient funds deposited or credited to the Capital Capacity Reimbursement Accounts of all Contracting Agencies to pay the full amount of the demand, each Contracting Agency which has a Demand Deficit shall pay the full balance then deposited or credited to its Capital Capacity Reimbursement Account plus an amount determined based on the percentage which the amount of its Demand Deficit is of the total Demand Deficit for all Contracting Agencies. The amount to be paid by each such Contracting Agency shall be determined by multiplying the difference between, the Supplemental Capital Outlay Fund demand and the total amount of the Capital Capacity Reimbursement Account balances of all Contracting Agencies by the percentage thus determined.

G. Audit Process

The audit process for collection of connection fees by Contracting Agencies is intended to verify accuracy and uniformity in practices regionwide and to improve future performance. The audit and BAR review processes may result in IEUA and the Contracting Agencies working collaboratively to reconcile any discrepancies in connection fees from the Residential, or

Commercial or Industrial Unit. Contracting Agencies may be audited by IEUA on an annual basis, as well as periodically through the Building Activity Reports Subcommittee as described below.

H. Building Activity Reports and Building Activity Reports Subcommittee

There shall be created a Building Activity Reports ("BAR") Subcommittee comprised of a staff/employee representative from IEUA and also from of each Contracting Agency who elects to participate. The Contracting Agency representative may be changed by the applicable Contracting Agency at any time. IEUA will convene the BAR Subcommittee quarterly to complete a more extensive review of a percentage of applications for which connection fees have been calculated and collected. The percentage of applications to be reviewed will be determined by the BAR Subcommittee. The review by the BAR Subcommittee may include such reviews as, but not limited to, an in-depth look at the collection fee calculation methodology, approach for calculating connection fees for similar facilities (e.g. - facilities that have an embedded restaurant and other services), monthly sewer fee collections, for region wide consistency.

SECTION 10 - FORECASTING AND PLANNING

A. Contracting Agency Reports

1. Monthly Reports

On such date as IEUA may designate, each Contracting Agency shall submit to IEUA monthly reports of sewered building activity. Each such report shall contain the following information in a format which will allow tracking through the development process:

- a. The number of building permits issued during the month for structures which will contribute sewage to the Regional Sewerage System;
- b. Estimate volume of sewage and EDUs for such building permits;
- c. The tract number and number of lots for each tentative tract map approved during the month;
- d. The tract number and number of lots or dwelling units for each final tract map

recorded during the month;

- e. The number of final inspections or certificates of occupancy issued during the month for structures which will contribute sewage to the Regional Sewerage System;
- f. The estimate volume of sewage and EDUs for all such structures.

B. **IEUA Reports**

1. Annual Forecast

IEUA shall work collaboratively with the individual Contracting Agencies to ensure they are using the most recent planning and other documents and incorporating agency knowledge about their service area into the Annual Forecast. On a biennial basis, prior to the first regularly scheduled Regional Technical Committee meeting of that calendar year, IEUA shall provide to the Regional Technical Committee and the Regional Policy Committee the Regional Annual Forecast from the Regional Wastewater Demand Forecast Model or other mutually agreed upon forecasting methodology.

2. <u>Ten-Year Sewer Capital Forecast</u>

On a biennial basis, by no later than the end of June, IEUA shall prepare and deliver to the Regional Technical Committee and the Regional Policy Committee a Ten-Year Sewer Capital Forecast which includes dates of commencement and completion of capital improvement projects necessary to enable the Regional Sewerage System to meet the forecasted Capacity Demands of all Contracting Agencies. Such forecasts, hereinafter referred to as the "Ten-Year Sewer Capital Forecast," shall include:

- a. Projected dates for the commencement and completion of design and construction of capital improvement projects necessary to meet forecasted Capacity Demands;
- b. Estimates for each Regional Treatment Plant of the Capacity Demand of each Contracting Agency which received sewerage service the previous Fiscal

Year;

- c. An estimate of the amount of available treatment capacity at the IEUA Regional Treatment Plants;
- d. An estimate of the amount of treatment capacity to be added, if any;
- e. Projected annual expenditures for the design and construction of such projects;
- f. The Demand Deficit, if any, of each Contracting Agency;

C. Review by Regional Committees

1. Annual Forecast

To ensure accurate forecasting, upon receipt of the Regional Annual Forecast, the Regional Committees shall review the proposed Capacity Demands and provide input to IEUA within 30 days regarding anticipated development.

2. <u>Ten-Year Sewer Capital Forecast</u>

Upon receipt of the Ten-Year Sewer Capital Forecast, the Regional Committees will have 30 days to review and provide input and the Forecast will be placed on the agenda of both committees to provide recommendations to IEUA. Prior to adoption, IEUA shall consider the recommendations of the Regional Policy Committee.

D. Reclaimable Industrial Waste

Proposed new industrial connections to Community Sewer Systems which are expected to discharge more than 25,000 gallons per day of reclaimable industrial waste shall be approved based on the conditions set forth in the Ordinance No. 109 and any successors thereof. The determination of permit requirements and discharge limitations of the reclaimable industrial waste to be discharged into the Regional Sewerage System through an appropriate connection point in a Contracting Agency's Community Sewer System shall be made by IEUA through the regional pretreatment program, resolution of the Board of Directors of IEUA, and Ordinance No. 109 and

any successors thereof.

E. Major Construction Contracts

IEUA shall not proceed with the award of a construction contract for a budgeted Regional Sewerage System capital improvement project previously approved through the Ten-Year Sewer Capital Forecast, which will involve an expenditure in excess of \$10,000,000 (adjusted every 5 years or as needed based on the Consumer Price Index beginning in the year 2025), without informing and considering recommendations from the Regional Policy Committee unless IEUA determines the project is necessary for the safe and efficient operation of the Regional Sewerage System. The latest Ten-Year Sewer Capital Forecast and any requested project details including funding information shall be made available to assist in the Regional Policy Committee's review.

SECTION 11 - AVAILABILITY OF REGIONAL SYSTEM; IEUA'S PEFORMANCE

A. Contracting Agencies

The services and facilities of the Regional Sewerage System shall be available to any property within the IEUA Service Area, subject to such terms and conditions as may be prescribed by a Contracting Agency for connection to its Community Sewer System.

B. Other Sewage Collection Agencies

IEUA shall not make the services and facilities of the Regional Sewerage System available, other than on a temporary, emergency basis, to any sewage collection agency which is not a party to a Service Contract until such agency has entered into a Service Contract per Section 30. Prior to entering into any such Service Contract, IEUA shall present the proposed terms thereof to the Regional Technical Committee and Regional Policy Committee for review and comment. Any Contracting Agency may challenge services offered under this part B by invoking the procedures set forth in Section 26 of this Service Contract.

C. IEUA's Performance

IEUA shall exercise its best effort to implement capital improvement projects necessary to enable the Regional Sewerage System to meet the Forecasted Demands of all Contracting Agencies are planned, designed and constructed in a timely manner and so that the Regional Sewerage System will at all times be able to provide for the Capacity Demands of all Contracting Agencies. The Contracting Agencies recognize that the timing of the planning, design and construction of such capital improvement projects is largely dependent upon the Contracting Agencies making reasonable accurate projections of increased connections to and usage of their Community Sewer Systems.

SECTION 12 - EXTRA-TERRITORIAL SEWER SERVICE

12.1 SERVICE OUTSIDE THE BOUNDARIES OF IEUA SERVICE AREA

A. Upon the Effective Date of this Contract

Any Contracting Agency which, upon the effective date of this contract was furnishing sewer service to any territory outside the boundaries of the IEUA Service Area, may continue to furnish such service and shall be entitled to the services and facilities of the Regional Sewerage System for that purpose. Each Contracting Agency providing sewer service to any such outside territory shall file a map or maps with the secretary of IEUA showing the boundaries of all such territory.

B. After the Effective Date of this Contract

Any Contracting Agency, after the effective date of this contract, may furnish sewer service to additional territory outside the boundaries of the IEUA Service Area. Prior to furnishing such sewer service, the Contracting Agency shall file a written request with IEUA. IEUA may consider the question of authorizing sewer service to the additional territory, subject to the authorization of the Local Agency Formation Commission for San Bernardino County, and the IEUA Board of Directors shall by resolution authorize sewer service to all or any part of the additional territory by the applicant or applicants unless it determines that such service is not in the public interest.

C. Annual Capital Outlay Charge for Territory Outside IEUA and the Service Area

In addition to the payment of service charges, each Contracting Agency providing the services and facilities of the Regional Sewerage System to territory outside the IEUA Service Area shall be obligated to pay IEUA special capital outlay charges for such territory, as provided in subpart C or D of this Section or both such subparts, if both are applicable. Monies received by IEUA in payment of special capital outlay charges shall be deposited or credited to the Regional Wastewater Capital Improvement Fund and utilized, together with all interest earned thereon, solely for the purpose of financing the acquisition, improvement, and expansion of the Regional Sewerage System.

D. Annual Capital Outlay Charge

The Contracting Agency shall annually pay IEUA a special capital outlay charge in an amount equivalent to the amount of the property tax and other revenue which IEUA would have received during the fiscal year if such property were within the IEUA Service Area. Such charge shall be payable by the Contracting Agency during each fiscal year in the amounts and at the times specified by IEUA.

SECTION 13 - DELIVERY POINTS: CONNECTION COSTS

Each Contracting Agency shall deliver sewage from its Community Sewer System into the Regional Sewerage System at such Delivery Points as may, from time to time, be requested by the Contracting Agency and approved by IEUA. The Delivery Point request may be made by the Contracting Agency or on behalf of a third party. In all Delivery Point requests, the Contracting Agency or third party shall pay applicable plan review and hydraulic/load modeling costs for the evaluation of the impact of the Delivery Point to the Regional Sewage System. The Contracting Agency or third party may also be required to submit a resolution confirming the authorization of annexation from the Local Agency Formation Commission for San Bernardino County or a resolution confirming an irrevocable annexation agreement to the Contracting Agency.

Upon consideration of the information submitted, IEUA may authorize the new Delivery Point. IEUA shall provide written notice of its recommendation regarding the new Delivery Point at a regularly scheduled Regional Technical Committee meeting. Upon receipt of a favorable report and recommendation from the committee or upon failure of the committee to respond within a 30-day period, IEUA may authorize the new Delivery Point.

If the Regional Technical Committee recommends against a new Delivery Point for any Contracting Agency, they shall do so in writing including the technical basis for their decision. The Contracting Agency may file a written request for a hearing with the secretary of the Board of Directors of IEUA. Upon receipt of such a request, said Board of Directors shall schedule and conduct a hearing in accordance with the provisions of Section 26 hereof. All costs and expenses of making the connection between the Regional Sewerage System and the Community Sewer System of any Contracting Agency shall be borne by the Contracting Agency and/or third party.

SECTION 14 - DETERMINATION OF SEWAGE DELIVERIES: COSTS OF MEASURING EQUIPMENT

IEUA shall determine the amount of sewage delivered to the Regional Sewerage System by all Contracting Agencies and shall maintain accurate and complete records thereof. The amount of sewage delivered to the Regional Sewerage System by each Contracting Agency shall be determined by IEUA based on a standard daily measurement or contribution per Equivalent Dwelling Unit methodology established by IEUA and the Regional Technical Committee from time to time.

If required by IEUA, a Contracting Agency shall install and maintain and operate at its expense, measuring devices and equipment for measuring the flow of sewage from the Contracting Agency's Community Sewer System into the Regional Sewerage System. Prior to installation, IEUA shall approve the design of such measuring devices and equipment and shall inspect and approve their installation. Such measuring devices and equipment shall be examined, tested and serviced regularly, but not less than once a year, by IEUA to ensure their accuracy. At any time IEUA or any Contracting Agency may inspect any such measuring device and equipment and all records and measurements taken therefrom.

The determination of sewage flow or contribution methodology per Equivalent Dwelling Unit contributed by each Contracting Agency shall be reviewed and updated if needed, or as requested by IEUA, but not less than every ten (10) years.

Once the EDU methodology is updated and adopted, EDU and equivalent EDU determinations will be made with the updated methodology. Adjustments in cost allocations among Contracting Agencies and users among customer classes (i.e.- residential, commercial, and industrial) resulting from the updated methodology and determination shall be implemented in consultation with the BAR Subcommittee.

SECTION 15 - CONTROL, PRODUCTION, AND DISPOSITION OF RECYCLED WATER

A. General

IEUA shall have ownership and control of all sewage delivered into the Regional Sewerage System for the purposes of Transmission, Treatment, and Disposal, and shall retain the exclusive right over the Recycled Water generated from the sewage delivered to IEUA from the Contracting Agencies, having sole discretion over its use, subject only to those contractual rights of the Contracting Agencies described in this Section 15. It is the intent of IEUA that Recycled Water be put to local beneficial use within the IEUA service area and the Chino Basin to the greatest extent practicable and allowed. The contractual right to purchase Recycled Water is established pursuant to this Section 15 while the terms and conditions regulating the sale, delivery, and use of Recycled Water shall be governed by Ordinance No. 112, or any successors thereof.

B. Contractual Right to Purchase Recycled Water

1. Right of First Purchase

Each Contracting Agency shall have the right of first purchase of Recycled Water as provided herein. The purchase of Recycled Water shall be voluntary and determined at the option of the Contracting Agency from year to year. The right of first purchase shall take

priority over any other Recycled Water purchase agreements between IEUA and customers that are not Contracting Agencies.

Each Contracting Agency shall have the right of first purchase from IEUA of Recycled Water in a total quantity not exceeding the base entitlement of the Contracting Agency.

The total base supply of Recycled Water which is subject to the right of first purchase from IEUA by the Contracting Agencies receiving sewerage service at any Regional Treatment Plant shall be the total quantity of sewage delivered into the Regional Sewerage System by all such Contracting Agencies, measured at the intake point of the Regional Treatment Plants, less normal processing losses resulting from the treatment of sewage, and less Recycled Water exported from the Chino Basin by IEUA to satisfy the SAR Base Flow Obligation if and to the extent deemed necessary by IEUA.

Each Contracting Agency shall have a monthly base entitlement to a portion of the total base supply of Recycled Water, said portion being in the proportion that the quantity of sewage delivered into the Regional Sewerage System by the Contracting Agency bears to the total quantity of sewage delivered into the Regional Sewerage System by all Contracting Agencies.

The Contracting Agencies have expressed a desire to achieve equitable distribution of Recycled Water deliveries, especially during periods of high demand. Each Contracting Agency shall manage its Recycled Water usage responsibly during periods of high demand so as not to impede other Contracting Agencies from utilizing all their base entitlement, and to prevent Contracting Agencies from using Recycled Water in excess of their base entitlement as calculated on a monthly basis. Recycled Water demands in excess of a Contracting Agency's monthly base entitlement shall not be allowed if it inhibits another Contracting Agency from developing a new Recycled Water use project that would be within their monthly base entitlement. Following the execution of this contract by all Parties, the Regional Technical and Policy Committees will develop an Exhibit "A", Peak Flow Monitoring and Enforcement Criteria, to be incorporated into this contract, that will

detail the requirements for meeting base entitlement as calculated on a monthly basis. Authorization of this Exhibit "A" will not require re-authorization of this contract through the Parties. Exhibit "A" shall become an authorized Exhibit of this contract by a two-thirds majority vote of the Regional Policy Committee and approval by the IEUA Board of Directors.

2. SAR Base Flow Obligation.

The Parties have differing views regarding the SAR Base Flow Obligation including, but not limited to the allocation of the obligation and the method and way the obligation is fulfilled. Historically there have been sufficient flows from IEUA Regional Treatment Plant discharges to satisfy base entitlement claims and satisfy the SAR Base Flow Obligation with Recycled Water and it is believed that such condition will continue for the next several years at a minimum. Although alternative sources of water for meeting the SAR Base Flow Obligation are not precluded, IEUA will continue its current practice of fulfilling the SAR Base Flow Obligation using Recycled Water from IEUA Regional Treatment Plants in conformity with established practice since inception of the Orange County Judgment, until an alternative acceptable to IEUA is determined. This topic will be reconsidered at the ten-year review provided for in Section 28 of this contract, or earlier upon unanimous consent of the Parties.

IEUA, within its discretion, may prioritize the usage of Recycled Water for meeting the SAR Base Flow Obligation when it is necessary to do so regardless of the effect on base supply for purchase. If the SAR Base Flow Obligation is not met in a given year, IEUA will determine the best course of action to satisfy the SAR Base Flow Obligation the following year, which may include reducing the available base supply. IEUA will satisfy the SAR Base Flow Obligation with the most cost-effective or practical source of water available and seek alternative means of satisfying the SAR Base Flow Obligation in order to maximize available local supplies.

3. Surplus Base Supply.

Surplus base supply is that portion of base supply remaining after each Contracting Agency has exercised its right of first purchase to purchase its base entitlement, or portion thereof.

During and following the end of each year IEUA shall determine the amount of surplus base supply available, if any, for purchase by Contracting Agencies, and shall notify all Contracting Agencies of that amount, in writing. Each Contracting Agency shall have the option to purchase surplus base supply in an amount calculated utilizing the same ratio used to calculate base entitlement. However, if after offering surplus base supply to all Contracting Agencies there remains surplus base supply, then a Contracting Agency may purchase from the remaining surplus base supply in an unrestricted amount subject to mutual agreement with IEUA. Nothing herein shall prevent Contracting Agencies from establishing agreements to purchase Recycled Water from other Contracting Agencies. The purchase of Recycled Water in excess of a Contracting Agency's base entitlement in any given year shall not result in an increase in base entitlement for subsequent years.

4. <u>Disposition by IEUA of Unclaimed Recycled Water.</u>

To the extent that any of the Contracting Agencies fail to exercise their respective rights of first purchase of Recycled Water, IEUA may make any lawful use of such Recycled Water, including beneficial use, sale, or other disposition inside or outside the Chino Basin; provided, that, any funds generated by the sale of Recycled Water shall be deposited into the IEUA Recycled Water Fund. IEUA will inform the Contracting Agencies of the use or sale of any unclaimed Recycled Water within 30 days of the transaction.

SECTION 16 - RESERVED

SECTION 17 - SERVICE CHARGES FOR MAINTENANCE AND OPERATION OF THE REGIONAL SEWERAGE SYSTEM

All Contracting Agencies shall pay service charges for all sewage delivered to the Regional Sewerage System. Each Contracting Agency shall pay its pro rata share of all net audited costs incurred by IEUA in the maintenance and operations of the system. Net audited costs consist of:

A. Maintenance and Operation

Costs of maintenance and operation of all transmission and treatment facilities comprising the Regional Sewerage System; and

B. Other Costs

Any other costs reasonably related to the maintenance and operation of the system; and

C. Replacement and Unforeseen Costs

Based upon generally accepted engineering and accounting principles, reasonable reserves for the estimated costs and expenses of:

- 1. Replacement of any facilities where the costs and expenses of replacement are customarily considered a part of the costs and expenses of extraordinary maintenance which adds to the normal service life of facilities; and
- 2. Unforeseen contingencies; and
- Actual costs and expenses incurred by IEUA for the Transmission, Treatment and Disposal of any byproduct resulting from the treatment of the Sewage delivered by a Contracting Agency.

D. Cost Of Service Study ("COSS")

IEUA may, from time to time, conduct a COSS which shall be conducted in accordance with procedures normally utilized in the public rate setting process and in accordance with applicable law.

E. <u>Proposed Service Charge Rate Adjustment ("Adjustment")</u>

Prior to the imposition of a rate adjustment, IEUA shall conduct a rate workshop wherein Contracting Agencies may express comments and feedback on the matter for consideration by IEUA. Rate adjustments for each fiscal year shall be within the discretion of the IEUA Board of Directors and shall conform to the COSS and applicable law.

SECTION 18 - RESERVED

SECTION 19 - REGIONAL SEWERAGE SYSTEM BUDGETS

A. Fiscal Year Budgets

For each fiscal year, or on a biennial basis if utilized by IEUA, the IEUA Board of Directors shall cause to be prepared and shall adopt a budget, which includes the Regional Sewerage System budget.

B. Form and Content of Budgets

The budget shall contain a plan of financial operations for the Regional Sewerage System and shall contain an estimate of the requirements for expenditures, including provisions for any reserves, and the means of financing such requirements. The budget shall be itemized and shall show in reasonable detail the nature and purpose of each item of revenue and expense and the actual or estimated amount thereof. The budget shall include a plan of financial operations for the capital costs of the acquisition and construction of the Regional Sewerage System, and a plan of financial operation for the maintenance and operation of the system, prepared as follows:

- 1. <u>Capital Improvement Fund Budget.</u> The costs of the acquisition and construction of the Regional Sewerage System shall show:
 - a. The various items and amounts of capital costs and the total thereof;
 - b. The total amount in the Regional Wastewater Capital Improvement Fund and the available and unencumbered balance of such fund as of the commencement of the fiscal year and an estimate of the amount therein and the unencumbered balance thereof as of the end of the fiscal year;
 - c. The amounts, if any, of IEUA revenues from sources other than property taxes which are or will be available for payment of capital costs and the total thereof;
 - d. The estimated amount of property taxes to be received during the fiscal year;
 - e. The projected amount of Supplemental Capital Outlay Fund contributions
 Page 30 of 46

required from each Contracting Agency during the fiscal year and the total thereof.

- 2. <u>Maintenance and Operations Fund Budget.</u> The part covering the maintenance and operation of the Regional Sewerage System shall show:
 - a. The various items and amounts of maintenance and operation expenses, including replacement and rehabilitation, and the total thereof;
 - b. The total amount in any reserves theretofore established, and the available and unencumbered balance in such reserves as of the commencement and end of the fiscal year;
 - c. The amount of service charges payable by each Contracting Agency and the total paid or payable by all Contracting Agencies;
 - d. The amounts, if any, of revenue from sources other than services charges which will be available for payment of maintenance and operation expenses and the total thereof;
 - e. The total amount required to be raised from service charges for payment of maintenance and operations expenses;
 - f. The rate of the service charge for the fiscal year(s);
 - g. The amount of any surplus of service charges received by IEUA during the fiscal year preceding the fiscal year in progress in excess of the cost of maintenance and operation of the Regional Sewerage System for that year which was transferred to the Regional Sewerage System Operation and Maintenance Fund reserve for replacement of Regional Sewerage System facilities for such preceding fiscal year, or the amount, if any, of any shortage in the amount of service charges received by IEUA during such preceding fiscal year less than the cost of maintenance and operation of the Regional Sewerage System for that year which was transferred from said reserve during the year then in progress for such preceding fiscal year;

C. Preparation and Approval of Proposed Budgets

Not later than April 1 of each budgeting year, the IEUA Board of Directors shall direct its General Manager, or such other person or persons as the Board may designate, to prepare and submit to the Board a proposed Regional Sewerage System budget for the next fiscal year(s). IEUA will conduct informational sessions with the Regional Technical and Policy Committees to inform the Committees of the proposed Regional Sewerage System budget and provide the Committees with opportunities for input. Said budget and the rate of service charge for the next fiscal year will be considered and adopted by IEUA no later than June 30 of each fiscal year. If the Board of Directors fails to adopt a budget by June 30 then, until such time as the Board shall adopt such budget, the budget last adopted shall constitute the budget for such fiscal year.

D. Adoption of Separate Budgets

Notwithstanding the preceding provisions of this section, the Board of Directors of IEUA may elect for any fiscal year to separately prepare and adopt a Capital Improvement Fund Budget and a Maintenance and Operation Fund Budget. If said Board elects to so proceed, each such separate budget shall be prepared in accordance with the provisions of this section which are applicable thereto. Both said budgets shall be processed and adopted in accordance with the procedures and pursuant to the time schedule set forth in this section.

SECTION 20 - BILLING AND PAYMENT OF SERVICE CHARGES

A. Monthly Billing Statements of Service Charges

Not later than 20 days after the end of each month, each Contracting Agency shall provide to IEUA a report with the number of billable Equivalent Dwelling Units billable to each Contracting Agency. IEUA shall provide a billing statement of service charges to each Contracting Agency, setting forth the number of billable Equivalent Dwelling Units during such month for the service charge rate applicable thereto and the total service charge due and payable to IEUA for said month. Monthly service charges shall be based on the service charge rate adopted by the IEUA Board.

B. Payment of Statements; Interest on Overdue Payments

Each Contracting Agency shall pay the amount of the service charge set forth in any statement on or prior to its due date, namely, the thirtieth day following the date of the delivery of such statement. In the event that a Contracting Agency is delinquent in payment of bills for service charges, a penalty of ten (10) percent of the original unpaid invoice amount shall be added to any fee or charge that becomes delinquent. Interest at the maximum rate provided by California Government Code Section 926.10 as may be amended from time to time, shall accrue on the total of all delinquent fees or charges.

Additional charges provided herein for delinquent payments may be waived by the Board of Directors upon written request by the IEUA Customer upon a finding that the delinquency was caused by excusable neglect or circumstances beyond the control of the Contracting Agency, provided that the delinquent Contracting Agency reimburses IEUA for all costs and penalties actually incurred by IEUA as a result of the delinquent payment.

Interest paid upon any delinquent amount shall be credited to the Regional Sewerage System Maintenance and Operation Fund unless, by reason of such delinquency, IEUA shall have advanced the amount of the delinquency from other sources, in which case, the interest shall be credited to such fund as the IEUA Board of Directors may designate. A Contracting Agency shall not be entitled to withhold payment, in whole or in part, of the amount of any statement for service charges pending action pursuant to part C of this Section 20.

C. Adjustment for Overpayment or Underpayment

Upon disagreement between any Contracting Agency and IEUA over the amount of service charges or the discovery of an error in computation of service charges for a Contracting Agency, which is not resolved within 30 days of communication, IEUA shall request a recommendation from the Regional Technical committee. The IEUA Board of Directors shall consider the recommendation by the Regional Technical Committee and make its determination on service

charge adjustments, due dates and any interest due, and shall provide for the appropriate credit to or debit of any affected Contracting Agency's service charge account.

D. Deposit of Payments in Maintenance and Operation Fund

All monies received by IEUA in payment of service charges shall be deposited in and credited to a separate fund or account in the treasury of IEUA, to be known as the "Regional Sewerage System Maintenance and Operation Fund." All monies in said fund and interest earned thereon shall be used and expended only for payment of maintenance and operation expenses paid or incurred by IEUA under the provisions, of this contract.

SECTION 21 - RESERVED

SECTION 22 - RESERVED

SECTION 23 - GRANTS AND FINANCIAL ASSISTANCE

IEUA and the Contracting Agencies shall exercise their best efforts to obtain the maximum amounts of grants and other financial assistance which may be available from any federal, state, local, or other source for defraying all or any part of the capital costs and the maintenance and operation expenses of the Regional Sewerage System. The General Manager of IEUA, the Regional Policy Committee, and the Regional Technical Committee shall keep each other fully informed of any available grant or other financial assistance programs known to any of them.

In addition, IEUA shall on a semi-annual basis, submit a report to the Regional Technical Committee and the Regional Policy Committee, as an information item, on any proposed or pending applications (which may include updates on negotiation status) for grants or other financial assistance.

IEUA's costs for the acquisition, construction, maintenance, or operation of the Regional Sewerage System shall be reduced by amounts of any grants or other non-repayable financial assistance received therefor by IEUA from the federal or state government.

SECTION 24 - REGIONAL POLICY COMMITTEE

The parties desire to provide for a Regional Policy Committee to advise IEUA of the needs and views of the Contracting Agencies concerning IEUA's policies and activities in the financing, acquisition, construction, maintenance and operation of the Regional Sewerage System, to make reports and recommendations with respect thereto, and to inform the Contracting Agencies concerning such policies and activities. Committee membership shall be voluntary.

Each participating Contracting Agency shall appoint one regular member and one alternate member to the Regional Policy Committee. Such members shall be members of the Contracting Agency's governing body. The regular and alternate members so appointed shall serve at the pleasure of the appointing agency. Each participating Contracting Agency shall give the secretary of IEUA immediate notice of all appointments and removals made by it, and of the name and contact information of each appointee. IEUA shall appoint one regular member and one or more alternates to the Regional Policy Committee. The members so appointed shall be members of the IEUA Board of Directors of IEUA and shall serve at the pleasure of IEUA. The IEUA member shall be entitled to participate at all regular and special meetings of the committee.

The Regional Policy Committee shall be chaired by a regular member of the Regional Policy Committee and shall rotate among its regular members on a biennial basis through all the Contracting Agencies. A Vice Chair shall also be designated to act in the Chair's absence. The Vice Chair shall be selected by a majority vote of the regular members. A quorum made up of a majority of members shall be required to conduct business.

Each regular member of the Regional Policy Committee or the Contracting Agency's alternates, shall have one vote. A majority of members voting shall be required to carry any matter before the committee.

The Regional Policy Committee shall hold a regular meeting quarterly or as needed in the determination of IEUA. The Regional Policy Committee may adopt such procedures and rules as it deems advisable concerning its officers, meetings and the manner and method of making its

reviews, reports and recommendations on any matter affecting the acquisition, construction, maintenance and operation of the Regional Sewerage System.

IEUA shall, if requested by the Regional Policy Committee, provide the Regional Policy Committee with a meeting place and with the services, advice, and assistance of members of its staff. All records, reports, and other information of IEUA pertaining to the financing, acquisition, construction, maintenance and operation of the Regional Sewerage System shall be available for inspection by members of the Regional Policy Committee. IEUA agrees to maintain and make available to the Regional Policy Committee accurate records of all of its costs, disbursements, and receipts with respect to activities under this contract.

SECTION 25 - REGIONAL TECHNICAL COMMITTEE

The parties desire to provide for a Regional Technical Committee to advise the Regional Policy Committee on technical matters related to the Regional Sewerage System. Participation shall be voluntary. The members and alternate members of the Regional Technical Committee shall be appointed by their respective Contracting Agencies and IEUA shall be entitled to appoint one member and alternate members with the same right of participation as other members. The committee shall hold regular meetings quarterly or as needed in the determination of IEUA. Appointments and the number of alternates shall be determined in the sole discretion of each Contracting Agency and IEUA as applicable.

The committee may, and upon request by the Regional Policy Committee or IEUA shall, review and make recommendations concerning any of the following technical matters: the acquisition, design, construction, maintenance, operation, or financing of sewer facilities, sewage treatment, reclamation, or disposal facilities, sewage and effluent measuring devices and equipment, Community Sewer Systems and the Regional Sewerage System; sewer user charges; service charges; quality standards for sewage and any effluent; and any other technical matter related to any of the foregoing.

SECTION 26 - DISPUTE RESOLUTION

Members of the Regional Policy Committee are encouraged to raise pertinent issues concerning the Regional Sewerage Contract with the IEUA Board of Directors during the public comment period of a regularly scheduled meeting of the Board. To the extent that any provision of this contract authorizes a hearing under this Section 26, the following procedures will apply:

A. Notice of Dispute.

The Regional Policy Committee, through a majority vote of its members, may request a hearing before the IEUA Board of Directors on any dispute related to the IEUA's performance of this Contract or where the Contract authorizes a hearing by submitting a request in writing to the General Manager of IEUA, with the date of delivery of such request deemed the submission date. The request shall state the issue in dispute and a brief explanation of the Regional Policy Committee position on the matter.

B. Notice of Hearing.

Within 30 days of the submission date IEUA shall schedule a hearing to consider the matter. IEUA shall send written notice to all Contracting Agencies by First Class Mail and shall be deemed to have been given when so deposited in the United States Mail, postage prepaid. The notice shall set forth the date, time and location for the hearing. The hearing shall be conducted in conjunction with a special or regularly scheduled meeting of the IEUA Board of Directors and shall be published in conformity with Brown Act requirements. The hearing shall be scheduled on a date not more than 60 days from the submission date.

C. Hearing.

Any person may address the IEUA Board of Directors at the hearing. Any documentary evidence to be introduced by a party must be submitted to the Secretary of the IEUA Board of Directors no later than 10 days prior to the hearing date to ensure the documents are included in the agenda package and available for posting to the IEUA website.

D. Continuance.

The IEUA Board of Directors may, within its discretion, continue the hearing at the request of any person or the Board of Directors upon a showing of good cause, but in no event shall such continuance extend beyond 30 days.

E. Decision.

At the close of the hearing, the IEUA Board of Directors may confer and render a decision through a majority vote of its members, which shall be recorded upon the minutes of the meeting. The decision by the IEUA Board of Directors shall be deemed a final administrative action. The IEUA Board of Directors may continue the matter for up to 60 days for further discussion and consideration of the evidence.

SECTION 27 - EFFECTIVE DATE OF CONTRACT

This contract between IEUA and the undersigned Contracting Agency shall become effective ("Effective Date") after the occurrence of both of the following events:

- 1. The authorization and execution of this contract by IEUA and the undersigned Contracting Agencies.
- 2. IEUA shall give written notice thereof to the undersigned Contracting Agency. The notice shall specify a date, as determined by IEUA in accordance with this section, which shall be the Effective Date of this contract.

SECTION 28 - TERM OF CONTRACT

The term of this contract and any other Service Contract entered into between IEUA and any sewage collection agency, shall be 50 years from the Effective Date. It is the intent of the parties that all Service Contracts providing for the services and facilities of the Regional Sewerage System

shall have the same termination, date, without regard to the effective dates of the individual, contracts.

In order to provide for a periodic review and update, as necessary, of the provisions of this contract, IEUA and the Contracting Agencies agree to enter good faith discussions at intervals not exceeding ten years or at the request of the majority of the Contracting Agencies.

SECTION 29 - RENEWAL

No later than two years prior to the end of the term of this contract or any earlier termination or extension of this contract, the parties shall negotiate for the extension or renewal of this contract upon comparable terms and conditions. If the parties have been unable to agree thereon, then any Contracting Agency, by written notice given to IEUA at least 12 months prior to the expiration of said term, may elect to receive continued sewage treatment service after the expiration of said term, on a temporary basis, through separate agreement, upon the following conditions:

A. Expansion.

If, by reason of continued service, no expansion is required in any facilities of the Regional Sewerage System in existence upon the expiration of the term of this contract, the Contracting Agency may deliver sewage into the system in any quantity and at any flow rates. If, by reason of continued service, such expansion shall be required, the annual quantity and flow rates of sewage to be delivered into the Regional Sewerage System by the Contracting Agency shall not exceed the quantity and flow rates delivered by the agency during the last full fiscal year preceding the expiration of said term.

B. <u>Service Charge</u>.

The service charge rate shall be determined as provided in Section 17 hereof.

C. Quality.

The sewage quality standards shall be in accordance with those in effect during the last full fiscal year preceding the expiration of said term or any higher standards prescribed by any federal, state or regional agency authorized by law to prescribe quality standards for effluent discharges.

D. <u>Physical Conditions</u>.

IEUA shall maintain and operate the Regional Sewerage System under substantially the same physical conditions of service as prevailed during the last fiscal year preceding the expiration of said term.

Other terms and conditions of continued service shall be reasonable and equitable and shall be mutually agreed upon and, if they provide for continued service for a specified number of years, a Contracting Agency shall have the option to receive further continued sewage treatment service upon the expiration of that and each succeeding period of continued service. Nothing herein shall extend the term established in Section 28 of this contract.

SECTION 30 - AUTHORIZATION AND EXECUTION OF SEWAGE SERVICE CONTRACT

A. Authorization of Any Sewage Collection Agency.

All proposed contracts between IEUA and any sewage collection agency for the purpose of, (i) providing the agency with the services and facilities of the Regional Sewerage System under a Service Contract, (ii) the acquisition by IEUA of any existing sewage treatment and disposal plant or interceptor sewer, or (iii), both (i) and (ii), shall be authorized for execution by IEUA. The agency shall furnish IEUA with a certified copy of the resolution authorizing execution by the agency, together with a certified Copy of the proposed contract referred to therein. The resolution shall contain all restrictions, limitations, and conditions, if any, which may have been imposed on the execution of the contract.

B. Amendment of Any Existing Contract; New Contracts with Subsequent Contracting Agencies

If IEUA proposes (i) to amend or rescind any existing Service Contract with a Contracting Agency or (ii) to enter a new Service Contract or a contract for the transfer of any existing sewage facilities to IEUA, as part of the Regional Sewerage System, the IEUA Board of Directors shall adopt a resolution declaring its intention to do so and shall specify a time, not sooner than 60 days after the adoption of the resolution, and a place at which the Board will hold a hearing on the question of the proposed amendment, rescission or new contract, as the case may be. Immediately thereafter the secretary of IEUA shall deliver a copy of the resolution, together with a copy of the proposed amendment, rescission or new contract to the clerk or secretary of each Contracting Agency and to each member of the Regional Policy Committee. The Regional Policy Committee shall review the proposal and, not later than 10 days preceding the date of the hearing, shall submit its written report and recommendation thereon to the general manager of IEUA and to each Contracting Agency.

At the hearing on the proposal, the IEUA Board shall consider the report and recommendation of the Regional Policy Committee and shall hear representatives of any Contracting Agency, members of the committee, and any other interested persons. The IEUA Board may modify the proposal and, upon the conclusion of the hearing, order the authorization for execution by IEUA of the proposed amendment, rescission, or new contract, as the case may be.

Notwithstanding the above, except in regard to amendments authorized by IEUA for administrative implementation of an existing Service Contract, any material amendments, such as, for example, the Contractual Right to Purchase Recycled Water under Section 15.B, must also be authorized by Contracting Agencies and agreed to in writing for the execution prior to going into effect. Said authorization by Contracting Agencies shall not be unreasonably withheld.

C. Revisions Due to Result of Litigation

The parties acknowledge that as of the Effective Date, there may be one or more Contracting Agencies that do not plan to executive this contract, but rather, have filed, or plan to file, litigation relation to the Contract ("Protesting Agency(ies)". In the event of such litigation, results in a new or revised provisions being included in the Service Contracts between IEUA and Protesting Agencies, the other Contracting Agencies may, in their discretion, elect to revise their Service Contracts to have said new or revised provisions included in their Service Contracts as well.

SECTION 31 - NOTICE

Notices authorized or required to be given by any provision of this contract shall be deemed to have been given upon delivery, if delivered personally, or upon deposit in the mail, if enclosed in a properly addressed envelope and deposited in the United States mail for delivery by registered or certified mail, or delivered via electronic mail.

Notice shall be given to the parties by delivery or mailing to the following officers of the parties at the following addresses:

EUA			
Indersigned	l Contracti	ng Agency:	

At any time, a party may give written notice to the other party of a change in the designated officer or address.

Notice to members of the Regional Policy Committee or the Regional Technical Committee shall be given to the persons and at the addresses designated in the notices of appointment filed with the Secretary of IEUA.

SECTION 32 - PARTIAL INVALIDITY

The invalidity of any provision of this contract shall not affect the validity of the remainder thereof which can be given effect without such invalid provision.

SECTION 33 - INCORPORATION OF RECITALS

The Recitals set forth above are incorporated herein and made an operative part of this Service Contract.

SECTION 34 - COUNTERPARTS

This Service Contract shall be executed by all parties in duplicate originals, each of which shall be considered an original Service Contract.

Date of Execution	Inland Empire Utilities Agency			
	President of the Board of Directors			
ATTEST:				
Secretary of the Board of Directors				
Date of Execution	City of Chino			

	Mayor
ATTEST:	
City Clerk	
Date of Execution	City of Chino Hills
	Mayor
ATTEST:	,
City Clerk	
Date of Execution	Cucamonga Valley Water District
	Board President
ATTEST:	
Secretary of the Board of Directors	
Date of Execution	City of Fontana

	Mayor
ATTEST:	Wayor
City Clerk	-
Date of Execution	City of Montclair
ATTEST:	Mayor
City Clerk	
Date of Execution	City of Ontario
ATTEST:	Mayor
City Clerk	-
Date of Execution	City of Upland

	Mayor	
ATTEST:		
City Clerk		

ACTION ITEM

2B



Date: October 18, 2023

SSD

To: The Honorable Board of Directors From: Shivaji Deshmukh, General Manager

Committee:

Staff Contact: Kristine Day, Assistant General Manager

Subject: Adoption of Resolution No. 2023-10-3, Establishing Imported Water Rates and the

Readiness-To-Serve Ten-Year Rolling Average Pass-Through

Executive Summary:

The current Resolution 2023-6-5, adopted on June 21, 2023, was established based on Metropolitan Water District (MWD) Board initially approved the Readiness-To-Serve (RTS) Ten-Year Rolling Average (TYRA) and Capacity Charge rates and Standby Charge for FY 2023/24.

On June 2023, MWD issued a memo to all the metropolitan member agencies that the rates have been finalized for FY 2023/24 which also incorporated the adjustment in the standby charge and the ten year rolling calculation.

The total RTS TYRA pass-through shall be charged by IEUA to the Local Agencies (Cucamonga Valley Water District, Fontana Water Company and Water Facilities Authority) and any other agencies purchasing MWD imported water, to recover 100% of total RTS charges imposed by MWD.

Staff's Recommendation:

Adopt Resolution No. 2023-10-3, Establishing Imported Water Rates and Readiness-to-Serve (RTS) Ten-Year Rolling Average (TYRA) Pass-Through retroactive to July 1, 2023, and rescinding Resolution No. 2023-6-5 adopted in June 2023.

Budget Impact Budgeted (Y/N): Y Amendment (Y/N): N Amount for Requested Approval: \$ 0 Account/Project Name:

Fiscal Impact (explain if not budgeted):

The revision of the resolution will not affect the Agency's proposed spending levels or reserves, as the total RTS charges imposed by MWD is 100% pass-through to local agencies.

Full account coding (internal AP purposes only): - - - Project No.:

Prior Board Action:

Resolution No. 2023-6-5 was adopted by the Board on June 21, 2023.

Environmental Determination:

Not Applicable

Business Goal:

Amendment to the rate resolution for FY 2023/24 is consistent with the Agency's business goal of Fiscal Responsibility in funding and appropriation.

Attachments:

Attachment 1 - Background

Attachment 2 - Resolution No. 2023-10-3, establishing Imported Water Rates and

Readiness-to-Serve (RTS) Ten-Year Rolling Average (TYRA) Pass-Through

Attachment 3 - PowerPoint

Board-Rec No.: 23229



Background

Subject: Metropolitan Water District's Readiness-To-Serve Charge Correction

In April 2022, the Metropolitan Water District (MWD) Board of Directors adopted supply/access rates for Calendar Year (CY) 2023 and 2024. The MWD Board also adopted the Readiness-to-Serve (RTS) charge and Capacity charge for CY 2023 at that time. In April 2023, the MWD Board adopted the same RTS and Capacity charge for CY 2024. This allowed IEUA to adopt Resolution 2023-6-5 in June 2023 to establish pass-through rates for Fiscal Year (FY) 2023/24.

The RTS charge recovers capital costs for the portion of MWD's system that is utilized for emergency service and available capacity during outages and hydrologic variability. The RTS is calculated based on the Ten-Year Rolling Average (TYRA) of each member agencies' FY demands up until the prior FY at the time of adoption. For example, in April 2023, MWD adopted the RTS charge based on FY demands from FY 2012/13 through FY 2021/22.

After an extensive review of MWD's purchase volumes and invoices, Staff discovered that MWD's TYRA calculation of purchase totals did not fully match IEUA's calculation. Cucamonga Valley Water District (CVWD) also discovered and notified IEUA at this time that the MWD TYRA calculation was missing a portion of CVWD's additional Dry-Year Yield (DYY) water purchases from FYs 19/20 through 21/22. This issue also impacted the totals for Fontana Water Company (FWC), as FWC also purchased DYY water during this period.

IEUA contacted MWD to resolve the issue and MWD confirmed that this occurred due to an incorrect coding in their new accounting system that they transitioned to back in 2020. MWD revised their RTS TYRA calculation in their system to include the incorrectly coded DYY purchases and as a result, IEUA's TYRA percentages increased along with IEUA's share of the RTS. IEUA's proposed Resolution 2023-10-3 makes the necessary corrections to the MWD RTS pass-through charge previously adopted under Resolution 2023-6-5. Due to this system error, MWD will also issue an RTS correction memo later this year to request missing RTS charges that would have been paid during the previous years. Staff estimates this charge will amount to approximately \$185,000 and will be paid for by CVWD and FWC for their water purchased through the DYY program from FYs 19/20 through 21/22. Both entities have verified these amounts and have acknowledged their responsibility for those charges.

RESOLUTION NO. 2023-10-3

RESOLUTION OF THE BOARD OF DIRECTORS OF THE INLAND EMPIRE UTILITIES AGENCY*, SAN BERNARDINO COUNTY, CALIFORNIA, ESTABLISHING IMPORTED WATER RATES AND THE READINESS-TO-SERVE (RTS) TEN-YEAR ROLLING AVERAGE (TYRA) PASS-THROUGH

WHEREAS, pursuant to Division II, Part II, Section 201 of Ordinance No. 104, the Board of Directors of Inland Empire Utilities Agency* (Agency) annually updates established rates and charges to cover the current cost of water purchased by Local Retail Agencies within the portions of their service areas that are eligible** for wholesale water deliveries from the Metropolitan Water District of Southern California (MWD);

WHEREAS, the Board of Directors of the Agency establishes rates for delivery of MWD's water supplies; and the rates are based on the biennial budget, rates and charges that were approved and adopted by the MWD Board on May 09, 2023, and updated in the MWD Water Service Rates and Charges for 2024 memorandum issued to Member Agency Managers on June 13, 2023; and

WHEREAS, the Board of Directors of IEUA shall establish an annual Readiness-To-Serve (RTS) pass-through charge, based on a Ten-Year Rolling Average (TYRA) MWD methodology.

NOW, THEREFORE, the Board of Directors hereby RESOLVES, DETERMINES AND ORDERS the following to be effective July 1, 2023, and January 1, 2024, and to remain in effect until rescinded by a new resolution:

Section 1. That the rates of sales of imported water are direct pass-through charged by MWD for each class of water. The rates, by class of water are as follows:

(a) FOR TIER 1 FULL SERVICE UNTREATED WATER – i.e., domestic and municipal purposes:

01/1/2023 - 12/31/2023 \$855.00 per acre foot 01/1/2024 - 12/31/2024 \$903.00 per acre foot

(b) FOR TIER 2 FULL SERVICE UNTREATED WATER – i.e., domestic and municipal purposes:

01/1/2023 - 12/31/2023 \$1,064.00 per acre foot 01/1/2024 - 12/31/2024 \$1,102.00 per acre foot

Section 2. That IEUA will impose any MWD rates and charges, applicable to each service connection, if invoiced by MWD to IEUA during FY 2023/24 and FY 2024/2025.

Section 3. The MWD levied total Readiness-To-Serve (RTS) Charge shall be as follows:

01/1/2023 - 12/31/2023 \$ 154,000,000 01/1/2024 - 12/31/2024 \$ 167,000,000

IEUA shall be charged by MWD a percentage of the annual total RTS Charge based on a Ten-Year Rolling Average of use by IEUA and any agencies to which IEUA serves MWD imported water. IEUA's share of the total RTS Charge has been calculated by MWD to be as follows:

01/1/2023 - 12/31/2023 4.12% 01/1/2024 - 12/31/2024 4.21%

Section 4. That a Readiness-To-Serve Ten Year Rolling Average (RTS TYRA) pass-through shall be charged by IEUA to the Local Agencies (Cucamonga Valley Water District, Fontana Water Company and Water Facilities Authority) and any other agencies purchasing MWD imported water, to recover 100% of total RTS charges imposed by MWD.

07/01/2023 - 06/30/2024 \$ 6,686,273

Section 5. The MWD levied estimated Standby Charge for the year for IEUA shall be as follows:

07/01/2023 - 06/30/2024 \$ 1,977,977

The RTS Charge levied on IEUA by MWD shall be reduced by an equivalent amount of the total Standby Charge.

Section 6. That the MWD levied Capacity Charge (\$/cfs) shall be as follows:

01/1/2023 – 12/31/2023 \$ 10,600 per cubic foot per second (cfs) 01/1/2024 – 12/31/2024 \$ 11,200 per cubic foot per second (cfs)

Section 7. To the extent that MWD offers financial incentives as credits on their monthly invoices for participation in applicable MWD-sponsored water resources programs (such as the Dry-Year-Yield recharge program, Conservation Credits Program, or Local Resources Program), IEUA will pass the credit onto the invoice(s) of the applicable Local Agency(ies), unless IEUA is the designated recipient.

Section 8. In the event of any delinquent payments for bills related to imported water or other charges, the Agency will apply Division III, Part I, Section 107 of Ordinance No. 104

Resolution No. 2023-10-3 Page 3 of 4

Section 9. That upon the effective date of this Resolution, Resolution No. 2023-6-5 is hereby rescinded in its entirety.

ADOPTED this 18th day of October 2023.

Marco Tule

President of the Inland Empire Utilities Agency* and of the Board of Directors thereof

ATTEST:

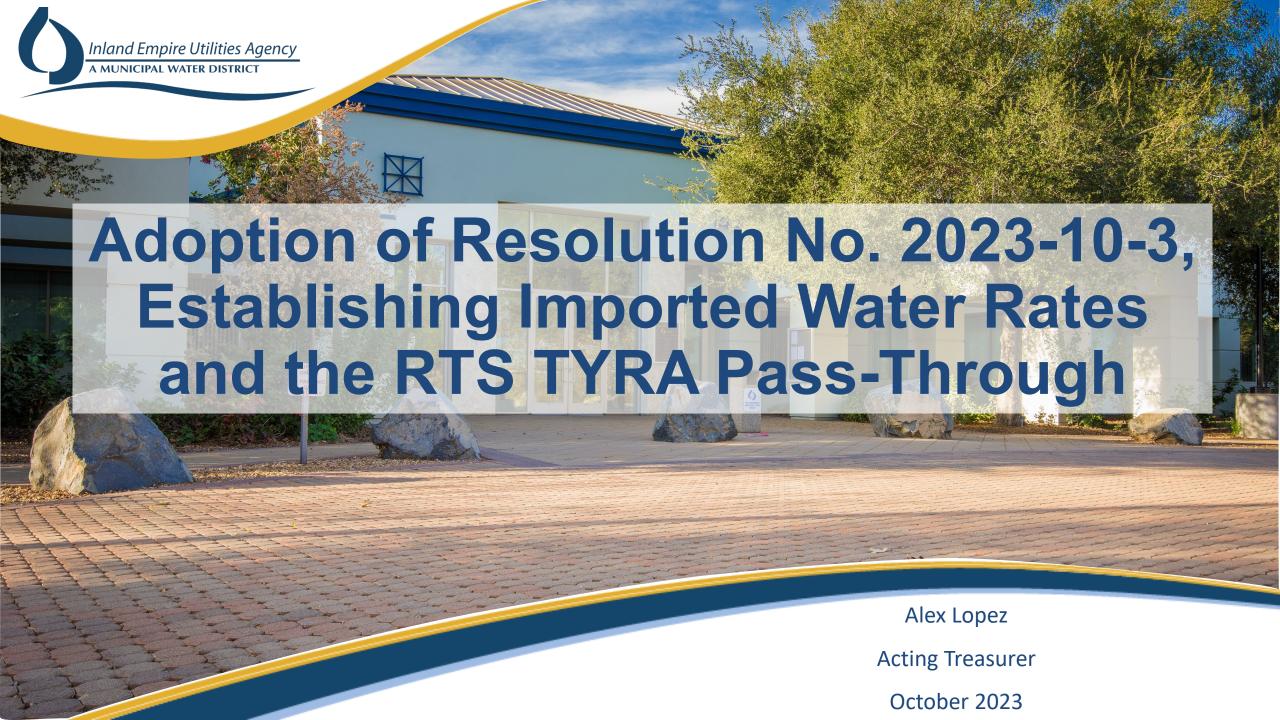
Jasmin A. Hall Secretary/ Treasurer of the Inland Empire Utilities Agency* and of the Board of Directors thereof

^{*}a Municipal Water District

^{**}In order to be eligible for supplemental water provision from MWD, parcels must have been annexed into the service areas of both MWD and the Agency

STATE OF CALIFORNIA))SS COUNTY OF SAN BERNARDINO)	
I, Jasmin A. Hall, Secretary/Treasurer of the Inland Empire Utilities Agency*, HEREBY CERTIFY that the foregoing Resolution being No. 2023-10-3, was adopted at a regular me on October 18, 2023, of said Agency* by the following vote:	
AYES: None NOES: None ABSTAIN: None ABSENT: None	
Jasmin A. Hall Secretary/Treasurer	
(SEAL) * A Municipal Water District	

Resolution No. 2023-10-3 Page 4 of 4





Background

- ➤ IEUA's Resolution 2023-6-5 was adopted on June 21, 2023 based on MWD's Board previously approved RTS and Capacity Charge rates and Standby Charge for FY 23/24
- MWD subsequently adjusted its FY 23/24 RTS Charges to incorporate DYY deliveries to IEUA, which were memorialized in an MWD member agency memo in June 2023
- This resolution would incorporate MWD's updated RTS Charges

v v	Adopted Resolution Io. 2023-6-5	Amended Resolution o. 2023-10-	Difference Inc/(Dec)
MWD RTS Obligation for FY:			
Calendar Yr (CY) 2023 TYRA	55,762	58,512	2,750
RTS Share	3.93%	4.12%	0.19%
Calendar Yr (CY) 2024 TYRA	54,932	59,973	5,041
RTS Share	3.87%	4.21%	0.34%
CY 2023 RTS Charge	\$ 154,000,000	\$ 154,000,000	\$ -
CY 2024 RTS Charge	\$ 167,000,000	\$ 167,000,000	\$ -
6 mths @ CY23 RTS Charge	\$ 3,026,283	\$ 3,169,387	\$ 143,104
6 mths @ CY24 RTS Charge	\$ 3,232,703	\$ 3,516,887	\$ 284,183
Total FY 2023-24 RTS Charge	\$ 6,258,986	\$ 6,686,273	\$ 427,286
Standby Charge Collection:	\$ 2,009,525	\$ 1,977,977	\$ (31,548)
IEUA (Adjusted) RTS Obligation:	\$ 4,249,462	\$ 4,708,296	\$ 458,834



Staff's Recommendation

Adopt Resolution No. 2023-10-3, Establishing Imported Water Rates and Readiness-to-Serve (RTS) Ten-Year Rolling Average (TYRA) Pass-Through retroactive to July 1, 2023, and rescinding Resolution No. 2023-6-5 adopted in June 2023.

Amendment to the rate resolution for FY 2023/24 is consistent with the Agency's business goal of Fiscal Responsibility in funding and appropriation.

ACTION ITEM

2C



Date: October 18, 2023

SSD

To: The Honorable Board of Directors **From:** Shivaji Deshmukh, General Manager

Committee:

Staff Contact: Christiana Daisy, Deputy General Manager

Subject: Polymer Chemical Contract Award

Executive Summary:

Polymer is a chemical used at the Agency to aid in sludge dewatering and thickening processes. Polymers act as a glue to create larger solids particles for a better solid-liquid separation. The use of polymer to thicken digested sludge reduces the hauling cost of biosolids and the off site discharge costs to the Non-Reclaimable Wastewater System. The sludge thickening process utilizes polymer to maintain digester health by thickening the incoming feed sludge. The thickening process optimizes the digester capacity that helps maintain compliance with the Code of Federal Regulations, Title 40, Part 503 - Standards for the Use or Disposal of Sewage Sludge.

Three proposals were received and each bidder proceeded to two phases of polymer testing. After review and consideration of proposals received and polymer test data, staff has determined that Solenis, LLC provides the best value to the Agency.

Staff's Recommendation:

- 1. Approve the award to provide the supply of polymer chemical, Contract No. 4600003418, to Solenis, LLC, for an eight-month contract, with four one-year renewal options, for a potential total contract term of four years and eight months for a not-to-exceed amount of \$17,000,000; and
- 2. Authorize the General Manager to execute the contract, subject to non-substantive changes.

Budget Impact Budgeted (Y/N): Y Amendment (Y/N): Y Amount for Requested Approval:

Account/Project Name:

N/A

Fiscal Impact (explain if not budgeted):

N/A

Prior Board Action:

The IEUA Board approved a five year contract with Aqua Ben Corporation for centrifuge polymer on September 25, 2018.

The IEUA Board approved a five year contract with Aqua Ben Corporation for sludge thickening polymer on November 16, 2016.

Environmental Determination:

Not Applicable

Business Goal:

The IEUA Polymer Chemical Contracts' are consistent with IEUA s Business Goal of Business Practices, specifically the Operations objective that IEUA is committed to sustainable cost containment of operating and capital costs.

Attachments:

Attachment 1 - PowerPoint Presentation


Attachment 2 - Solenis, LLC Contract 4600003418 (Click to Download)

Board-Rec No.: 23213



Purpose of Polymer





Raw Sludge Thickened Sludge

Polymers:

- Act as a glue to bind larger solids particles for a better solid-liquid separation
- Dissolved Air Floatation Thickener (DAFT):
 - Maintain digester health and capacity through thickening solids
 - Target total solids concentration of 5%
- Centrifuge Dewatering:
 - —Reduce hauling cost
 - Target total solids concentration of greater than 22%
 - Reduce off site discharge costs to the NRW system
 - Target 95% recovery rate

Background

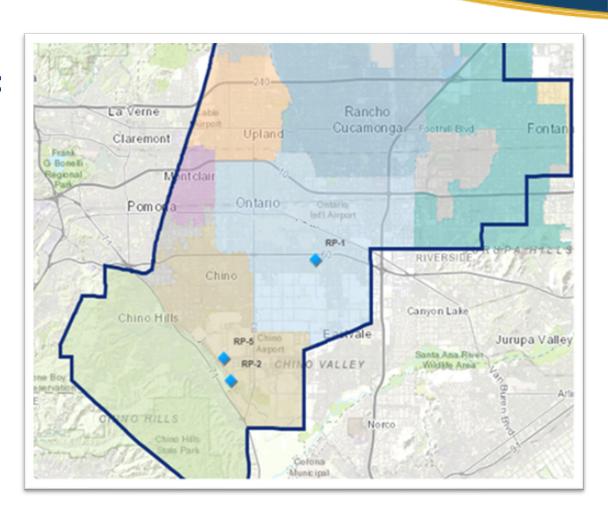


DAFT Sludge Thickening Polymer is used at:

- Regional Water Recycling Plant No. 1 (RP-1)
- Regional Water Recycling Plant No. 2 (RP-2)

Centrifuge Dewatering Polymer is used at:

- Regional Water Recycling Plant No. 1 (RP-1)
- Regional Water Recycling Plant No. 5 (RP-5)
 - —Upon completion of the RP-5 expansion







Chemical	Purpose
Sludge thickening polymer	 Used in dissolved air flotation thickeners for improving the solid-liquid separation
Dewatering polymer	Used in centrifuges for improving the solid-liquid separation
Sodium hypochlorite	Disinfection
Sodium bisulfite	Neutralize residual chlorine
Anti-struvite	Struvite prevention in centrate piping
Aluminum sulfate	Tertiary flocculation
Ferric chloride	H ₂ S management and primary clarifier settling





Chemical	Cost Justification	Agency Impact FY23/24
Sludge thickening polymer	Competitive bid	• Increase of 6%
Dewatering polymer	Competitive bid	• Increase of 3%
Sodium hypochlorite	Competitive bid	• Decrease of 9%
Sodium bisulfite	• CPI-U	• Increase of 5%
Anti-struvite	• CPI-U	• Increase of 5%
Aluminum sulfate	Sulfuric acidAlumina trihydrateFreight	• Increase of 34%
Ferric chloride	Hydrochloric acidFreight	• Increase of 36%

Proposal Results – Thickening and Dewatering Polymer



Proposals Received

Aqua Ben Corporation (Current Supplier)

Solenis, LLC

Univar Solutions

Evaluation Criteria

Comprehensive scoring with field testing

- Performance Results
- Estimated Yearly Cost
- Supplier Abilities

Contract Terms	Aqua Ben	Solenis, LLC	Univar Solutions
Eight-month fixed price	\$1.47/lb \$1.54/lb	\$1.67/lb \$1.70/lb	\$2.03/lb \$2.03/lb
Option year 1	1-5%	0-5%	0-5%
Option year 2	1-5%	0-5%	0-5%
Option year 3	1-5%	0-5%	0-5%
Option year 4	1-5%	0-5%	0-5%
Life Cycle Estimate (*includes hauling cost savings estimate)	\$14,300,000	\$14,200,000*	\$17,300,000*

Staff's Recommendation



- 1. Approve the award to provide the supply of polymer chemical, Contract No. 4600003418, to Solenis, LLC, for an eight-month contract, with four one-year renewal options, for a potential total contract term of four years and eight months for a not-to-exceed amount of \$17,000,000; and
- 2. Authorize the General Manager to execute the contract, subject to non-substantive changes.

The IEUA Polymer Chemical Contract is consistent with **IEUA's Business Goal of Business Practices**, specifically the Operations objective that IEUA is committed to sustainable cost containment of operating and capital costs.

ACTION ITEM

2D



Date: October 18, 2023

To: The Honorable Board of Directors From: Shivaji Deshmukh, General Manager

Staff Contact: Kristine Day, Assistant General Manager

Subject: FY 2023/24 First Quarter Budget Amendment

Executive Summary:

On June 21, 2023 the Board of Directors approved the Agency's FYs 2023/24 and 2024/25 Biennial Budget and the Ten-Year Capital Improvement Plan (TYCIP) 2023/24- 2032/33 which is consistent with the Agency's long term planning documents and the Board adopted IEUA Business Goals.

Beginning this fiscal year, staff will bring budget amendment requests to the Board each quarter. Finance staff worked with different Agency units to identify items needing budget augmentation including the annual carry forward open encumbrances and commitments from Fiscal Year (FY) 2022/23 to FY 2023/24.

A total FY 2023/24 budget amendment of \$18,098,145 and a total project budget amendment of \$14,389,500 is requested for the first quarter of FY 2023/24.

Staff's Recommendation:

- 1. Amend the annual budget for 69 projects in the amount of \$18,098,147 and amend the total project budget for 20 projects in the amount of \$14,389,500 in various funds; and
- 2. Adopt Resolution No. 2023-10-1, approving the Agency's FY 2023/24 amended budget.

Budget Impact Budgeted (Y/N): Y Amendment (Y/N): Y Amount for Requested Approval: \$ 0 Account/Project Name:

Fiscal Impact (explain if not budgeted):

If approved, the FY 2023/24 budget will be augmented by \$18,098,145 in the respective funds and major account categories (capital and operations & maintenance) as detailed in Attachment A.

Full account coding (internal AP purposes only): - - - Project No.:

Prior Board Action:

On June 21, 2023, the Board adopted the Agency's Biennial Budget for Fiscal Years (FYs) 2023/24 and 2024/25 and the FYs 2023/24 - 2032/33 TYCIP.

Environmental Determination:

Not Applicable

Business Goal:

Approval of the First Quarter Budget Amendment is consistent with IEUA's Business Goal of Fiscal Responsibility and maintaining prudent budgetary controls.

Attachments:

Attachment 1 - Background

Attachment 2 - Resolution No. 2023-10-1

Attachment 3 - Powerpoint

Board-Rec No.: 23222



Background

Subject: Fiscal Year 2023/24 First Quarter Budget Amendment

BACKGROUND

On June 21, 2023, the Board of Directors approved the Agency's FYs 2023/24 and 2024/25 Biennial Budget and the Ten-Year Capital Improvement Plan (TYCIP) 2023/24 - 2032/33 which is consistent with the Agency's long term planning documents and the Board adopted IEUA Business Goals.

In compliance with the Agency's Fiscal Control Ordinance 102 and Policy A-81, Fiscal Year End Carry Forward of Encumbrances and Related Budget, a review is done at the end of the fiscal year to determine whether any budget adjustments are needed to meet changes in certain assumptions or conditions. Finance staff worked with different units to identify items needing budget augmentation including open encumbrances and commitments from Fiscal Year (FY) 2022/23 to be carried forward to FY 2023/24. A summary of the total annual budget amendment and the total project budget amendment request is shown in Table 1.

Table 1: Budget Amendment Summary by Fund (\$ in Millions)

Fund	Adopted FY 2023/24 Budget	Proposed Amendment	Amended FY 2023/24 Budget	Current Total Project Budget	Proposed Amendment	Amended Total Project Budget
Administrative Services	\$1.70	\$1.82	\$3.52	\$14.85	\$0.00	\$14.85
Recharge Water	2.77	2.93	5.70	33.53	0.00	33.53
Non-Reclaimable Wastewater	2.72	1.08	3.80	11.33	0.00	11.33
Recycled Water	2.33	0.27	2.60	6.34	2.00	8.34
Water Resources	0.47	4.56	5.03	3.92	9.05	12.97
Regional Wastewater O&M	4.26	7.23	11.49	56.82	1.89	58.71
Regional Wastewater Capital	1.28	0.20	1.48	18.98	1.45	20.43
Total	\$15.53	\$18.09	\$33.62	\$145.77	\$14.39	\$160.16

First Quarter Budget Amendment line-item detail is shown in Attachment A included at the end of this document.

Pursuant to Fiscal Ordinance 102, total project budgets need to be amended to reflect changes in the overall projections. After the adoption of the TYCIP and the accumulated project costs through FY 2022/23 were entered, the projections of some total project costs have changed. The proposed total project budget has been determined in collaboration with the project managers for each project. The total project budget amendment request for capital projects is \$5,050,000. The

requested augmentation to the total project budgets will have no fiscal impact to the annual appropriation for the amended FY 2023/24 budget.

Staff is requesting two non-capital operations and maintenance projects be added to the FY 2023/24 budget. The first, WU24016 Turnkey Turf Transformation project is 100% grant-funded by the Department of Water Resources. This is a multi-year program that will identify and replace non-functional turf (NFT) in highly visible, non-residential sites across the service areas of the Inland Empire Utilities Agency, Calleguas Municipal Water District, Las Virgenes Municipal Water District, and Upper San Gabriel Valley Municipal Water District. The Agency will serve as the program administrator and implementor, on behalf of the other four agencies. The Turnkey Turf Transformation Project is expected to transform over 1 million sq. ft. of NFT on selected sites through a combination of turf removal, landscape design and implementation, irrigation upgrades, and more. The grant will cover costs associated with administration, a public relations campaign, a water savings study, and landscape services. As such a \$2.8 million fiscal year budget and a \$8.5 million total project budget augmentation is requested for the Water Resources fund to complete this project.

Additionally, staff is requesting a new project, EN24050 Solids Handling Lease, with a total project budget of \$250,000 be approved and a \$175,000 annual project budget be established in FY 2023/24 in the Regional Wastewater Operations and Maintenance fund. Currently the RP-5 Solids Handling Facility is unused, the Agency would like to enter into a long-term lease agreement to place the asset in use by leasing the facility. The amended budget would fund staff time to issue an RFP to the public and review the proposals received to determine which entity is best suited to lease the facility. This will help generate additional funds for the Agency and ensure the land and facility do not continue to remain idle.

A \$620,000 fiscal year and total project budget amendment for six non-capital operations & maintenance projects is requested to cover additional costs for completion of hydraulic modeling and to satisfy a Water Use Efficiency business model agreement to budget each year customer agency unspent flex fund budgets. The proposed amendments requested in the Water Resources fund total \$575,000 and Regional Operations and Maintenance fund totals \$45,000.

Non-capital project EN24009 Agency Wide Office Furniture was approved in June 2023 as part of the TYCIP with a fiscal year budget of \$120,000. Recently, it was determined that a portion of project EN24009 should be capitalized. Staff is requesting approval for a fiscal year and total project budget transfer of \$60,000 from the Administrative Services operations and maintenance budget to new capital project FM24010 Agency Wide Office Furniture. Approval of this transfer will reduce the operations and maintenance budget and increase the capital budget.

An encumbrance is a reservation or earmark of budgeted funds for obligations arising from purchase orders, contracts, leases, or approved non-purchase order commitments. Encumbrances improve budgetary control by treating commitments as expenditures and reducing the budget amount available for spending. Encumbrances are not actual expenditures until goods and services are received, therefore, special treatment is required for open encumbrances if appropriations (budget) lapse at the end of the fiscal year. In this case, encumbrances to be honored in the following fiscal year, along with corresponding budget, need to be carried forward. Non-encumbered requests refer to the unexpended budget from the prior fiscal year that is needed to support ongoing obligations in the current fiscal year. The Agency's Fiscal Control Ordinance

established that both encumbered and non-encumbered requests for carry forward must be approved by the Board of Directors.

The proposed carry forward amount of \$14,478,314 is comprised of \$6,519,336 for capital projects, and \$7,958,978 for non-capital projects.

The Agency's accounting treatment of budget carry forwards for open encumbered and non-encumbered commitments at fiscal year-end is consistent with the accounting standards prescribed by the National Council on Government Accounting Statement #1, and the Governmental Accounting Standards Board (GASB), and affirmed by the Agency's external auditors.



Background

Attachment A

Attachment A										
Fund	Project Number	Description	Adopted Budget	Requested Change	Amended Budget	Current Total Project	Requested Change	New total Project	Justification	
NON-CAPITAI	L PROJECTS	S								
A 1	FM24009	Agency Wide Office Furniture	\$120,000	(\$60,000)	\$60,000	\$120,000	(\$60,000)	\$60,000	Transfer budget to capital project FM24010	
Administrative Services	EN23099	CIPO Enhancements	0	50,000	50,000	125,000	0	125,000	Annual CF	
Services	IS21020	ERP Readiness Assessment	0	2,775	2,775	110,000	0	110,000	Annual CF	
Recharge Water	EN23113	RW/GWR Safety Work	820,000	107,482	927,482	1,020,000	0	1,020,000	Annual CF	
	EN19030	Rec Asset Management	100,000	38,430	138,430	1,087,510	0	1,087,510	Annual CF	
	EN19051	Recharge Water Hydraulic Modeling	0	67,902	67,902	702,534	0	702,534	Annual CF	
	EN21051	Ely Monitoring Well	10,000	6,407	16,407	379,999	0	379,999	Annual CF	
Recycled Water	EN23017	WC Emergency O&M Projects	0	55,908	55,908	225,000	0	225,000	Annual CF	
	EN23090	WC On-Call /Small Projects	250,000	53,439	303,439	500,000	0	500,000	Annual CF	
	WR21031	Recycled Water Rate Study	0	46,353	46,353	200,000	0	200,000	Annual CF	
	WU24005	Large Landscape Retrofit	50,000	15,000	65,000	50,000	15,000	65,000		
	WU24006	CII Device Rebates	5,000	79,000	84,000	5,000	79,000	84,000		
	WU24011	Contract Agency Administered projects	285,378	72,000	357,378	285,378	72,000	357,378	Water Use Efficiency agreement to carry forward unspent flex	
	WU24013	CII Turf Replacement	5,000	192,000	197,000	5,000	192,000	197,000	funds	
	WU24014	Residential Turf Replacement	5,000	217,000	222,000	5,000	217,000	222,000		
Water Resources	WR24016	Turnkey Turf Transformation	0	2,824,833	2,824,833	0	8,474,500	8,474,500	Approve new project, 100% DWR grant funded	
Water	WR20004	Garden in Every School	0	6,033	6,033	25,390	0	25,390	Annual CF	
Resources	WR22004	Garden in Every School	0	4,500	4,500	45,000	0	45,000	Annual CF	
	WR23004	Discover Env. Water	115,356	248,612	363,968	711,425	0	711,425	Annual CF	
	WU22001	WUE General Program	0	398,500	398,500	538,695	0	538,695	Annual CF	
	WU23002	CBWCD LEAP	0	21,400	21,400	27,462	0	27,462	Annual CF	
	WU23004	Large Landscape Ret	0	117,772	117,772	316,520	0	316,520	Annual CF	
_	WR23010	Residential Pressure	0	18,813	18,813	112,488	0	112,488	Annual CF	
	WU23012	Residential Small Site	0	112,595	112,595	620,160	0	620,160	Annual CF	

Fund	Project Number	Description	Adopted Budget	Requested Change	Amended Budget	Current Total Project	Requested Change	New total Project	Justification
	WU23018	Landscape Irrigation	0	86,001	86,001	638,152	0	638,152	Annual CF
	WU23020	Residential Turf Replace	0	150,000	150,000	535,225	0	535,225	Annual CF
Regional Wastewater O&M	EN24050	Solids Handling Lease	0	175,000	175,000	0	250,000	250,000	Approve new project to fund staff time to issue RFP and lease facility
	EN24041	Regional Sewer Hydraulic Modeling	40,000	45,000	45,000	40,000	45,000	85,000	Increase annual and total project budget to complete model updates
	EN16021	TCE Plume Cleanup	0	1,909,425	1,909,425	31,639,618	0	31,639,618	Annual CF
	EN19023	Asset Management Planning Document	0	30,653	30,653	1,196,146	0	1,196,146	Annual CF
	EN19024	Regional System Asset Management	0	281,897	281,897	3,919,419	0	3,919,419	Annual CF
	EN20034	RO On-Call/Small Projects FY 19/20	87,600	5,126	92,726	800,000	0	800,000	Annual CF
	EN20038	Agency Wide Pavement Management Study	0	35,653	35,653	340,000	0	340,000	Annual CF
	EN21058	Regional Sewer-Hydraulic Modeling	0	953	953	100,000	0	100,000	Annual CF
	EN22037	Prado De-Chlorination Station Inundation	0	142,573	142,573	380,000	0	380,000	Annual CF
Regional Wastewater	EN22053	RO On-Call/Small Projects FY 21/22	0	370,281	370,281	565,000	0	565,000	Annual CF
O&M	EN22054	RO Safety On-Call/Small Projects FY 21/22	0	169,146	169,146	405,000	0	405,000	Annual CF
	EN23019	RO Emergency O&M Projects FY 22/23	0	213,277	213,277	500,000	0	500,000	Annual CF
	EN23021	Agency Wide Infiltration and Inflow Study	300,000	300,000	600,000	600,000	0	600,000	Annual CF
	EN23026	RO Assessment Projects	150,000	143,597	293,597	1,500,000	0	1,500,000	Annual CF
	EN23066	Preserve Lift Station Improvements	698,000	324,341	1,022,341	1,050,000	0	1,050,000	Annual CF
	EN23088	RO On-Call/Small Projects FY 22/23	122,500	829,910	952,410	1,265,000	0	1,265,000	Annual CF
	EN23089	RO Safety On-Call/Small Projects FY22/23	0	425,826	425,826	500,000	0	500,000	Annual CF
	IS21007	WW Cybersecurity Assessment	0	70,380	70,380	75,000	0	75,000	Annual CF
	PA22003	Agency Wide Paving	300,000	510,913	810,913	3,735,000	0	3,735,000	Annual CF
	PL19002	Regional Contract Facilitation	0	50,287	50,287	865,467	0	865,467	Annual CF

Func	d	Project Number	Description	Adopted Budget	Requested Change	Amended Budget	Current Total Project	Requested Change	New total Project	Justification
		PL23001	PFAS Investigation	0	76,674	76,674	250,000	0	250,000	Annual CF
		PL23004	Wastewater Flow and Loading Study	100,000	450,689	550,689	600,000	0	600,000	Annual CF
		PL23007	RO Planning Documents	0	24,454	24,454	123,000	0	123,000	Annual CF
Total Noi	Total Non-Capital Request		\$3,563,834	\$11,518,810	\$15,082,644	\$58,839,588	\$9,284,500	\$68,124,088		

Fund	Project Number	Description	Adopted Budget	Requested Change	Amended Budget	Current Total Project	Requested Change	New total Project	Justification
CAPITAL PRO	JECTS								
	FM24010	Agency Wide Office Furniture	\$0	\$60,000	\$60,000	\$0	\$60,000	\$60,000	Transfer budget from non-capital project FM24009
	EN21020	Oracle P6 Migration and Web Hosting Serv	206,000	180,630	386,630	545,500	0	545,500	Annual CF
	EN23003	Central Plant Cooling Tower Replacement	420,000	415,758	835,758	3,000,000	0	3,000,000	Annual CF
	EN23034	Agencywide EV Charging Stations	600,000	499,297	1,099,297	1,100,000	0	1,100,000	Annual CF
Administrative Services	EN23039	Lab Rooms Temperature Variation	0	237,948	237,948	240,000	0	240,000	Annual CF
	EN23100	Headquarter B Additional Office Space	0	47,964	47,964	75,000	0	75,000	Annual CF
	EN23102	RP-1 New Parking Lot	100,000	53,231	153,231	1,248,465	0	1,248,465	Annual CF
	EP22004	Agency Wide Vehicle Replacement	0	104,350	104,350	1,867,256	0	1,867,256	Annual CF
	FM21005	Structural Agency Wide Roofing Phase II	250,000	228,573	478,573	6,416,308	0	6,416,308	Annual CF
	EN21057	Recharge Basin Clean-up of Illegally Dumping	145,898	174	146,072	552,978	0	552,978	Annual CF
Recharge Water	RW15003	Recharge Master Plan Update	1,800,000	2,812,587	4,612,587	27,938,033	0	27,938,033	Annual CF
W dici	RW15004	Lower Day Basin Improvements (RMPU PID 1	0	11,550	11,550	4,014,958	0	4,014,958	Annual CF
Non- Reclaimable	EN20064	North Sewer North Trunk Sewer Siphon Replacement	2,385,000	1,071,103	3,456,103	4,572,126	0	4,572,126	Annual CF
Wastewater	EN22020	Philadelphia Lift Station Pump Upgrades	335,000	10,112	345,112	6,762,142	0	6,762,142	Annual CF

Fund	Project Number	Description	Adopted Budget	Requested Change	Amended Budget	Current Total Project	Requested Change	New total Project	Justification
Recycled	EN23067	Hickory Basin Replacement Monitoring Well	525,000	0	525,000	653,100	1,200,000	1,853,100	Increase total project budget, drilling expense increase to penetrate two aquifer layers
Water	EN23123	RP-4 Outfall Valve Replacement & Blow Off Valve Upgrade	1,450,000	0	1,450,000	2,587,886	800,000	3,387,886	Increase total project budget, due to additional scope items and design consultant not originally budgeted
	EN21042	RP-1 East Influent Gate Replacement	150,000	0	150,000	666,117	30,000	696,117	Increase total project budget, due to several change orders
	EN21056	RP-1 Evaporation Cooling for Aeration Blower Building	760,000	0	760,000	1,371,732	500,000	1,871,732	Increase total project budget, design revisions increasing project scope
	EN23035	CCWRF RAS Header Replacement	180,000	0	180,000	380,000	50,000	430,000	Increase total project budget, additional consultants for PDR needed
Regional Wastewater O&M	EN23038	CCWRF HVAC System Upgrade	199,000	0	199,000	257,577	20,000	277,577	Increase total project budget, increase contingencies during PDR
O&M	EN24020	RP-1 Dewatering Centrate Pumps	500,000	0	500,000	1,394,353	1,000,000	2,394,353	Increase total project budget, due to additional scope items and centrate line clean out needs
	EP22003	South Major Facilities Repair & Replace	0	54,250	54,250	395,000	0	395,000	Annual CF
	EP23003	South Facilities Repair/Replacement	0	59,779	59,779	250,000	0	250,000	Annual CF
	FM23001	Heavy Equipment Replacement	670,000	529,574	1,199,574	1,655,000	0	1,655,000	Annual CF
	EN18006	RP-1 Flare Improvement	116,000	0	116,000	9,200,000	450,000	9,650,000	Increase total project budget, revised construction costs due to blower issue and increase inspection
Regional Wastewater	EN19025	Regional Force Main Improvement	685,000	0	685,000	4,807,327	920,000	5,727,327	Increase total project budget, due to material and other construction delays
Capital	EN23005	CCWRF Filter Effluent Sodium Hypochlorite Modification	180,000	0	180,000	112,975	75,000	187,975	Increase total project budget, due to higher construction bids
	IS22006	SCADA Network Infrastructure Replacement	300,000	108,817	408,817	4,300,000	0	4,300,000	Annual CF

Fund	Project Number	Description	Adopted Budget	Requested Change	Amended Budget	Current Total Project	Requested Change	New total Project	Justification
	IS22007	RP-1 and RP-2 Distributed Control System Upgrade	0	71,926	71,926	420,000	0	420,000	Annual CF
	IS22008	Operations Electronic Logbook	0	21,712	21,712	140,000	0	140,000	Annual CF
Total Capital Request		\$11,956,898	\$6,579,335	\$18,536,233	\$86,923,833	\$5,105,000	\$92,028,833		
Grand Total Project Requests			\$15,520,732	\$18,098,145	\$33,618,877	\$145,763,421	\$14,389,500	\$160,152,921	

RESOLUTION NO. 2023-10-1

RESOLUTION OF THE BOARD OF DIRECTORS OF THE INLAND EMPIRE UTILITIES AGENCY*, SAN BERNARDINO COUNTY, CALIFORNIA, APPROVING AND ADOPTING ITS AMENDED BUDGET FOR FISCAL YEAR 2023/24.

NOW, THEREFORE, the Board of Directors of the Inland Empire Utilities Agency* does hereby RESOLVE, DETERMINE AND ORDER AS FOLLOWS:

Section 1. That this Board of Directors hereby approves and adopts the amended budget for Fiscal Years 2023/24, subject to any regulatory reform, or action of the State legislature that would have negative impact on the Agency's revenues and expenditures.

Section 2. Upon adoption of this resolution, the budget is amended in accordance with Attachment A.

ADOPTED this 18th day of October 2023.

Marco Tule President of the Inland Empire Utilities Agency* and of the Board of Directors

thereof

ATTEST:

Jasmin A. Hall Secretary/ Treasurer of the Inland Empire Utilities Agency* and of the Board of Directors thereof

^{*}A Municipal Water District

Resolution No. 2023-10-1 Page 2 of 7
STATE OF CALIFORNIA)
COUNTY OF SAN BERNARDINO)
I, Jasmin A. Hall, Secretary/Treasurer of the Inland Empire Utilities Agency*,
DO HEREBY CERTIFY that the foregoing Resolution being No. 2023-10-1 was adopted
at a regular meeting on October 18, 2023, of said Agency* by the following vote:
AYES:
NOES:
ABSTAIN:
ABSENT:
Jasmin A. Hall Secretary/Treasurer
(SEAL)
* A Municipal Water District

Attachment A

Attachment			Adopted	Requested	Amended	Current	Requested	New total	
Fund	Project Number	Description	Adopted Budget	Change	Amenaea Budget	Total Project	Change	New total Project	Justification
NON-CAPITAI		S		g-					
A 1ii	FM24009	Agency Wide Office Furniture	\$120,000	(\$60,000)	\$60,000	\$120,000	(\$60,000)	\$60,000	Transfer budget to capital project FM24010
Administrative Services	EN23099	CIPO Enhancements	0	50,000	50,000	125,000	0	125,000	Annual CF
	IS21020	ERP Readiness Assessment	0	2,775	2,775	110,000	0	110,000	Annual CF
Recharge Water	EN23113	RW/GWR Safety Work	820,000	107,482	927,482	1,020,000	0	1,020,000	Annual CF
	EN19030	Rec Asset Management	100,000	38,430	138,430	1,087,510	0	1,087,510	Annual CF
	EN19051	Recharge Water Hydraulic Modeling	0	67,902	67,902	702,534	0	702,534	Annual CF
	EN21051	Ely Monitoring Well	10,000	6,407	16,407	379,999	0	379,999	Annual CF
Recycled Water	EN23017	WC Emergency O&M Projects	0	55,908	55,908	225,000	0	225,000	Annual CF
	EN23090	WC On-Call /Small Projects	250,000	53,439	303,439	500,000	0	500,000	Annual CF
	WR21031	Recycled Water Rate Study	0	46,353	46,353	200,000	0	200,000	Annual CF
	WU24005	Large Landscape Retrofit	50,000	15,000	65,000	50,000	15,000	65,000	Water Use Efficiency agreement to carry forward unspent flex
	WU24006	CII Device Rebates	5,000	79,000	84,000	5,000	79,000	84,000	
	WU24011	Contract Agency Administered projects	285,378	72,000	357,378	285,378	72,000	357,378	
	WU24013	CII Turf Replacement	5,000	192,000	197,000	5,000	192,000	197,000	funds
	WU24014	Residential Turf Replacement	5,000	217,000	222,000	5,000	217,000	222,000	
Water	WR24016	Turnkey Turf Transformation	0	2,824,833	2,824,833	0	8,474,500	8,474,500	Approve new project, 100% DWR grant funded
Resources	WR20004	Garden in Every School	0	6,033	6,033	25,390	0	25,390	Annual CF
Water	WR22004	Garden in Every School	0	4,500	4,500	45,000	0	45,000	Annual CF
Resources	WR23004	Discover Env. Water	115,356	248,612	363,968	711,425	0	711,425	Annual CF
	WU22001	WUE General Program	0	398,500	398,500	538,695	0	538,695	Annual CF
	WU23002	CBWCD LEAP	0	21,400	21,400	27,462	0	27,462	Annual CF
7	WU23004	Large Landscape Ret	0	117,772	117,772	316,520	0	316,520	Annual CF
	WR23010	Residential Pressure	0	18,813	18,813	112,488	0	112,488	Annual CF
	WU23012	Residential Small Site	0	112,595	112,595	620,160	0	620,160	Annual CF
	WU23018	Landscape Irrigation	0	86,001	86,001	638,152	0	638,152	Annual CF
	WU23020	Residential Turf Replace	0	150,000	150,000	535,225	0	535,225	Annual CF

Resolution No. 2023-10-1 Page 4 of 7

Fund	Project Number	Description	Adopted Budget	Requested Change	Amended Budget	Current Total Project	Requested Change	New total Project	Justification
Regional Wastewater O&M	EN24050	Solids Handling Lease	0	175,000	175,000	0	250,000	250,000	Approve new project to fund staff time to issue RFP and lease facility
	EN24041	Regional Sewer Hydraulic Modeling	40,000	45,000	45,000	40,000	45,000	85,000	Increase annual and total project budget to complete model updates
	EN16021	TCE Plume Cleanup	0	1,909,425	1,909,425	31,639,618	0	31,639,618	Annual CF
	EN19023	Asset Management Planning Document	0	30,653	30,653	1,196,146	0	1,196,146	Annual CF
	EN19024	Regional System Asset Management	0	281,897	281,897	3,919,419	0	3,919,419	Annual CF
	EN20034	RO On-Call/Small Projects FY 19/20	87,600	5,126	92,726	800,000	0	800,000	Annual CF
	EN20038	Agency Wide Pavement Management Study	0	35,653	35,653	340,000	0	340,000	Annual CF
	EN21058	Regional Sewer-Hydraulic Modeling	0	953	953	100,000	0	100,000	Annual CF
D : 1	EN22037	Prado De-Chlorination Station Inundation	0	142,573	142,573	380,000	0	380,000	Annual CF
Regional Wastewater	EN22053	RO On-Call/Small Projects FY 21/22	0	370,281	370,281	565,000	0	565,000	Annual CF
O&M	EN22054	RO Safety On-Call/Small Projects FY 21/22	0	169,146	169,146	405,000	0	405,000	Annual CF
	EN23019	RO Emergency O&M Projects FY 22/23	0	213,277	213,277	500,000	0	500,000	Annual CF
	EN23021	Agency Wide Infiltration and Inflow Study	300,000	300,000	600,000	600,000	0	600,000	Annual CF
	EN23026	RO Assessment Projects	150,000	143,597	293,597	1,500,000	0	1,500,000	Annual CF
	EN23066	Preserve Lift Station Improvements	698,000	324,341	1,022,341	1,050,000	0	1,050,000	Annual CF
	EN23088	RO On-Call/Small Projects FY 22/23	122,500	829,910	952,410	1,265,000	0	1,265,000	Annual CF
	EN23089	RO Safety On-Call/Small Projects FY22/23	0	425,826	425,826	500,000	0	500,000	Annual CF
	IS21007	WW Cybersecurity Assessment	0	70,380	70,380	75,000	0	75,000	Annual CF
	PA22003	Agency Wide Paving	300,000	510,913	810,913	3,735,000	0	3,735,000	Annual CF

Resolution No. 2023-10-1 Page 5 of 7

Fund	Project Number	Description	Adopted Budget	Requested Change	Amended Budget	Current Total Project	Requested Change	New total Project	Justification
	PL19002	Regional Contract Facilitation	0	50,287	50,287	865,467	0	865,467	Annual CF
	PL23001	PFAS Investigation	0	76,674	76,674	250,000	0	250,000	Annual CF
	PL23004	Wastewater Flow and Loading Study	100,000	450,689	550,689	600,000	0	600,000	Annual CF
	PL23007	RO Planning Documents	0	24,454	24,454	123,000	0	123,000	Annual CF
Total Non-Cap	Total Non-Capital Request			\$11,518,810	\$15,082,644	\$58,839,588	\$9,284,500	\$68,124,088	

Fund	Project Number	Description	Adopted Budget	Requested Change	Amended Budget	Current Total Project	Requested Change	New total Project	Justification
CAPITAL PRO	JECTS								
	FM24010	Agency Wide Office Furniture	\$0	\$60,000	\$60,000	\$0	\$60,000	\$60,000	Transfer budget from non-capital project FM24009
	EN21020	Oracle P6 Migration and Web Hosting Serv	206,000	180,630	386,630	545,500	0	545,500	Annual CF
	EN23003	Central Plant Cooling Tower Replacement	420,000	415,758	835,758	3,000,000	0	3,000,000	Annual CF
	EN23034	Agencywide EV Charging Stations	600,000	499,297	1,099,297	1,100,000	0	1,100,000	Annual CF
Administrative Services	EN23039	Lab Rooms Temperature Variation	0	237,948	237,948	240,000	0	240,000	Annual CF
	EN23100	Headquarter B Additional Office Space	0	47,964	47,964	75,000	0	75,000	Annual CF
	EN23102	RP-1 New Parking Lot	100,000	53,231	153,231	1,248,465	0	1,248,465	Annual CF
	EP22004	Agency Wide Vehicle Replacement	0	104,350	104,350	1,867,256	0	1,867,256	Annual CF
	FM21005	Structural Agency Wide Roofing Phase II	250,000	228,573	478,573	6,416,308	0	6,416,308	Annual CF
	EN21057	Recharge Basin Clean-up of Illegally Dumping	145,898	174	146,072	552,978	0	552,978	Annual CF
Recharge Water	RW15003	Recharge Master Plan Update	1,800,000	2,812,587	4,612,587	27,938,033	0	27,938,033	Annual CF
water	RW15004	Lower Day Basin Improvements (RMPU PID 1	0	11,550	11,550	4,014,958	0	4,014,958	Annual CF
Non-	EN20064	North Sewer North	2,385,000	1,071,103	3,456,103	4,572,126	0	4,572,126	Annual CF

Resolution No. 2023-10-1 Page 6 of 7

Fund	Project Number	Description	Adopted Budget	Requested Change	Amended Budget	Current Total Project	Requested Change	New total Project	Justification
Reclaimable Wastewater		Trunk Sewer Siphon Replacement							
	EN22020	Philadelphia Lift Station Pump Upgrades	335,000	10,112	345,112	6,762,142	0	6,762,142	Annual CF
Recycled	EN23067	Hickory Basin Replacement Monitoring Well	525,000	0	525,000	653,100	1,200,000	1,853,100	Increase total project budget, drilling expense increase to penetrate 2 aquifer layers
Water	EN23123	RP-4 Outfall Valve Replacement & Blow Off Valve Upgrade	1,450,000	0	1,450,000	2,587,886	800,000	3,387,886	Increase total project budget, due to additional scope items and design consultant not originally budgeted
	EN21042	RP-1 East Influent Gate Replacement	150,000	0	150,000	666,117	30,000	696,117	Increase total project budget, due to several change orders
	EN21056	RP-1 Evaporation Cooling for Aeration Blower Building	760,000	0	760,000	1,371,732	500,000	1,871,732	Increase total project budget, design revisions increasing project scope
	EN23035	CCWRF RAS Header Replacement	180,000	0	180,000	380,000	50,000	430,000	Increase total project budget, additional consultants for PDR needed
Regional Wastewater O&M	EN23038	CCWRF HVAC System Upgrade	199,000	0	199,000	257,577	20,000	277,577	Increase total project budget, increase contingencies during PDR
Oœivi	EN24020	RP-1 Dewatering Centrate Pumps	500,000	0	500,000	1,394,353	1,000,000	2,394,353	Increase total project budget, due to additional scope items and centrate line clean out needs
	EP22003	South Major Facilities Repair & Replace	0	54,250	54,250	395,000	0	395,000	Annual CF
	EP23003	South Facilities Repair/Replacement	0	59,779	59,779	250,000	0	250,000	Annual CF
	FM23001	Heavy Equipment Replacement	670,000	529,574	1,199,574	1,655,000	0	1,655,000	Annual CF
Regional Wastewater	EN18006	RP-1 Flare Improvement	116,000	0	116,000	9,200,000	450,000	9,650,000	Increase total project budget, revised construction costs due to blower issue and increase inspection
Capital	EN19025	Regional Force Main Improvement	685,000	0	685,000	4,807,327	920,000	5,727,327	Increase total project budget, due material and other construction delays

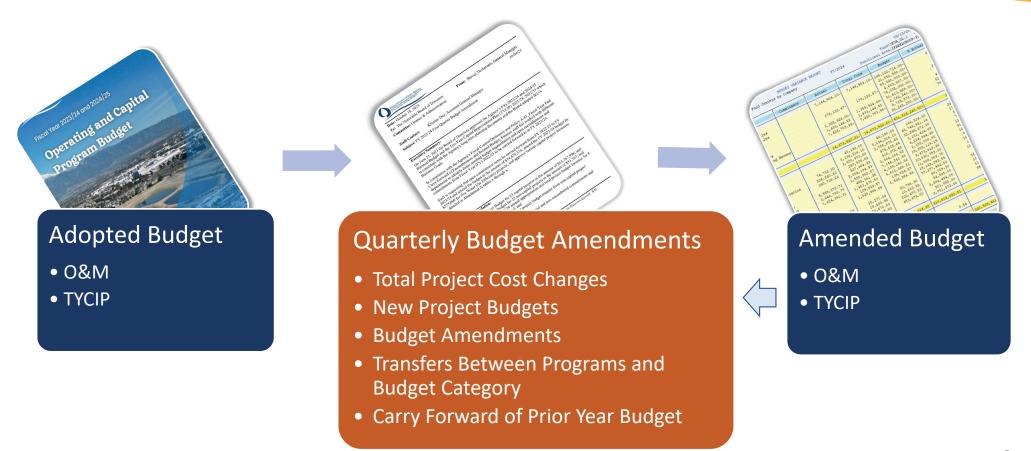
Resolution No. 2023-10-1 Page 7 of 7

Fund	Project Number	Description	Adopted Budget	Requested Change	Amended Budget	Current Total Project	Requested Change	New total Project	Justification
	EN23005	CCWRF Filter Effluent Sodium Hypochlorite Modification	180,000	0	180,000	112,975	75,000	187,975	Increase total project budget, due to higher construction bids
	IS22006	SCADA Network Infrastructure Replacement	300,000	108,817	408,817	4,300,000	0	4,300,000	Annual CF
	IS22007	RP-1 and RP-2 Distributed Control System Upgrade	0	71,926	71,926	420,000	0	420,000	Annual CF
	IS22008	Operations Electronic Logbook	0	21,712	21,712	140,000	0	140,000	Annual CF
Total Car	oital Request		\$11,956,898	\$6,579,335	\$18,536,233	\$86,923,833	\$5,105,000	\$92,028,833	
Grand Total	Grand Total Project Requests			\$18,098,145	\$33,618,877	\$145,763,421	\$14,389,500	\$160,152,921	





Change in Budget Amendment Process





FY 2023/24 First Quarter Budget Amendment Summary by Fund (\$ in Millions)

- Pursuant to Ordinance 102 Fiscal Control
- FY 23/24 Annual project budget adjustment of \$18.1 million for 69 projects
- FY 23/24 Total project budget adjustment of \$14.4 million for 20 projects

Fund	Adopted FY 2023/24 Budget	Proposed Amendment	Amended FY 2023/24 Budget	Current Total Project Budget	Proposed Amendment	Amended Total Project Budget
Administrative Services	\$1.70	\$1.82	\$3.52	\$14.85	\$0.00	\$14.85
Recharge Water	2.77	2.93	5.70	33.53	0.00	33.53
Non-Reclaimable Wastewater	2.72	1.08	3.80	11.33	0.00	11.33
Recycled Water	2.33	0.27	2.60	6.34	2.00	8.34
Water Resources	0.47	4.56	5.03	3.92	9.05	12.97
Regional Wastewater O&M	4.26	7.23	11.49	56.82	1.89	58.71
Regional Wastewater Capital	1.28	0.20	1.48	18.98	1.45	20.43
Grand Total	\$15.53	\$18.09	\$33.62	\$145.77	\$14.39	\$160.16

Total Project Budget Amendment - Capital Summary by Fund (\$ in Millions)



- No current fiscal year impact to the adopted capital budget
- \$5.0M total project budget increase for 10 capital projects across 3 funds

			FY 2023/24 Annual Budget		Total Project Budget			
Fund	Project Number	Project Description	Adopted FY 23/24 Budget	Proposed Amendment	Amended FY 2023/24 Budget	Current Total Project Budget	Proposed Amendment	Amended Total Project Budget
WC	EN23067	Hickory Basin Replacement Monitoring Well	\$0.52	\$0.00	\$0.52	\$0.65	\$1.20	\$1.85
VVC	EN23123	RP-4 Outfall Valve Replace & Blower Upgrade	1.45	0.00	1.45	2.59	0.80	3.39
	EN21042	RP-1 East Influent Gate Replacement	0.15	0.00	0.15	0.67	0.03	0.70
	EN21056	RP-1 Evaporative Cooling for Aeration Blower Building	0.76	0.00	0.76	1.37	0.50	1.87
RO	EN23035	CCWRF RAS Header Replacement	0.18	0.00	0.18	0.38	0.05	0.43
	EN23038	CCWRF HVAC System Upgrade	0.20	0.00	0.20	0.26	0.02	0.28
	EN24020	RP-1 Dewatering Centrate Pumps	0.50	0.00	0.50	1.39	1.0	2.39

WC = Recycled Water; RO = Regional Operations & Maintenance

Total Project Budget Amendment - Capital Summary by Fund Continued (\$ in Millions)



- No current fiscal year impact to the adopted capital budget
- \$5.0M total project budget increase for 10 capital projects across 3 funds

			FY 2023/24 Annual Budget			Total Project Budget			
Fund	Project Number	Project Description	Adopted FY 23/24 Budget	Proposed Amendment	Amended FY 2023/24 Budget	Current Total Project Budget	Proposed Amendment	Amended Total Project Budget	
Sub-To	tal WC & RO		\$3.76	\$0.00	\$3.76	\$7.31	\$3.60	\$10.91	
	EN18006	RP-1 Flare Improvements	0.12	0.00	0.12	9.20	0.45	9.65	
RC	EN19025	Regional Force Main Improvements	0.68	0.00	0.68	4.81	0.92	5.73	
	EN23005	CCWRF Filter Effluent Sodium Hypochlorite Modification	0.18	0.00	0.18	0.11	0.07	0.18	
Sub-To	Sub-Total RC		\$0.98	\$0.00	\$0.98	\$14.12	\$1.44	\$15.56	
Total All Funds			\$4.74	\$0.00	\$4.74	\$21.43	\$5.04	\$26.47	

WC = Recycled Water; RO = Regional Operations & Maintenance; RC = Regional Capital





- Fiscal impact to the FY 2023/24 adopted budget of \$3.0 million
- Total project budget increase for 2 non-capital projects of \$8.7 million

			FY 2023/24 Annual Budget		Total Project Budget			
Fund	Project Number	Project Description	Adopted FY 2023/24 Budget	Proposed Amendment	Amended FY 2023/24 Budget	Current Total Project Budget	Proposed Amendment	Amended Total Project Budget
WW	WU24016*	Turnkey Turf Transformation	\$0	\$2.82	\$2.82	\$0	\$8.47	\$8.47
RO	EN24050	Solids Handling Lease	-	0.18	0.18	-	0.25	0.25
Grand Total		\$0	\$3.00	\$3.00	\$0	\$8.72	\$8.72	

WW = Water Resources; RO = Regional Operations & Maintenance

^{*}Project is 100% Grant Funded





- Fiscal impact to the FY 2023/24 adopted budget of \$620,000
- Total project budget increase for 6 non-capital projects of \$620,000

			FY 2023/24 Annual Budget			Total Project Budget		
Fund	Project Number	Project Description	Adopted FY 23/24 Budget	Proposed Amendment	Amended FY 2023/24 Budget	Current Total Project Budget	Proposed Amendment	Amended Total Project Budget
RO	EN24041	Regional Sewer Hydraulic Modeling	\$40,000	\$45,000	\$85,000	\$40,000	\$45,000	\$85,000
	WU24005	Large Landscape Retrofit	50,000	15,000	65,000	50,000	15,000	65,000
	WU24006	CII Device Rebates	5,000	79,000	84,000	5,000	79,000	84,000
WW	WU24011	Contract Agency Administered Projects	285,378	72,000	357,378	285,378	72,000	357,378
	WU24013	CII Turf Replacement	5,000	192,000	197,000	5,000	192,000	197,000
	WU24014	Residential Turf Replacement	5,000	217,000	222,000	5,000	217,000	222,000
Grand	Grand Total		\$390,378	\$620,000	\$1,010,378	\$390,378	\$620,000	\$1,010,378

WW = Water Resources; RO = Regional Operations & Maintenance





- Non-Capital Project FM24009 Approved in June 2023 as part of the TYCIP
- A portion of the project has been identified as capital
- Approve fiscal year and total project budget transfer of \$60,000 from non-capital project FM24009 to capital project FM24010 in the Administrative Services fund

		FY 20)23/24 Annual E	Budget	Total Project Budget			
Fund	Project Number	Project Description	Adopted FY 23/24 Budget	Proposed Amendment	Amended FY 2023/24 Budget	Current Total Project Budget	Proposed Amendment	Amended Total Project Budget
00	FM24009	O&M Agency Wide Office Furniture	\$120,000	(\$60,000)	\$60,000	\$120,000	(\$60,000)	\$60,000
GG	FM24010	Capital Agency Wide Office Furniture	0.00	\$60,000	\$60,000	0.00	60,000	60,000
Grand Total		\$120,000	\$0.00	\$120,000	\$120,000	\$0.00	\$120,000	

GG = Administrative Services





- Per Policy A-81 staff can request open encumbered and non-encumbered commitments be carried forward to the new year
- The carry forward of \$14.4 million of encumbered commitment items and non-encumbered commitment items and related budget is requested to be spent in the current fiscal year. The total includes:
 - \$6.5 million of capital project open encumbered and non-encumbered commitments and related budget
 - \$7.9 million of non-capital open encumbered and non-encumbered commitments and related budget

Fund	Adopted FY 2023/24 Budget	Proposed Amendment	Amended FY 2023/24 Budget	Current Total Project Budget	Proposed Amendment	Amended Total Project Budget
Capital Carry Forward	\$7.21	\$6.52	\$13.73	\$65.49	\$0.00	\$65.49
Non-Capital Carry Forward	3.05	7.96	11.01	58.33	0.00	58.33
Grand Total	\$10.26	\$14.48	\$24.74	\$123.82	\$0.00	\$123.82





- 6 major projects comprise 53%, or \$7.6 million of total request
- 53 projects account for the remaining 47% or \$6.8 million

			FY 23	3/24 Annual Bu	dget	To	jet	
Fund	Project Number	Project Description	Adopted FY 2023/24 Budget	Carry Forward Amendment	Amended FY 2023/24 Budget	Current Total Project Budget	Proposed Amendment	Amended Total Project Budget
RW	RW15003	Recharge Master Plan	\$1.80	\$2.81	\$4.61	\$27.94	\$0.00	\$27.94
RO	EN16021	Chino Basin Groundwater Clean-up	0.00	1.91	1.91	31.64	0.00	31.64
NC	EN20064	North Sewer North Trunk Sewer Siphon Replace	2.38	1.07	3.45	4.57	0.00	4.57
RO	EN23088	RO On-Call/Small Projects	0.12	0.83	0.95	1.26	0.00	1.26
RO	PA22003	Agency-Wide Paving	0.30	0.51	0.81	3.73	0.00	3.73
GG	EN23034	Agency-Wide EV Charging Station	0.60	0.50	1.10	1.10	0.00	1.10
Grand	Grand Total		\$5.20	\$7.63	\$12.83	\$70.24	\$0.00	\$70.24

RW = Recharge Water; RO = Regional Operations & Maintenance; NC = Non-Reclaimable Wastewater; GG = Administrative Services 10



Staff's Recommendation

1. Amend the annual budget for 69 projects in the amount of \$18,098,147 and amend the total project budget for 20 projects in the amount of \$14,389,500 in various funds; and

	Fund	Annual	Total Project
GG	Administrative Services	\$1,820,527	\$0.0
RW	Recharge Water	2,931,793	0.0
NC	Non-Reclaimable Wastewater	1,081,215	0.0
WC	Recycled Water	268,440	2,000,000
WW	Water Resources	4,564,059	9,049,500
RO	Regional Wastewater Operations & Maintenance	7,229,658	1,895,000
RC	Regional Wastewater Capital	1,483,455	1,445,000
	Total	\$18,098,147	\$14,389,500

2. Adopt Resolution No. 2023-10-1, approving the Agency's FY 2023/24 amended budget.

Approval of the First Quarter Budget Amendment is consistent with *IEUA's Business Goal of Fiscal Responsibility* and maintaining prudent budgetary controls

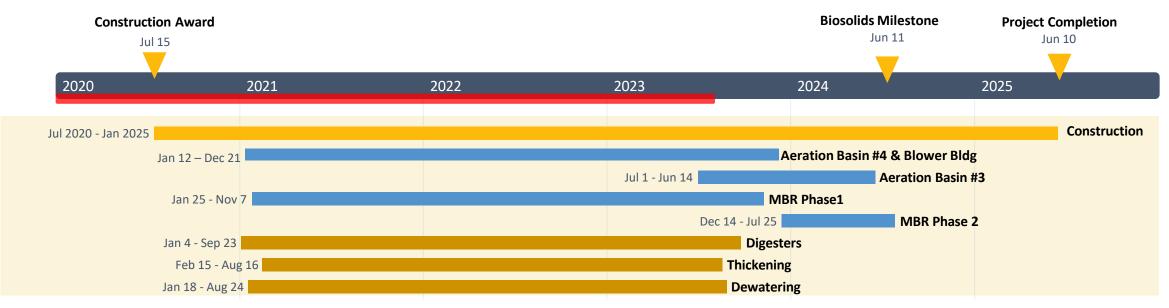
INFORMATION ITEM

3A



RP-5: Project Status

Day 1168 of 1640 = 70%



Role	Firm	Contract	This Month's Payment	Total Paid	% Complete
Contractor	WM Lyles	\$337,425,976	\$2,000,000	\$241,452,998	71%
Designer	Parsons	\$36,833,185	\$235,000	\$35,546,469	96%
Construction Management	Arcadis	\$21,125,523	\$350,000	\$13,585,779	64%

Data date: 9/30/2023



Electrical and SCADA Status Update

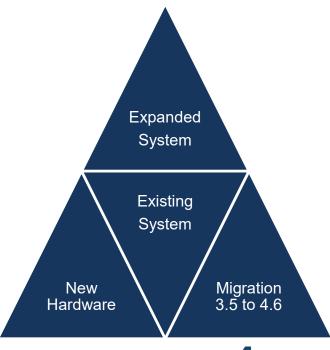
COMPLETED

- PlantPAx Migration Software Factory Acceptance Test Plan (SFAT) completed
- PlantPAx Training scheduled completed
- National Electrical Testing Association (NETA) testing of Power Centers ongoing



CHALLENGES AHEAD

- Electrical Subcontractor
 - New SCE power feed at Chino Creek Park expected in October 2023
 - Energization expected to be completed by January 2024
- SCADA Integrator
 - PlantPAx 3.5 to 4.6 Migration scheduled for October
 - PRI, SEC, TER PRP Migration to follow





RP-5 Expansion: Work on Kimball Ave.











Grit Chamber and Pump Station







Primary Clarifiers







Aeration Basins







Thickening Building







Emergency Overflow Pond (EOP)



RP-5 Solids Flyover



Inland Empire Utilities Agency



RP-5 Expansion Project No. EN 19001

UAV Flyover RP5 Expansions Solids

6075 Kimball Avenue, Chino, CA 91708 July 20th, 2023





INFORMATION ITEM

3B



Inland Empire Utilities Agency, a Municipal Water District Federal Update

October 2, 2023

Congress Passes Continuing Resolution to Avert Shutdown

Over the weekend, Congress passed a Continuing Resolution (CR) at the 11th hour to avert a federal government shutdown. The CR keeps the federal government over and funded at current levels through November 17th. The CR also includes an extension of the National Flood Insurance Program through November 17th, funding for the Federal Emergency Management Agency (FEMA) for disaster relief, and a three-month extension of the Federal Aviation Administration (FAA) authorization. Congress will now have seven more weeks to try and find a path forward on the Fiscal Year (FY) 2024 appropriations bills. In October, both the House and the Senate are expected to work to continue to move their respective FY24 appropriations bills.

Governor Newsom Announces Senate Appointment

On Friday, the news broke that Senator Dianne Feinstein passed away at the age of 90. California Governor Gavin Newsom has the responsibility of appointing someone to fill the remainder of Feinstein's term. Newsom announced that he intends to appoint Laphonza Butler, the current President of EMILY's List. Butler will be sworn into the Senate on Wednesday, October 4th.

EPA and Corps Publish Update to WOTUS Rule

The Environmental Protection Agency (EPA) and the U.S. Army Corps of Engineers (Corps) released an update to the Water of the United States (WOTUS) rule. The U.S. Supreme Court decision in May in the *Sackett v. EPA* case required the Corps and EPA to amend the rule to address language regarding wetlands protections. In the updated rule, the definition for wetlands that are regulated under WOTUS are only those wetlands with relatively permanent surface water connections to larger waterways. Additionally, EPA and the Corps did not put the amended rule out for public comment, citing the "good cause" exception of the *Administrative Procedure Act* as the agencies claim the rule was being amended to comply with the Supreme Court ruling. The updated rule was published in the *Federal Register* on September 8th, effective immediately, and more information can be found HERE.

Sens. Feinstein & Padilla Introduce Rural Clean Drinking Water Bill

California Senators Dianne Feinstein (D) and Alex Padilla (D) introduced the *Clean Drinking Water for Rural Communities Act* (<u>S. 2697</u>). The bill would raise the eligibility for Department of Agriculture (USDA) water and wastewater programs from 10,000 residents

to 20,000 residents for programs that assist communities in complying with state and federal drinking water standards. The legislation was referred to the Senate Committee on Agriculture, Nutrition, and Forestry.

Rep. Harder Introduces Central Valley Water Resources Bill

Representative Josh Harder (D-CA) introduced the *Securing Access for the central Valley and Enhancing (SAVE) Water Resources Act* (<u>H.R. 5483</u>). The legislation would provide \$250 million in funding for water storage programs, \$750 million for water surface and groundwater storage, water reclamation and reuse, and WaterSMART program projects, and would create a loan-interest loan program for local water infrastructure projects. The bill was referred to the House Committee on Natural Resources.

Federal Funding Opportunities & Announcements

Corps Releases \$81 Million CWIFP NOFA. The Corps released an \$81 million notice of funding announcement (NOFA) for the Corps Water Infrastructure Financing Program (CWIFP). The program will provide credit assistance to eligible entities for the development of non-federal dam water infrastructure to improve flood resilience and environmental quality. Preliminary applications are due December 19th and more information can be found **HERE**.

DHS Awards \$20 Million in Targeted Violence and Terrorism Prevention Grants. The Department of Homeland Security (DHS) announced 34 grant awards totaling \$20 million as part of the FY23 Targeted Violence and Terrorism Prevention Grant Program. The funding will support projects that enhance local government capacity to combat targeted violence and terrorism through prevention programs, innovative approaches, and the development of best practices. The list of awardees can be found **HERE**.

DOE Publishes Domestic Conversion Grant Program NOFO. The Department of Energy (DOE) published the notice of funding opportunity (NOFO) for the Domestic Conversion Grant Program. The program provides cost-shared grants to help support the domestic production of efficient hybrid, plug-in electric hybrid, plug-in electric drive, and hydrogen fuel cell electric vehicles. Concept papers are due November 1st, and applications are due January 9th. More information can be found **HERE**.

DOE Announces Advanced Technology Vehicles Manufacturing Loan Program.DOE announced \$10 billion in loan authority for the Advanced Technology Vehicles Manufacturing Loan Program. This program focuses on automotive manufacturing conversion projects in communities that currently host manufacturing facilities. Project applications will be reviewed considering criteria that ensure that projects minimize risks to project success. More information can be found **HERE**.

DOE Announces Availability of \$18 Million for Communities LEAP. DOE announced the availability of \$18 million for the Communities Local Energy Action Program (LEAP). This program assists low-income and disadvantaged communities in deploying

renewable energy technology through technical and planning assistance. Applications are due December 14th. Program and application information can be found <u>HERE</u>.

EPA Announces Availability of \$7.5 Billion in WIFIA Funding. EPA announced the availability of \$7.5 billion in Water Infrastructure Finance and Innovation Act (WIFIA) program funding. The program provides low-interest loans for drinking water, wastewater, and stormwater infrastructure projects. LOIs are due October 25th. More information can be found <u>HERE</u>.

EPA Releases \$4.6 Billion Climate Pollution Reduction Grants NOFO. EPA published a \$4.6 billion NOFO for the Climate Pollution Reduction Grants program. This program will fund implementation of state, municipality, tribal, or territory-specific climate action plans developed under a planning grant. The **General Competition** application deadline is April 1st.

EPA Awards \$105 Million in SWIFR Grants. EPA awarded \$105 million for 80 projects through the Solid Waste Infrastructure for Recycling (SWIFR) Grant Program. The program supports projects that improve post-consumer materials management and infrastructure, support improvements for local waste recycling infrastructure, and technical assistance for local waste management systems. The list of awardees can be found **HERE**.

EPA Publishes \$20 Million Innovative Water Infrastructure Workforce Development NOFO. EPA published a \$20 million NOFO for the Innovative Water Infrastructure Workforce Development Grant program. This grant program supports collaboration among federal, state, and local governments and institutions of higher education, apprentice programs, labor organizations, high schools, and other community-based organizations to develop the water sector workforce. Applications are due November 17th. More information can be found **HERE**.

EPA Releases \$19 Million Drinking Water System Infrastructure Resilience and Sustainability Program NOFO. EPA released a \$19 million NOFO for the Drinking Water System Infrastructure Resilience and Sustainability Program. The program will provide funding to support projects in underserved, small, and disadvantaged communities that improve drinking water facility resilience to natural hazards. Applications are due November 6th. More information can be found **HERE**.

EPA Releases \$3.6 Million Environmental Education Local Grant NOFO. EPA released a \$3.6 million in NOFOs by EPA Region for the 2023 Environmental Education Local Grant Program. Each of the ten EPA Regions has \$360,000 in funding available to support projects in all EPA regions that design, demonstrate, and/or disseminate environmental education practices, methods, or techniques. Applications are due November 8th. Application information for all Regions can be found **HERE**.

Reclamation Announces \$239 Million Title XVI Water Recycling NOFO. Reclamation published a \$239 million NOFO for the Title XVI Water Recycling program for funding to

support water reclamation and reuse projects. Applications are accepted on a rolling basis, with the first deadline on December 7th and the second deadline on September 30th, 2024. More information can be found HERE.

Reclamation Releases \$180 Million Large-Scale Water Recycling Program NOFO. The Bureau of Reclamation (Reclamation) released a \$180 million NOFO for the Large-Scale Water Recycling Program. The funding will support projects that create new large-scale recycled water supplies that are less vulnerable to drought. Applications are accepted on a rolling basis through September 30th, 2024, with intermediary deadlines of November 21st for the first submittal period and March 29th for the second submittal period. More information can be found HERE.

Reclamation Announces \$64 Million WIIN Desalination NOFO. Reclamation published a \$64 million NOFO for the Water Infrastructure Improvements for the Nation (WIIN) Act Desalination grant program. Funding will support the planning, design, and/or construction of eligible seawater and brackish water desalination projects. Applications are accepted on a rolling basis, with the first deadline on December 7th and the second deadline on September 30th, 2024. More information can be found **HERE**.

Reclamation Announces \$28.97 Million for WaterSMART Recycling and Desalination Projects. Reclamation announced \$28.97 million in appropriated funding to support 31 WaterSMART Program recycling and desalination projects in six western states. The list of projects can be found <a href="https://example.com/heres/h

Reclamation Announces \$25 Million Small Surface Storage NOFO. Reclamation published a \$25 million NOFO for the Small Surface Storage Program. This program funds projects with a water storage capacity between 200 and 30,000 acre-feet that increase surface water or groundwater storage. Applications are due November 30th. More information can be found **HERE**.

Reclamation Awards \$11 Million for Snow Water Supply Forecast Program. Reclamation awarded \$11 million in grant funding for 15 projects as part of the Snow Water Supply Forecast Program. The program funds projects that demonstrate and/or deploy emerging and existing snow monitoring technologies or improve the use of snow monitoring data in water supply forecasts. The list of awards can be found HERE.

Reclamation Announces \$2.3 Million for Science and Technology Program. Reclamation announced \$2.3 million in funding for 25 new and 118 existing multi-year projects. The projects focus on environmentally and economically sustainable water management and electricity generation technologies in western states. The list of awards can be found HERE.

Federal Agency Personnel/Regulatory Announcements

EPA Issues Final CWA Section 401 Water Quality Certification Improvement Rule. EPA published its final Clean Water Act (CWA) Section 401 Water Quality Certification

Improvement Rule. The rule streamlines and enhances certification review and provides regulatory certainty for federally permitted projects. More information can be found <u>HERE</u>.

EPA Releases Cancer Prevention Website. EPA announced a new cancer prevention website for Administration activities aimed to help prevent cancer by reducing exposure to carcinogens. The new site can be found **HERE**.

EPA Publishes Final PFAS Reporting and Recordkeeping Requirements Rule. EPA published a final rule regarding reporting and recordkeeping under the Toxic Substances Control Act (TSCA) for per- and polyfluoroalkyl substances (PFAS). The rule requires any person that manufactures or imports or has manufactured or imported PFAS or PFAS-containing articles since January 1, 2011, to electronically report information regarding PFAS uses, production volumes, disposal, exposures, and hazards. The rule is expected to be published in the *Federal Register* shortly with an effective date of 30 days after publication. Data is due to EPA 18 months after the effective date of the rule. More information can be found **HERE**.

NOAA Releases August 2023 Climate Assessment Report. NOAA released a report titled "Assessing the U.S. Climate in August 2023" that details a total of 23 separate billion-dollar weather and climate events in the first eight months of 2023. The report can be found **HERE**.

##

INFORMATION ITEM

3C



September 29, 2023

To: Inland Empire Utilities Agency

From: Michael Boccadoro

Beth Olhasso

RE: September Report

Overview:

September 2022 brought some of the hottest weather recorded to CA, with rolling blackouts and extreme heat. September 2023 continued the year-long trend of weather completely opposite from 2022 and remained mild. Reservoirs are slowly being drawn down as fall takes hold of the state, but still remain well above average for this time of the year. Carryover storage is expected to be significant as we roll into a new water year on October 1.

As discussed last month, the draft Making Conservation a California Way of Life/ Water Use Efficiency regulations have been released by the State Water Resources Control Board and have been the talk of the water world ahead of the October 4 SWRCB workshop on the draft regulations. Even with a potable reuse "bonus incentive" and extra outdoor irrigation allowance if using recycled water, most water agencies see the mandates proposed by the regulations as unattainable and/or very costly. All eyes are on how Board Members and staff react to the significant pushback they have received since releasing the draft. IEUA staff have been working closely with member agencies on these regulations.

After five years of development, direct potable reuse regulations got their first public workshop at the SWRCB recently. After many years of work, the regulations are set to be adopted by the end of the year. While stakeholders are working on some very technical tweaks, overall, the regulations are widely supported.

The Legislature officially gaveled closed the first year of the two-year session on September 14. The Legislature passed a suite of bills that will help keep PFAS out of the wastewater system, held significant water rights legislation and a climate bond until 2024, and taken late action to make it harder for the "Taxpayer Protection Act" citizen initiative to pass and easier for voters to approve funds for local infrastructure projects. On the energy side, the Legislature has authorized DWR to act as a central procurement entity for energy- attempting to procure and organize the significant amount of energy that will be needed to meet the state's renewable energy goals. The Governor has until October 14 to act on the over 700 bills left on his desk.

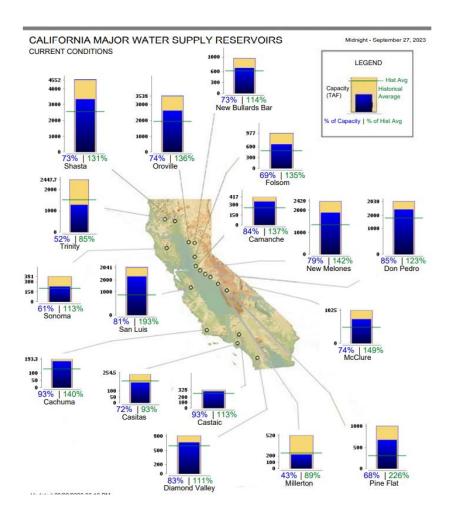
The Legislature will start 2024 with new leaders in each house. Senator Mark McGuire (D-Healdsburg) will lead the Senate and Robert Rivas (D-Salinas) will continue in his new post as Speaker of the Assembly. New leadership will most certainly mean a significant shake-up in committee chairs, especially in the Assembly, come the first of the year. The Legislature is on recess until January 3.

Inland Empire Utilities Agency Status Report – September 2023

Water Supply Conditions

California water supply levels remain well above average as the state transitions out of summer conditions, with snow predicted in the Sierras before the first of October.

Lake Oroville is sitting at 136 percent of historical average and 74 percent capacity. San Luis Reservoir, the main south-of-Delta storage facility for the State Water Project, is at 193 percent of average for this time of the year and 81 percent capacity. State Water Project water continues to flow into Diamond Valley Lake, which is at 83 percent capacity.



Water Use Efficiency Regulations Update

As discussed last month, the State Water Resources Control Board recently initiated the formal rulemaking for "Making Conservation a Way of Life" by releasing the draft text to implement AB 1668 (Friedman, 2018) and SB 606 (Hertzberg, 2018). The goal of the regulatory framework is to achieve long-term water use efficiency.

The proposed regulation would require urban retail water suppliers to meet a water use objective starting in 2025. The total proposed water budget is based on gallons per capita per day (GPCD), comprised of a residential indoor standard, residential outdoor standard, commercial industrial institutional outdoor standard, water loss, with any variances or bonus incentives (potable reuse) included.

It is important to note that the proposed regulations include several measures important to IEUA: the bonus incentive will allow member agencies to count their proportional share of potable reuse water in their water budget. Second, the proposed regulation, as directed by statute, allows for consideration of "special landscapes" which gives special consideration for outdoor irrigation using recycled water. However, the proposed regulation includes a never-before-discussed provision requiring agencies to get approval annually to use the "special landscape" distinction.

In the month since the draft has been circulating, water agencies have been meeting regularly to discuss concerns. Stakeholders have identified several areas where the regulations seem to divert from the intent of the legislation and have been meeting board members and staff to articulate concerns.

IEUA staff has been working closely with member agencies and other regional partners on the regulations and have been in regular coordination with WCA staff on strategy.

The first workshop at the SWRCB on the regulations is October 4 where significant public comment is expected. Staff have indicated that there will be at least one more draft, possibly two, before the final regulations are set to be adopted August/September of 2024.

Direct Potable Reuse Regulations

After years of collaboration, expert panels, meetings, and drafts, the draft regulations for direct potable reuse (DPR) have finally been released and the SWRCB held the first public hearing on September 7. While there are still some issues that are getting worked out, the draft regulations look to be positive- after significant work by WateReuse over the past five years. There is still an effort to make some changes on very technical sections of the regulations. The regulations are expected to be adopted by the end of 2023.

2023 Legislative Session Recap

The Legislature was gaveled closed for the first year of the two-year session sending around 1,100 bills to the Governor, who has until October 14 to act on the remaining 779 (as of 9/28/23).

Senate & Assembly Leadership

Outside of legislation, both the Senate and Assembly elected new leaders, as both Pro Tem Atkins and Speaker Rendon are termed out at the end of 2024. Robert Rivas (D-Salinas) was elected Speaker of the Assembly taking over for Rendon. Mike McGuire (D-Healdsburg) was elected President Pro Tem of the Senate and will take over at the beginning of 2024. Rivas is termed out in 2030 while McGuire is termed out in 2026.

Speaker Rivas did not make any significant committee changes once he assumed the role, but after a prolonged and bitter battle for the Speakership, significant changes are expected. While the

transition from Atkins to McGuire was not nearly as contentious, there will likely be some changes on the Senate side as well.

Water Rights

The biggest issue to arise in 2023 on the water side was on water rights. After the SWRCB had issues getting some water users to abide by curtailment orders during the drought, several legislators introduced legislation to give the state board more power over water rights. What was billed as legislation to "go after the bad actors" was quickly revealed to contain language to significantly expand SWRCB powers over water rights. The water community united against AB 460 (Bauer-Kahan) and AB 1337 (Wicks) and were able to get them held in Senate policy committee. They are eligible to be taken up again in 2024.

Recycled water issues were relatively quiet in the legislature in 2023, after several years of significant legislation. SB 754 (Cortese) would allow for the Building Standards Commission to require new buildings to be constructed to capture and reuse water onsite. The bill was amended to soften the language so it is no longer a mandate, just a consideration. The bill is on the Governor's desk.

Energy/Climate: attempts to accelerate the state's renewable energy goals stalled, giving the state time to try to catch up with already-aggressive targets. Importantly, AB 1594 (E.Garcia- D, Coachella) allows utilities, including water/wastewater utilities some flexibility from zero-emission fleet mandates. Under AB 1594, utilities will be allowed to replace traditional utility specialized vehicles at the end of their useful life when needed to maintain reliable service and respond to major foreseeable events.

Additionally, the Legislature passed AB 1373 (E. Garcia) providing the Department of Water Resources authority to act as a centralized energy procurement entity. The goal is to have the state a central buyer for hard to procure resources, when the Investor Owned Utilities cannot, ensuring energy reliability. Supporters of the bill note that better coordination is needed as the state is transitioning to more renewable energy including the potential for significant offshore wind resources.

Voting/Taxes/Fees- The Legislature approved several Constitutional Amendments on voting and vote thresholds.

ACA 13 was introduced somewhat late in the process requiring any initiative measure seeking to increase the voter approval requirement to for state or local measures would be approved only if the proportion of votes cast in favor is equal or greater than the highest voter approval requirement that the initiative measure would impose. So if a measure is on the ballot raising the threshold for local taxes and fees to a 2/3 majority, then that measure would also have to pass by a 2/3 majority.

This Constitutional Amendment is in direct response to the November 2024 Ballot Initiative: Taxpayer Protection and Government Accountability Act, as described in previous reports. The act would make justification of public water agency fees or charges more difficult and likely result in litigation. The local government would bear the burden of proving by clear and convincing

evidence that the amount of the charge is "reasonable" and those charges would have to be imposed by ordinance.

The measure passed by the 2/3 necessary and will appear on the November 2024 ballot.

ACA 1 passed on the last evening of the session seeks to lower the vote threshold from 2/3 to 55 percent for local infrastructure and housing taxes or fees. The measure will appear on the November 2024 ballot.

Water-Use Efficiency: Assemblymember Laura Friedman (D-Glendale) introduced several bills on water-use efficiency, despite the continued progression and imminent implementation of the conservation regulations at the SWRCB.

AB 1572, co-sponsored by MWD, would prohibit the use of potable water to irrigate nonfunctional turf on commercial, municipal, institutional, homeowners' association, common interest development and community service organization properties. The prohibitions would be phased-in beginning on Jan 1, 2027. The measure is on the Governor's desk awaiting action.

AB 1573 would require the Model Water Efficiency Landscape Ordinance (MWELO) to require plants included in a landscape design be selected based on their adaptability to climate, geological and topographic conditions of the project site, among other provisions. The bill, supported by MWD, was put on the inactive file and can be considered again next year.

Resources/Climate Bond

The Governor made it very clear he wants voters undivided attention on his homelessness/mental health bond and is not interested in competition from a climate bond on the March 2024 ballot. The Legislature will have until summer 2024 to pass a climate bond for the November 2024 ballot.

PFAS

The three PFAS bills introduced at the beginning of the year all moved through the Legislature this year and are on the Governor's desk for consideration. AB 727 (Weber) is sponsored by CASA and would prohibit PFAS in cleaning products. AB 1423 (Schiavo) would prohibit PFAS in artificial turf. AB 246 (Schiavo) would ban PFAS in menstrual products. All the measures took amendments remove opposition but will still effectively limit PFAS in the sewer system.

IEUA BILLS— September 29, 2023

Bill Number	Author/Sponsor	Title and/or Summary	Summary	IEUA Position/ Bill Location	Positions Taken by Associations & Regional Agencies
AB 727	Weber/ CASA	Product safety: cleaning products: perfluoroalkyl and polyfluoroalkyl substances.	Would, beginning January 1, 2025, prohibit a person from manufacturing, selling, delivering, distributing, holding, or offering for sale in the state a cleaning product that contains regulated PFAS, as specified. The bill would make a violation of these provisions punishable by a civil penalty not to exceed \$5,000 for a first violation and not to exceed \$10,000 for each subsequent violation, upon an action brought by the Attorney General, a city attorney, a county counsel, or a district attorney.	SUPPORT On Governor's Deks	CASA Support
AB 1072	Wicks	Water conservation and efficiency: low income residential customers.	Would declare the policy of the state that all residents have access to water conservation and efficiency programs. The bill would also set forth related findings including that reaching the state's environmental justice goals and commitments requires designing climate adaptation programs so that all households may participate.	WATCH Failed in Asm. Appr.	
AB 1216	Muratsuchi	Wastewater treatment plants: monitoring of air pollutants.	Would require, on or before January 1, 2025, the owner or operator of a wastewater treatment facility that is located within 1,500 feet of a residential area and has an original design capacity of 425,000,000 gallons or more per day to develop, install, operate, and maintain a wastewater treatment-related fence-line monitoring system in accordance with guidance developed by the appropriate air quality management district. The bill would require the wastewater treatment-related fence-line monitoring system to include equipment capable of measuring pollutants of concern, including hydrogen sulfide, nitrogen oxides, and volatile organic compounds emitted to the atmosphere from wastewater treatment or reclamation processes that the appropriate district deems appropriate for monitoring. The bill would also require the owner or operator of a wastewater treatment facility to collect real-time data from the wastewater treatment-related fence-line monitoring system, to maintain records of that data, and to transmit the data to the appropriate air quality management district in accordance with the district's guidance. In addition, the bill would require, to the extent feasible, the data generated by these systems to be provided to the public as quickly as possible in a publicly accessible format.	OPPOSE Governor's Desk	CASA OPPOSE CASA asking for a sunset clause
AB 1423	Schiavo	Product safety: perfluoroalkyl and polyfluoroalkyl substances: artificial turf or	Would, commencing January 1, 2024, require a manufacturer or installer of a covered surface, defined as artificial turf or a synthetic surface that resembles grass, proposing to design, sell, or install a field with a covered surface to any party to notify the party at the earliest possible date that the covered surface contains regulated PFAS, as defined. The bill would also prohibit, commencing January 1, 2024, a public entity, including a charter city, charter county, city, or county, any public or private school serving pupils in kindergarten or any of grades 1 to 12, inclusive, a public institution of higher education, other than the University of California, or a private	SUPPORT Governor's Desk	

		synthetic surfaces.	institution of higher education from purchasing or installing a covered surface containing regulated PFAS, as provided.		
AB 1572	Friedman	Potable water: nonfunctional turf	This bill would make legislative findings and declarations concerning water use, including that the use of potable water to irrigate nonfunctional turf is wasteful and incompatible with state policy relating to climate change, water conservation, and reduced reliance on the Sacramento-San Joaquin Delta ecosystem. The bill would direct all appropriate state agencies to encourage and support the elimination of irrigation of nonfunctional turf with potable water. This bill contains other related provisions and other existing laws.	WATCH Governor's Desk	ACWA- Oppose unless amended-likely removing opposition— Negotiated amendments remove multifamily housing from the bill
AB 1573	Friedman	Water conservation: landscape design: model ordinance	The Water Conservation in Landscaping Act provides for a model water efficient landscape ordinance that is adopted and updated at least every 3 years by the Department of Water Resources, unless the department makes a specified finding. Existing law requires a local agency to adopt the model ordinance or to adopt a water efficient landscape ordinance that is at least as effective in conserving water as the updated model ordinance, except as specified. Existing law specifies the provisions of the updated model ordinance, as provided. Existing law includes a related statement of legislative findings and declarations. This bill would require the updated model ordinance to include provisions that require that plants included in a landscape design plan be selected based on their adaptability to climatic, geological, and topographical conditions of the project site, as specified. The bill would also exempt landscaping that is part of ecological restoration projects that do not require a permanent irrigation system, mined-land reclamation projects that do not require a permanent irrigation system, and existing plant collections, as part of botanical gardens and arboretums open to the public, from the model ordinance. The bill would require the updated model ordinance to include provisions that require that all new or renovated nonresidential areas install plants that most specified criteria, and that prohibit the inclusion of nonfunctional turf in nonresidential landscape projects after January 1, 2026. The bill would also revise the legislative findings and declarations to state that the model ordinance furthers the state's goal to conserve biodiversity and provide for climate resilience consistent with state drought efforts to eliminate the use of irrigation of nonfunctional turf. This bill contains other related provisions and other existing laws.	WATCH Senate Inactive File	ACWA - Oppose unless amended
AB 1637	Irwin	Local government: internet websites and email addresses	The California Constitution authorizes cities and counties to make and enforce within their limits all local, police, sanitary, and other ordinances and regulations not in conflict with general laws and further authorizes cities organized under a charter to make and enforce all ordinances and regulations in respect to municipal affairs, which supersede inconsistent general laws. This bill, no later than January 1, 2027, would require a local agency, as defined, that maintains an internet website for use by the public to ensure that the internet website utilizes a ".gov" top-level domain or a ".ca.gov" second-level domain and would require a local agency that	WATCH- AMENDS TAKE OUT SPECIAL DISTRICTS	CSDA- moves to "watch" with new amends

			maintains an internet website that is noncompliant with that requirement to redirect that internet website to a domain name that does utilize a ".gov" or ".ca.gov" domain. This bill, no later than January 1, 2027, would also require a local agency that maintains public email addresses to ensure that each email address provided to its employees utilizes a ".gov" domain name or a ".ca.gov" domain name. By adding to the duties of local officials, the bill would impose a state-mandated local program. This bill contains other	Governor's Desk	
SB-366	Caballero CMUA	The California Water Plan: long-term supply	related provisions and other existing laws. Current law requires the Department of Water Resources to update every 5 years the plan for the orderly and coordinated control, protection, conservation, development, and use of the water resources of the state, which is known as "The California Water Plan." Current law requires the	SUPPORT	ACWA in support
		targets	department to include a discussion of various strategies in the plan update, including, but not limited to, strategies relating to the development of new water storage facilities, water conservation, water recycling, desalination, conjunctive use, water transfers, and alternative pricing policies that may be pursued in order to meet the future needs of the state. Current law requires the department to establish an advisory committee to assist the department in updating the plan. This bill would revise and recast certain provisions regarding The California Water Plan to, among other things, require the department to instead establish a stakeholder advisory committee and to expand the membership of the committee to include tribes, labor, and environmental justice interests. The bill would require the department, in coordination with the California Water Commission, the State Water Resources Control Board, other state and federal agencies as appropriate, and the stakeholder advisory committee to develop a comprehensive plan for addressing the state's water needs and meeting specified long-term water supply targets established by the bill for purposes of "The California Water Plan."	TWO YEAR BILL	
SB-687	Eggman	Water Quality Control Plan: Delta Conveyance Project.	Would require the State Water Resources Control Board to adopt a final update of the 1995 Water Quality Control Plan for the San Francisco Bay/Sacramento-San Joaquin Delta Estuary, as provided, before the board may consider a change in point diversion or any other water rights permit or order for the Delta Conveyance Project. The bill would also, if, after completing the update of the plan and in compliance with existing law, the board approves a change in point of diversion or any other water rights permit or order associated with the Delta Conveyance Project, prohibit the operation of the Delta Conveyance Project unless and until the updated plan is fully implemented. The bill would specify that these provisions do not constitute an authorization for or approval of funding for the Delta Conveyance Project or any other project that includes isolated Delta conveyance facilities, and do not reduce any statutory or other regulatory conditions or permit requirements for Delta conveyance projects.	BILL FAILED IN SENATE APPROPRIATIONS	State Water Contractors OPPOSE
SB 745	Cortese	Drought- Resistant Buildings Act	Would require the California Building Standards Commission to research, develop, adopt, approve, codify, and publish voluntary and mandatory building standards to reduce potable water use in new residential and nonresidential buildings, as specified. The bill would require the commission to perform a review of voluntary and mandatory water efficiency and water reuse standards in the California Buildings Standards Code every 3 years, commencing with the next triennial edition, and update as needed.	NEUTRAL On Governor's Desk	Oppose unless amended by CASA, CSDA, CMUA, ACWA, WateReuse

SB	Caballero	California	Infrastructure Package bill on streamlining of judicial review for CEQA	Signed by Governor	Support by
149		Environmental	challenges		ACWA,
		Quality Act:			CMUA,
		administrative			WateReuse
		and judicial			
		procedures:			
		record of			
		proceedings:			
		judicial			
		streamlining.			

INFORMATION ITEM

3D



Date: October 18, 2023

SSD

To: The Honorable Board of Directors

From: Shivaji Deshmukh, General Manager

Committee:

Staff Contact: Shivaji Deshmukh, General Manager

Subject: Public Outreach and Communication

Executive Summary:

Staff continues to publish the first few messages in the rebranded "Time is Always Now" series. The first three posts in the re-branded campaign correlate to "Controlling your Controller" and define what a Smart Controller is, how to use it, and available rebates. Future posts will have an increased emphasis on specific water-saving tips, habitual changes, and will continue to be shared on the Agency's outreach platforms. Additional re-branded collateral will be added to the campaign toolkit for Customer Agency access and use.

Staff worked with the Facilities and Water System Programs Unit to collaborate on the Agency's CWEA social takeover October 9 and 10.

Staff is collaborating with Civic Publications to develop an outreach plan and strategy for targeted digital messaging specifically related to Fog and Wipes messaging.

Staff's Recommendation:

This is an informational item for the Board of Directors to receive and file.

Budget Impact Budgeted (Y/N): Y Amendment (Y/N): Y Amount for Requested Approval: Account/Project Name:

Fiscal Impact (explain if not budgeted):

Prior Board Action:

N/A

Environmental Determination:

Not Applicable

Business Goal:

IEUA is committed to providing a reliable and cost-effective water supply and promoting sustainable water use throughout the region.

IEUA is committed to enhancing and promoting environmental sustainability and the preservation of the region's heritage.

Attachments:

Attachment 1 - Background

Board-Rec No.: 23223



Background

Subject: Public Outreach and Communication

October

- October, Cybersecurity Awareness Month
- October, National Energy Awareness Month
- October 1. New Water Year
- October 7, Chino Basin Water Conservation District's Waterwise Garden & Pumpkin Fest
- October 7-15, Water Professionals Appreciation Week
- October 19, The Great ShakeOut
- October 19, Imagine a Day Without Water
- October 26, Sustainability Day
- October 28, DEA's National Prescription Drug Take Back Day

Media and Outreach

General

- Staff continues to work with the Chino Basin Program team leads, partners, Jacobs, and Arellano Associates to develop and implement an outreach strategy for additional program communication, roadshow scheduling, identifying collaboration and partnership opportunities on shared media, and more. The team is working to develop a series of video shorts that can be included in presentations and shared more broadly. Staff is working with other program team members to help plan for outreach events where CBP can be highlighted.
- Staff worked with members of the Agency's Safety team in honor of National Preparedness Month. Safety information and related quizzes were released each Thursday throughout the month. Three random participants from each week's quizzes were selected to win a safety ladder.
- Staff celebrated Water Monitoring Day by highlighting IEUA's Water Quality Laboratory and their rigorous sampling processes and analyses.
- Staff highlighted three members of the Agency's IT department in honor of IT Pro Day and three members of the Finance and Accounting team in honor of Finance and Accounting Appreciation Week.
- Staff participated in the September 14 Human Resources Open House. Staff engaged with participants through games and giveaways and shared how to stay informed about the Agency's latest initiatives. Wally the Waterdrop visited the External and Government Affairs booth and posed with staff and community members.
- Staff participated in Chino Basin Water Conservation District's Waterwise Garden & Pumpkin Fest on October 7.
- Staff will be facilitating outreach at a booth for the Hispanic Coalition of Small Businesses Event on October 14.

Water Supply Awareness Efforts

- Staff continues to publish the first few messages in the rebranded "Time is <u>Always</u> Now" series. The first three posts in the re-branded campaign correlate to "Controlling your Controller" and define what a Smart Controller is, how to use it, and available rebates. Future posts will have an increased emphasis on specific water-saving tips, habitual changes, and will continue to be shared on the Agency's outreach platforms. Additional re-branded collateral will be added to the campaign toolkit for Customer Agency access and use.
- Staff is collaborating with Civic Publications to develop an outreach plan and strategy for targeted digital messaging specifically related to Fog and Wipes messaging.

Advertising/Marketing

- An education program ad ran in the September issue of *IE Magazine*.
- A FOG/wipes ad ran on September 6 in *La Opinion*.
- A FOG/wipes ad ran on September 30 in the *Chino Champion*.
- A FOG/wipes ad will run in October in the *Daily Bulletin*.
- A water wise/education program ad will run in the October issue of *IE Magazine*.

Social Outreach and Analytics

- Staff worked with the Facilities and Water System Programs Unit to collaborate on the Agency's CWEA social takeover October 9 and 10.
- The Agency continues to publish content on LinkedIn and has gained 77 followers since August, with 972 page views in the last 30 days (August 26 September 24).
- September: 22 posts were published to the IEUA Facebook page, 22 tweets were sent on the @IEUAWater Twitter handle, 22 posts were published to IEUA's Instagram grid, and 10 posts were published to the IEUA LinkedIn page.
 - The top three Facebook posts, based on reach and engagement, in the month of September were:
 - 9/12 Contracts and Procurement Supervisor Hiring
 - 9/8 Congresswoman Torres IERCF Tour
 - 9/25 Finance and Accounting Appreciation Week
 - The top three Twitter tweets, based on reach and engagement, in the month of September were:
 - 9/20 Water Word Wednesday
 - 9/18 World Water Monitoring Day
 - 9/20 IT Pro Day
 - The top three Instagram posts, based on reach and engagement, in the month of September were:
 - 9/18 Open House
 - 9/7 Regional Confined Space Rescue Rodeo and Symposium
 - 9/11 Patriot Day
 - The top three LinkedIn posts, based on impressions and reactions, in the month of September were:
 - 9/18 Post Open House
 - 9/7 Regional Confined Space Rescue Rodeo and Symposium
 - 9/7 Open House Reminder

• For the month of September, there were 9,374 searches for a park in IEUA's service area on Yelp and the Chino Creek Wetlands and Educational Park was viewed 531 times.

Education and Outreach Updates

- The 2023/24 Water Discovery Field Trip Program commenced in September. The Agency's October December calendar is booking quickly, with a just a few dates remaining. Currently, over 800 students are confirmed and scheduled to participate in the 2023-24 school year thus far. External Affairs staff continues to collaborate with customer agencies on participation.
- Staff is collaborating with the Operations team to host a group of high school students for a tour of the Carbon Canyon Water Recycling Facility Tour through the Water Discovery Program in October.
- Staff distributed the quarterly Education Newsletter to share with educators and partners about education programs and opportunities.
- Staff is working on outreach for Metropolitan Water District's Water Engineering 4 Good program.
- Staff is working closely with the Chino Basin Water Conservation District to complete the two remaining Garden in Every School® gardens before year end. The bunny fencing and irrigation system has been completed at Our Loving Savior, and planting is expected to take place in early October when the weather cools. Construction for Randall Pepper Elementary School will be completed in October.

Agency-Wide Membership Updates

Organization	Participant(s)	Date	Topic/Activity	
Rancho Cucamonga Chamber of Commerce	Ashley Womack	9/7/2023	Networking Breakfast: Arellano Associates presented on CBP	
WateReuse Association	Shivaji Deshmukh, Pietro Cambiaso	9/21/2023	WateReuse California Industry Technical Leaders	
Water Education Foundation	Adham Almasri, Brian Wilson, Jamal Zughbi, Jason Marseilles, Travis Sprague, Scott Lenning, Agustin Nieto	9/29/2023- 10/4/2023	WEFTEC 96 th Annual Technical Exhibition & Conference	
National Safety Council	Tony Arellano, Erik Cortez, Ernie Rodelo	10/23/2023- 10/25/2023	National Safety Council (NSC) Safety Congress & Expo	
California Water Environment Association (CWEA)	David Correia, Robert Delgado	10/26/2023	CWEA Southern Safety Day	


INFORMATION ITEM

3E



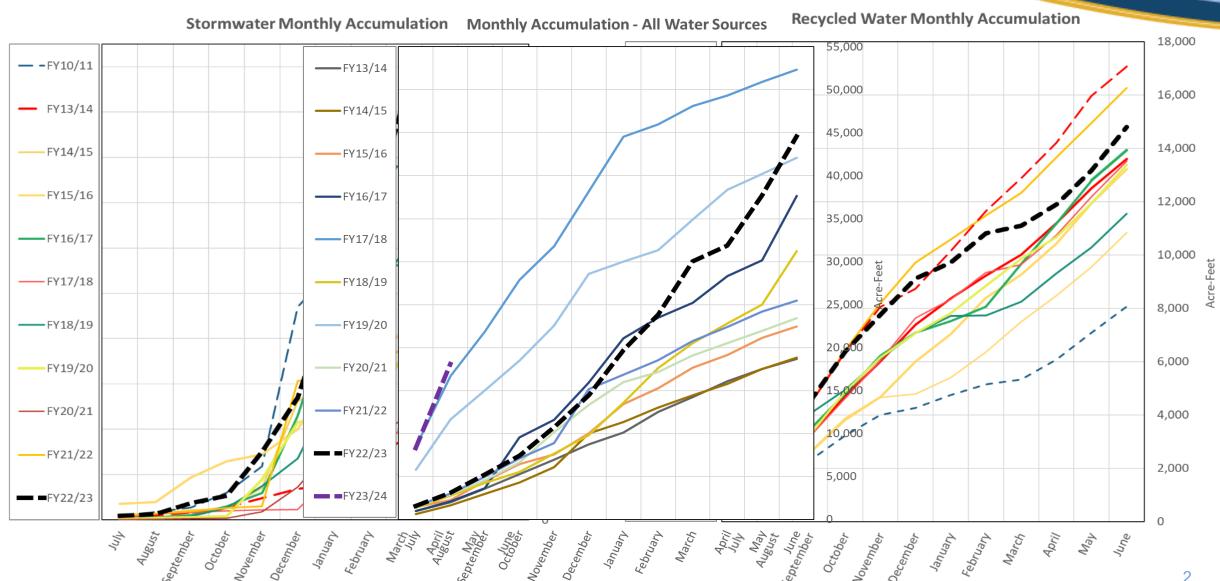
Groundwater Recharge Update

October 2023



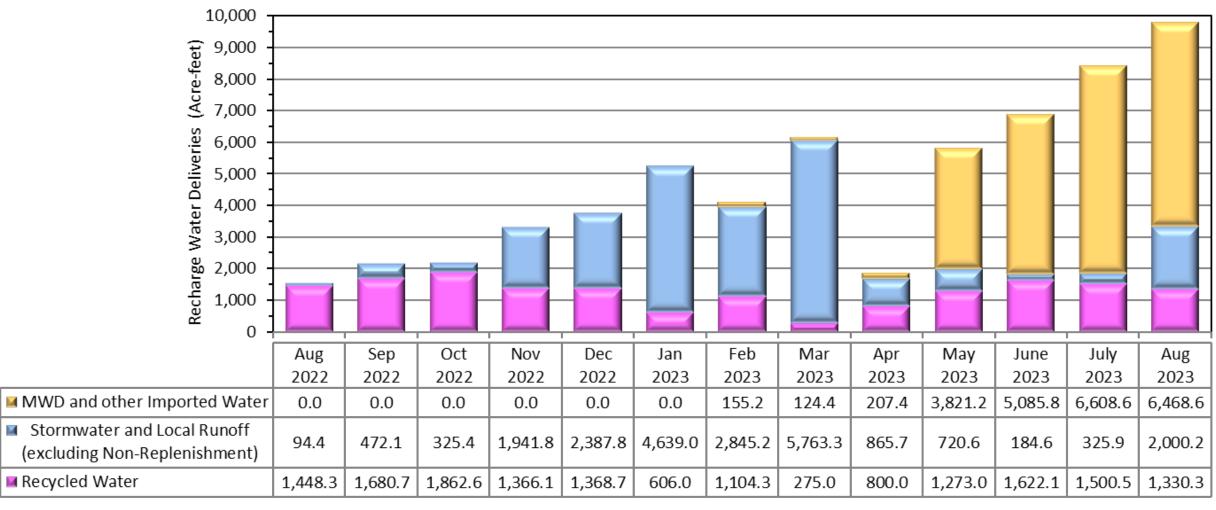
Annual Recharge Monthly Accumulation - FY22/23 End





Groundwater Recharge Deliveries – Past 12 Months

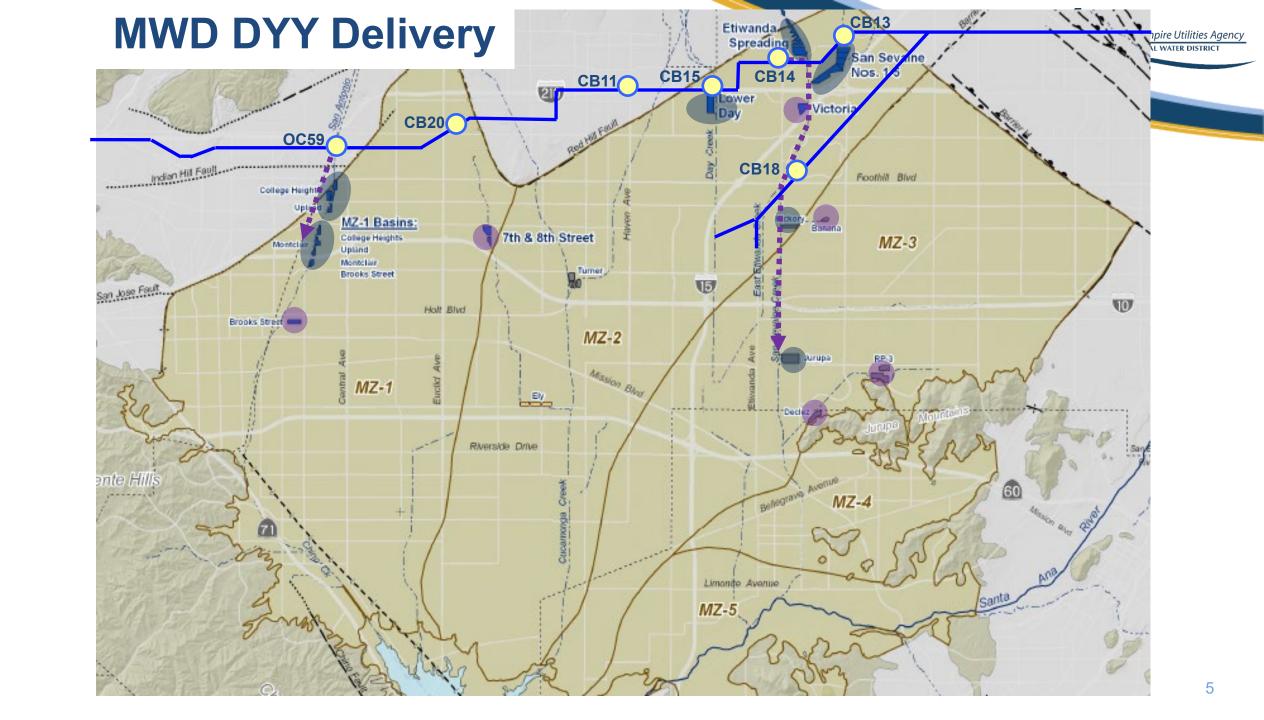




DYY Delivery Status



	Imported Water Replenishment Status							
As of September 10, 2023								
Drainage S	*	May 2023	Jun 2023	Jul 2023	Aug 2023	Sep 2023	Total	Status of Basin and Imported Water Delivery
Turnout	Basin	Delivered	Delivered	Delivered	Delivered	Delivered	Delivered	
	Channel Drainage System							
OC-59	C # 17:1:	203.15	064.24	1.152.04	1,498.75	588.22	4 207 20	Interest to the control of the contr
	College Heights Upland	0.00	864.24 292.84	1,152.94 576.47	0.00	0.00	4,307.30 869.31	IW delivery split between CH, Upland, and Montclair Basins
	Montelair 1, 2, 3 & 4	1,474.66	1.112.91	1,855.82	2,162.61	984.16	7,590.16	IW delivery split between CH, Upland, and Montclair Basins IW delivery split between CH, Upland, and Montclair Basins
	Brooks	0.00	0.00	0.00	0.00	0.00	0.00	Capacity is used for RW
Wast Cuasa	nonga Channel Drainage Sys		0.00	0.00	0.00	0.00	0.00	Capacity is used for KW
CB-20	nonga Channel Dramage sys	tem						
CD-20	8th Street	0.00	0.00	0.00	0.00	0.00	0.00	No IW until late Fall
	7th Street	0.00	0.00	0.00	0.00	0.00	0.00	No IW until late Fall
	Elv 1, 2, & 3	0.00	0.00	0.00	0.00	0.00	0.00	No IW until late Fall
Minor Drain		0.00	0.00	0.00	0.00	0.00	0.00	110 1W bitti late Lati
Dian	Grove						0.00	No IW Turnout
Cucamonga	and Deer Creek Channel Dr	ainage Systems					0.00	The Thirt Tollies
CB-11								
	Turner 1 & 2	0.00	0.00	0.00	0.00	0.00	0.00	Capacity is used for RW
	Turner 3 & 4	0.00	0.00	0.00	0.00	0.00	0.00	Capacity is used for RW
Day Creek (Channel Drainage System							
CB-15								
	Lower Day	419.06	539.73	623.60	556.66	200.06	2,339.12	IW being delivered at peak basin rate
Etiwanda Cl	nannel Drainage System							
CB-14	r en							
	Etiwanda Debris	285.82	443.83	632.79	415.65	101.38	1,879.47	IW being delivered to fill basin to capacity
	Victoria	9.33	0.00	0.00	0.00	0.00	9.33	Capacity is used for RW
	San Sevaine 5	0.00	137.76	0.00	0.00	0.00	137.76	Capacity is used for SW capture
	Channel Drainage System							
CB-13)							
	San Sevaine 1, 2, 3, & 4	791.19	909.04	887.26	1,039.31	427.10	4,053.89	IW delivered to basin 1&2. Basin 3 receiving RW
CB-18/CB14								
West Fonta	na Channel System							
	Hickory	0.00	0.00	0.00	43.27	159.97	203.24	Via CB14
	Banana	0.00	0.00	0.00	0.00	0.00	0.00	Capacity used for RW
	Јигира	156.50	287.25	362.21	199.94	0.00	1,005.90	Inlet Closed, CB14 Flow to Hickory
Declez Char	nnel Drainage System	71.55	140.00		177.77			I
	RP3 Cells 1,2R, 3, & 4	71.50	140.50	166.31	176.30	0.00	554.61	Using RW
	RP3 Cell 2M	0.00	0.00	0.00	0.00	0.00	0.00	Using RW
	Declez Control	0.00	0.00	0.00	0.00	0.00	0.00	Using RW
	Total (Delivered)	3,411.20	4,728.10	6,257.41	6,092.50		22,950.11	77 4 41.4 777
	Evaporation (%)	4.2%	4.2%	4.2%	4.2%	4.2%	(0.62.0)	Evaporation losses applied per Watermaster
	Evaporation (volume)	(143.3)	(198.6)	(262.8)	(255.9)	(103.4)	(963.9)	A0D 4 PT
	MVWD ASR elivered less Evaporation)	54.0 3.321.9	87.6 4.617.2	93.1 6.087.7	121.0 5.957.6	2,357.5	355.7 22.341.9	ASR have no ET removed




Tropical Storm Hilary – 8/20/23

Inland Empire Utilities Agency
A MUNICIPAL WATER DISTRICT

- Preliminary Storm Estimates:
 - Rainfall total at Ontario Airport ~ 1.92 inches
 - Storm capture volume ~ 1,850 AF
 - Suspended deliveries of RW and DYY
 - Transferred water where available
 - Operated basins per FCD rules





Ely Basins – Before and After Tropical Storm








Infiltration Restoration Projects











Grant Funded - Trash Grate Modifications







INFORMATION ITEM

3F



Date: October 18, 2023

To: The Honorable Board of Directors From: Shivaji Deshmukh, General Manager

Staff Contact: Kristine Day, Assistant General Manager

Subject: Treasurer's Report of Financial Affairs for the Month Ended August 2023

Executive Summary:

The Treasurer's Report of Financial Affairs for the month ended August 31, 2023 is submitted in a format consistent with the State requirements.

For the month of August 2023, total cash, investments, and restricted deposits of \$367,606,226 reflects a decrease of \$3,079,350 compared to the total of \$370,685,576 reported for July 2023. The decrease is primarily due to \$12,388,022 in construction costs for the RP-5 Expansion and other Agency projects. As a result, the average days cash on hand for the month ended August 2023 decreased from 282 to 278 days.

The unrestricted Agency investment portfolio yield in August 2023 was 3.636 percent, an increase of 0.139 percent compared to the July 2023 yield of 3.497 percent. The change in yield is attributed to higher monthly earnings yields for LAIF, CAMP, and managed investments.

Staff's Recommendation:

The Treasurer's Report of Financial Affairs for the month ended August 31, 2023 is an information item for the Board of Director's review

Budget Impact Budgeted (Y/N): N Amendment (Y/N): N Amount for Requested Approval: Account/Project Name:

Fiscal Impact (explain if not budgeted):

Interest earned on the Agency's investment portfolio increases the Agency's overall reserves.

Full account coding (internal AP purposes only): - - Project No.:

Prior Board Action:

On September 20, 2023 the Board of Directors received the Treasurer's Report of Financial Affairs for the month ended July 31, 2023.

Environmental Determination:

Not Applicable

Business Goal:

The Treasurer's Report of Financial Affairs is consistent with the Agency's Business Goal of Fiscal Responsibility in providing financial reporting that accounts for cash and investment activities to fund operating requirements and to optimize investment earnings.

Attachments:

Attachment 1 - Background

Attachment 2 - PowerPoint

Attachment 3 - Treasurer's Report of Financial Affairs

Board-Rec No.: 23217



Background

Subject: Treasurer's Report of Financial Affairs for the Month Ended August 2023

The Treasurer's Report of Financial Affairs for the month ended August 31, 2023, is submitted in a format consistent with State requirements. The monthly report denotes investment transactions that have been executed in accordance with the Agency's Investment Policy (Resolution No. 2023-4-6).

Agency total cash, investments, and restricted deposits for the month of August 2023 was \$367.6 million, a decrease of \$3.1 million compared to the \$370.7 million reported in July 2023 as shown in Figure 1. The decrease is primarily due to \$12.4 million in construction costs for the RP-5 Expansion and other Agency projects.

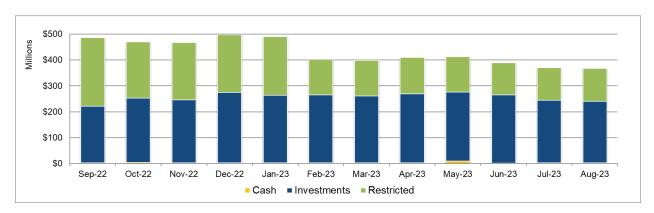


Figure 1: Cash, Investments, and Restricted Deposits

PFM continues to focus on investment discipline and maintaining a neutral duration strategy to ensure current investments align with the Agency's Investment Policy's goals of preservation of capital in the overall portfolio, providing sufficient liquidity to meet operating requirements, and attaining a market rate of return throughout budgetary and economic cycles.

Table 1 below represents the Agency's unrestricted investment portfolio by authorized investment and duration with a total portfolio amount of \$237.9 million. The Agency portfolio excludes cash and restricted deposits in the amount of \$129.7 million held with fiscal agents, including \$57.0 million in capitalized interest and debt proceeds for the RP-5 Expansion Project.

The Agency's unrestricted investment portfolio yield in August 2023 was 3.636 percent, an increase of 0.139 percent compared to the July 2023 yield of 3.497 percent. The change in yield is attributed to higher monthly earnings yields for LAIF, CAMP, and managed investments.

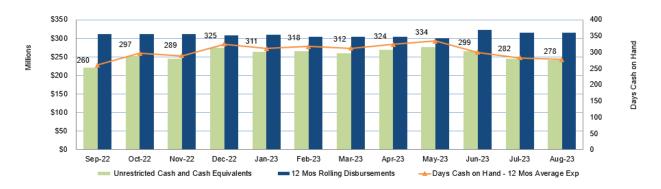
Table 1: Agency Portfolio

Authorized Investments	Allowable Threshold (\$ million	Iı	ivestment V August 31 (\$ milli	Average Yield %	Portfolio% (Unrestricted)		
	or %)	Under 1 Year	1-3 Years	Over 3 Years	Total	rieiu 70	(Unrestricted)
LAIF*- Unrestricted	\$75	\$26.0	\$0.0	\$0.0	\$26.0	3.434%	10.94%
CAMP** - Unrestricted	n/a	90.4	0.0	0.0	90.4	5.520%	37.99%
CBB*** - Sweep	40%	6.5	0.0	\$0.0	6.5	0.100%	2.71%
Sub-Total Agency Ma	naged	\$122.9	\$0.0	\$0.0	\$122.9	4.794%	51.64%
Brokered Cert. of Deposit	30%	\$0.0	\$2.1	\$0.0	\$2.1	5.259%	0.90%
Medium Term Notes	30%	3.2	9.6	9.0	21.8	3.401%	9.17%
Bank Notes	30%	0.0	1.6	0.0	1.6	5.500%	0.69%
Federal Agency Mortgage- Backed Security	n/a	0.0	0.0	6.5	6.5	4.750%	2.73%
Municipal Bonds	10%	0.3	1.7	0.0	2.0	0.926%	0.82%
Supranational Bonds	20%	0.0	1.7	0.0	1.7	0.520%	0.70%
US Treasury Notes	n/a	0.0	39.4	24.0	63.4	2.167%	26.67%
US Gov't Securities	n/a	0.2	15.7	0.0	15.9	0.659%	6.68%
Sub-Total PFM Managed		\$3.7	\$71.8	\$39.5	\$115.0	2.399%	48.36%
Total		\$126.6	\$71.8	\$39.5	\$237.9	3.636%	100.0%

^{*}LAIF - Local Agency Investment Fund

Average days cash on hand is calculated using the monthly ending balance of unrestricted cash and cash equivalents divided by disbursements associated with operating expenses, debt service costs, and capital expenditures. The average days cash on hand decreased from 282 days to 278 days for the month of August 2023 as shown in Figure 2.

Figure 2: Days Cash on Hand – 12 Month Rolling Average

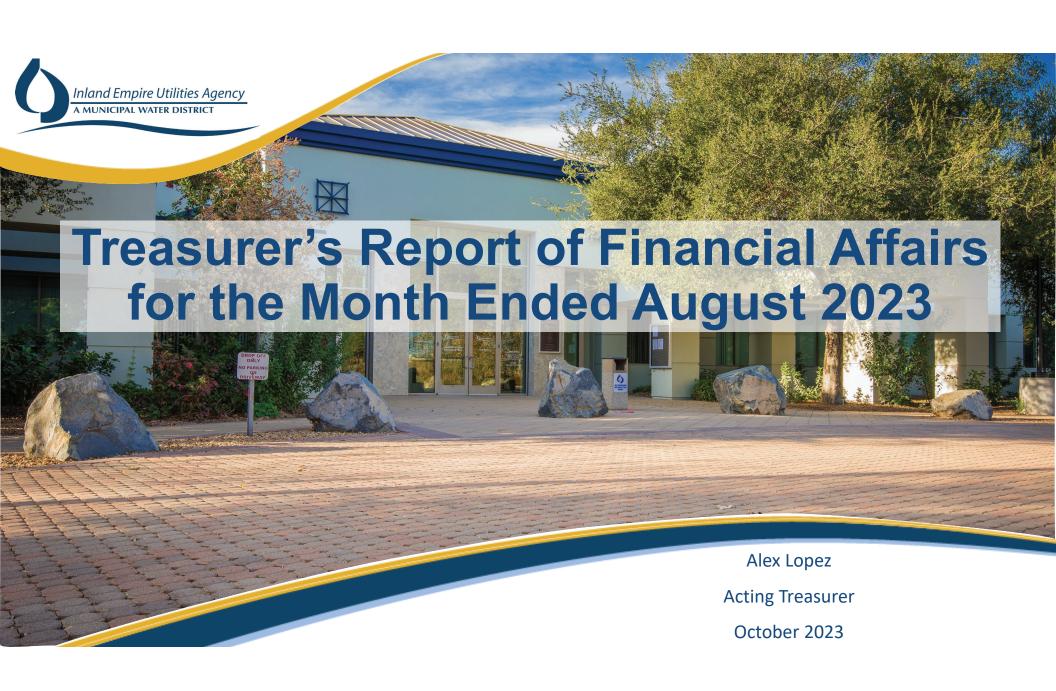


Monthly cash and investment summaries are available on the Agency's website at: https://www.ieua.org/read-our-reports/cash-and-investment/

^{**}CAMP - California Asset Management Program

^{***}CBB - Citizens Business Bank

^{+/-} due to rounding





Agency Liquidity

- Decrease in Cash, Investment, and Restricted Deposits is primarily due to construction costs for the RP-5
 Expansion and other Agency projects.
- Increase in Investment Portfolio Yield is due to higher monthly earnings yields for LAIF, CAMP, and managed investments.

Description	August \$ Millions	July \$ Millions	Increase / (Decrease) \$ Millions
Investment Portfolio	\$237.9	\$241.9	(4.0)
Cash and Restricted Deposits	\$129.7	\$128.8	0.9
Total Investments, Cash, and Restricted Deposits	\$367.6	\$370.7	(3.1)
Investment Portfolio Yield	3.636%	3.497%	0.139%
Weighted Average Duration (Years)	1.60	1.55	0.05
Average Cash on Hand (Days)	278	282	(4)

Monthly cash and investment summaries available at: https://www.ieua.org/read-our-reports/cash-and-investment/



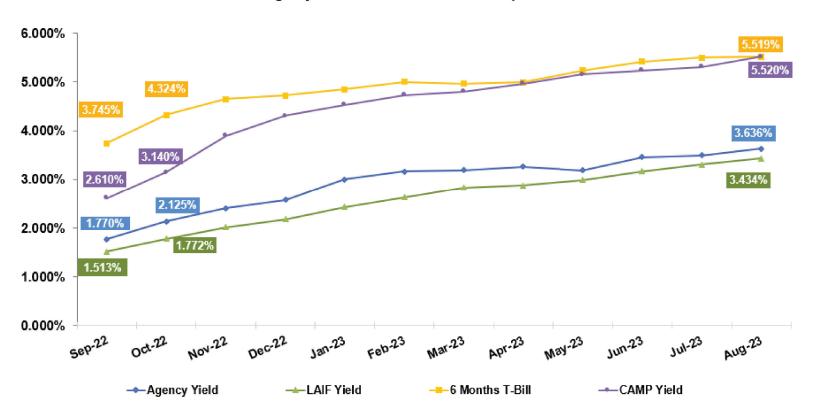
Agency Investment Position

	The second secon	<u> </u>					
Authorized Investments	Allowable Threshold (\$ million or %)	Under 1 Year	1 – 3 Years	Over 3 Years	Total	Average Yield %	Portfolio % (Unrestricted)
Local Agency Investment Fund	\$75	\$26.0	\$0.0	\$0.0	\$26.0	3.434%	10.94%
California Asset Management Program	n/a	90.4	0.0	0.0	90.4	5.520%	37.99%
Citizens Business Bank – Sweep	40%	6.5	0.0	0.0	6.5	0.100%	2.71%
Sub-Total Agency Managed		\$122.9	\$0.0	\$0.0	\$122.9	4.794%	51.64%
Brokered Certificates of Deposit	30%	\$0.0	\$2.1	\$0.0	\$2.1	5.259%	0.90%
Bank Notes	30%	0.0	1.6	0.0	1.6	5.500%	0.69%
Medium Term Notes	30%	3.2	9.6	9.0	21.8	3.401%	9.17%
Federal Agency Mortgage- Backed Security	n/a	0.0	0.0	6.5	6.5	4.750%	2.73%
Municipal Bonds	10%	0.3	1.7	0.0	2.0	0.926%	0.82%
Supranational Bonds	20%	0.0	1.7	0.0	1.7	0.520%	0.70%
US Treasury Notes	n/a	0.0	39.4	24.0	63.4	2.167%	26.67%
US Government Securities	n/a	0.2	15.7	0.0	15.9	0.659%	6.68%
Sub-Total PFM Managed		\$3.7	\$71.8	\$39.5	\$115.0	2.399%	48.36%
Total		\$126.6	\$71.8	\$39.5	\$237.9	3.636%	100.00%



Portfolio Yield Comparison

Inland Empire Utilities Agency Treasurer's Report of Financial Affairs Month Ended August 31, 2023 Agency Investment Portfolio Yield Comparison



TREASURER'S REPORT OF FINANCIAL AFFAIRS

For the Month Ended August 31, 2023



All investment transactions have been executed in accordance with the criteria stated in the Agency's Investment Policy (Resolution No. 2023-4-6) adopted by the Inland Empire Utilities Agency's Board of Directors during its regular meeting held on May 17,2023

The funds anticipated to be available during the next six-month period are expected to be sufficient to meet all foreseen expenditures during the period.

* A Municipal Water District

Cash and Investment Summary

Month Ended August 31, 2023

	August	July	Variance
Cash, Bank Deposits, and Bank Investment Accounts	\$2,577,993	\$2,258,930	\$319,063
<u>Investments</u>			
Agency Managed			
Citizens Business Bank (CBB) Repurchase (Sweep)	\$6,443,009	\$5,723,992	\$719,017
Local Agency Investment Fund (LAIF)	26,013,912	26,013,912	-
California Asset Management Program (CAMP)	90,396,203	94,984,325	(4,588,122)
Total Agency Managed Investments	\$122,853,124	\$126,722,229	(\$3,869,105)
PFM Managed			
Certificates of Deposit	\$2,140,000	\$2,140,000	\$0
Bank Notes	1,642,767	0	1,642,767
Municipal Bonds	1,945,636	1,945,665	(29)
Federal Agency Commercial Mortage-Backed Securites	6,495,948	3,819,022	2,676,926
Supra-National Agency Bonds	1,669,563	1,669,528	35
Medium Term Notes	21,805,894	20,970,765	835,129
U.S. Treasury Notes	63,428,048	68,754,313	(5,326,265)
U.S. Government Sponsored Entities	15,877,188	15,878,350	(1,162)
Total PFM Managed Investments	\$115,005,044	\$115,177,643	(\$172,599)
Total Investments	\$237,858,168	\$241,899,872	(\$4,041,704)
Total Cash and Investments Available to the Agency	\$240,436,161	\$244,158,802	(\$3,722,641)
Restricted Deposits			
CAMP Water Connection Reserve	\$29,808,151	\$29,107,697	\$700,454
LAIF Self Insurance Reserve	6,573,509	6,573,509	-
Bond and Note Accounts	15,338,680	15,338,680	-
2020B Construction Accounts	41,691,153	41,639,523	51,630
California Employers' Retirement Benefit Trust Account - CERBT (Other Post	, ,		
Employment Benefits - OPEB)	20,685,633	21,148,472	(462,839)
Escrow Deposits	13,072,939	12,718,893	354,046
Total Restricted Deposits	\$127,170,065	\$126,526,774	\$643,291
Total Cash, Investments, and Restricted Deposits	\$367,606,226	\$370,685,576	(\$3,079,350)

Cash and Investment Summary

Month Ended August 31, 2023

Cash, Bank Deposits, and Bank Investment Accounts

CBB Demand Account (Negative balance offset by CBB Sweep Balance)	\$1,715,487
CBB Payroll Account	-
CBB Workers' Compensation Account	22,788
Subtotal Demand Deposits	\$1,738,275
Other Cash and Bank Accounts	
Petty Cash	\$2,250
Subtotal Other Cash	\$2,250
US Bank Pre-Investment Money Market Account	\$837,468
Total Cash and Bank Accounts	\$2,577,993
<u>Unrestricted Investments</u>	
CBB Repurchase (Sweep) Investments	
Freddie Mac (FHLMC)	\$6,443,009
Subtotal CBB Repurchase (Sweep)	\$6,443,009
Local Agency Investment Fund (LAIF)	
LAIF Fund	\$26,013,912
Subtotal Local Agency Investment Fund	\$26,013,912
California Asset Management Program (CAMP)	
Short Term	\$90,396,203
Subtotal CAMP	\$90,396,203
Subtotal Agency Managed Investment Accounts	\$122,853,124
Brokered Certificates of Deposit	
Brokered Certificates of Deposit	\$2,140,000
Subtotal Brokered Certificates of Deposit	\$2,140,000
Bank Notes	
Bank Notes	\$1,642,767
Subtotal Bank Notes	\$1,642,767

Cash and Investment Summary

Month Ended August 31, 2023

Unrestricted Investments Continued

Federal Agency Commercial Mortage-Backed Security	
Federal Agency Comm. Mortage-Backed Security	\$6,495,948
Subtotal Federal Agency Comm. Mortage-Backed Security	\$6,495,948
Supra-National Agency Bonds	+ -
Inter-American Development Bank Notes	\$1,669,563
Subtotal Supra-National Agency Bonds	\$1,669,563
Municipal Bonds	
Subtotal State and Local Municipal Bonds	\$1,945,636
Subtotal State and Municipal Bonds	\$1,945,636
Medium Term Notes	
Medium Term Notes	\$21,805,894
Subtotal Medium Term Notes	\$21,805,894
U.S. Treasury Notes	
Treasury Note	\$63,428,048
Subtotal U.S. Treasury Notes	\$63,428,048
U.S. Government Sponsored Entities	
Fannie Mae Bank	\$11,267,428
Freddie Mac Bank	3,471,348
Federal Home Loan Bank	1,138,412
Subtotal U.S. Government Sponsored Entities	\$15,877,188
Subtotal PFM Managed Investment Accounts	\$115,005,044
Total Investments	\$237,858,168
Restricted Deposits	
Investment Pool Accounts	
CAMP - Water Connection Reserves	\$29,808,151
LAIF - Self Insurance Fund Reserves	6,573,509
Subtotal Investment Pool Accounts	\$36,381,660

Cash and Investment Summary

Month Ended August 31, 2023

Bond and Note Accounts	
2017A Debt Service Accounts	\$427
2020A Debt Service Accounts	-
2020B Debt Service Accounts	36
2020B Capitalized Interest	15,338,217
Subtotal Bond and Note Accounts	\$15,338,680
2020B Construction Project Accounts	
LAIF Construction Project Accounts	\$30,624,380
CAMP Construction Project Accounts	11,066,773
Subtotal 2020B Construction Project Accounts	\$41,691,153
CalPERS	
CERBT Account (OPEB)	\$20,685,633
Subtotal CalPERS Accounts	\$20,685,633
Escrow Deposits	
W.M. Lyles Construction	\$12,275,987
MNR Construction, Inc.	796,952
Subtotal Escrow Deposits	\$13,072,939
Total Restricted Deposits	\$127,170,065
Total Cash, Investments, and Restricted Deposits as of August 31, 2023	\$367,606,226
Total Cash, Investments, and Restricted Deposits as of 08/31/2023	\$367,606,226
Less: Total Cash, Investments, and Restricted Deposits as of 07/31/2023	
Less. Total Cash, hivestillents, and kestificied Deposits as of 0//51/2023	370,685,576
Total Monthly Increase (Decrease)	(\$3,079,350)

г	1	Т	1				 	1
	Par	Cost Basis	Term	August	%	% Yield to	Maturity	Market
	Amount	Amount	(Days)	Value	Coupon	Maturity	Date	Value
Cash, Bank Deposits, and Bank Investment Account	<u>nts</u>							
Citizens Business Bank (CBB)								
Demand Account	\$1,715,487	\$1,715,487	N/A	\$1,715,487		N/A	N/A	\$1,715,487
Payroll Checking	0	0	N/A	0		N/A	N/A	0
Workers' Compensation Account	22,788	22,788	N/A	22,788		N/A	N/A	22,788
Subtotal CBB Accounts	\$1,738,275	\$1,738,275		\$1,738,275				\$1,738,275
US Bank (USB)								
Custodial Money Market (Investment Mgmt.)	\$365,578	\$365,578	N/A	\$365,578		4.83%	N/A	\$365,578
Custodial Money Market (Debt Service)	471,890	471,890	N/A	471,890		4.83%	N/A	471,890
Subtotal USB Account	\$837,468	\$837,468		\$837,468		4.83%		\$837,468
Petty Cash	\$2,250	\$2,250	N/A	\$2,250	. ,	N/A	N/A	\$2,250
Total Cash, Bank Deposits and								
Bank Investment Accounts	\$2,577,993	\$2,577,993	_	\$2,577,993	•		_	\$2,577,993
<u>Investments</u>								
CBB Daily Repurchase (Sweep) Accounts								
Freddie Mac (FHLMC)	\$6,443,009	\$6,443,009	N/A	\$6,443,009		0.10%	N/A	\$6,443,009
Subtotal CBB Repurchase Accounts	\$6,443,009	\$6,443,009		\$6,443,009		0.10%		\$6,443,009
LAIF Accounts								
Non-Restricted Funds	\$26,013,912	\$26,013,912	N/A	\$26,013,912		3.434%	N/A	\$26,013,912
Subtotal LAIF Accounts	\$26,013,912	\$26,013,912		\$26,013,912		3.434%	_	\$26,013,912
CAMP Accounts								
Non-Restricted Funds	\$90,396,203	\$90,396,203	N/A	\$90,396,203		5.52%	N/A	\$90,396,203
Subtotal CAMP Accounts	\$90,396,203	\$90,396,203	· -	\$90,396,203		5.52%	· -	\$90,396,203
Subtotal Agency Managed Investment Accounts	\$122,853,124	\$122,853,124	_	\$122,853,124		4.79%	_	\$122,853,124
Brokered Certificates of Deposit (CDs)								
Toronto Dominion Bank NY	\$1,065,000	\$1,065,000	725	\$1,065,000	5.47%	5.44%	10/25/24	\$1,064,531
Cooperat Rabobank UA/NY	1,075,000	1,075,000	1093	1,075,000	5.08%		07/17/26	1,051,845
Subtotal Brokered CDs	\$2,140,000	\$2,140,000	_	\$2,140,000		5.26%	, , <u> </u>	\$2,116,376
Bank Notes	¢1 (4F 000	¢1.642.746	1001	¢1.642.767	E 450/	F F00/	00/07/26	¢1 (F1 001
Wells Fargo Bank Note Subtotal Bank Notes	\$1,645,000 \$1.645.000	\$1,642,746 \$1.642.746	1081_	\$1,642,767 \$1.642,767	5.45%	5.50%	08/07/26_	\$1,651,891 \$1.651.891
	, ,,	ψ1,012, <i>i</i> 10		ψ1,01 2), σ,		5.5070		\$1,001,0 31
Federal Agency Commercial Mortgage-Backed Sec		ATT (COO	4055		0.050/	4.040/	44 /04 /05	APP 2 4 4 0
FHMS K061 A2	\$790,000	\$765,683	1257	\$767,617	3.35%		11/01/26	\$752,142
FHMS K064 A2	1,160,000	1,094,206	1291	1,094,920	3.22%		03/01/27	1,095,374
FHLMC Multifamily Structured Note	660,000	622,282	1322	622,681	3.24%		04/01/27	623,362
FHLMC Multifamily Structured Note	1,025,000	958,535	1379	959,017	3.12%		06/01/27	961,271
FHMS KJ46 A1	884,573	884,551	1771	884,552	4.78%		06/01/28	876,830
FHMS K505 A2	1,075,000	1,085,737	1778	1,085,477	4.82%		06/01/28	1,072,522
FNA 2023-M6 A2	1,100,000	1,081,352 \$6,492,346	1797_	1,081,684 \$6,495,948	4.19%	4.58% 4.75%	07/01/28_	1,065,282
Subtotal Fed. Agcy. Comm. Mortgage-Backed Securit	\$6,694,573	\$0,49Z,346		\$0,495,948		4./5%		\$6,446,783

			,				,	
	Par	Cost Basis	Term	August	- %	% Yield to	Maturity	Market
	Amount	Amount	(Days)	Value	Coupon	Maturity	Date	Value
Investments (continued)								
US Treasury Note								
US Treasury Note	\$235,000	\$242,022	1824	\$236,521	2.13%	1.50%	09/30/24	\$227,105
US Treasury Note	595,000	614,454	1822	599,548	2.25%	1.57%	10/31/24	574,640
US Treasury Note	510,000	521,814	1789	513,011	2.13%	1.63%	11/30/24	490,795
US Treasury Note	1,820,000	1,876,875	1258	1,840,616	1.50%	0.58%	11/30/24	1,737,531
US Treasury Note	1,445,000	1,383,587	1009	1,414,446	1.13%	2.73%	01/15/25	1,368,009
US Treasury N/B Note	1,430,000	1,357,383	579	1,363,152	1.50%	4.88%	02/15/25	1,357,383
US Treasury Note	340,000	335,232	1475	337,938	0.25%	0.60%	05/31/25	313,278
US Treasury Note	1,900,000	1,866,230	1440	1,885,038	0.25%	0.71%	05/31/25	1,750,672
US Treasury Note	2,050,000	2,027,898	1488	2,039,157	0.25%	0.52%	08/31/25	1,871,266
US Treasury Note	990,000	968,228	1463	978,690	0.25%	0.81%	09/30/25	901,828
US Treasury Note	1,600,000	1,573,125	1482	1,586,218	0.25%	0.67%	09/30/25	1,457,500
US Treasury Note	435,000	427,965	1658	431,517	0.38%	0.74%	11/30/25	394,762
US Treasury Note	1,910,000	1,873,218	1623	1,891,393	0.38%	0.82%	11/30/25	1,733,325
US Treasury Note	2,925,000	2,845,591	1489	2,881,216	0.38%	1.06%	11/30/25	2,654,438
US Treasury Note	815,000	810,034	1814	812,667	0.38%	0.50%	12/31/25	738,339
US Treasury Note	1,780,000	1,751,145	1699	1,765,530	0.38%	0.73%	12/31/25	1,612,569
US Treasury Note	870,000	820,995	1439	839,929	0.38%	1.86%	01/31/26	785,039
US Treasury Note	1,520,000	1,466,087	1486	1,487,964	0.38%	1.27%	01/31/26	1,371,563
US Treasury Note	1,540,000	1,400,437	1368	1,449,917	0.38%	2.95%	01/31/26	1,389,609
US Treasury Note	2,345,000	2,248,910	1479	2,287,632	0.38%	1.42%	01/31/26	2,115,996
US Treasury Note	2,940,000	3,257,428	1822	3,093,836	2.63%	0.43%	01/31/26	2,801,269
US Treasury Note	1,765,000	1,717,428	1544	1,736,931	0.50%	1.15%	02/28/26	1,593,464
US Treasury Note	3,110,000	3,068,088	1821	3,089,032	0.50%	0.78%	02/28/26	2,807,747
US Treasury N/B Note	1,360,000	1,359,469	1664	1,359,699	0.75%	0.76%	03/31/26	1,234,200
US Treasury N/B Note	1,464,000	1,453,192	1805	1,457,994	0.75%	0.90%	05/31/26	1,320,345
US Treasury N/B Note	2,120,000	1,942,947	1453	1,997,781	0.75%	2.99%	05/31/26	1,911,975
US Treasury N/B Note	890,000	819,461	1637	841,523	0.88%	2.77%	09/30/26	798,497
US Treasury N/B Note	1,190,000	1,086,851	1604	1,117,654	0.88%	3.00%	09/30/26	1,067,653
US Treasury Note	1,500,000	1,457,637	1686	1,468,265	2.25%	2.91%	02/15/27	1,394,531
US Treasury N/B Note	2,115,000	1,890,281	1729	1,941,230	0.50%	2.92%	04/30/27	1,836,745
US Treasury Note	1,055,000	936,436 3,142,905	1784 1804	962,090	0.50%	2.99%	06/30/27	911,421
US Treasury Note US Treasury Note	3,315,000 1,965,000	1,952,181	1792	3,177,248 1,954,342	2.25% 4.13%	3.40% 4.27%	08/15/27 09/30/27	3,060,159 1,946,578
US Treasury Note	1,105,000	1,120,366	1788	1,118,072	4.13%	3.81%	10/31/27	1,094,813
US Treasury Note	2,165,000	1,843,717	1759	1,887,188	0.50%	3.91%	10/31/27	1,849,722
US Treasury Note	1,925,000	1,932,971	1639	1,932,543	3.88%	3.77%	11/30/27	1,889,809
US Treasury Note	2,235,000	2,145,949	1750	2,152,157	2.75%	3.66%	02/15/28	2,093,217
US Treasury Note	620,000	613,122	1820	613,795	4.00%	4.25%	02/29/28	612,347
US Treasury Note	2,160,000	2,158,312	1795	2,158,427	3.63%	3.64%	03/31/28	2,099,587
US Treasury Note	625,000	561,694	1786	565,700	1.25%	3.52%	03/31/28	546,094
US Treasury Note	1,200,000	1,194,609	1826	1,194,972	3.50%	3.60%	04/30/28	1,160,250
US Treasury N/B Note	980,000	965,032	1817	965,469	4.00%	4.34%	06/30/28	968,363
Subtotal US Treasuries	\$64,859,000	\$63,031,307	_	\$63,428,048	-	2.17%		\$59,844,433
U.S. Government Sponsored Entities								
Federal Home Loan Bank	¢100.000	\$189,327	1,824	\$189,939	2 500/	2 500/	02/12/24	¢107 407
	\$190,000				2.50%	2.58%	02/13/24	\$187,497
Fannie Mae Bond	2,055,000	2,130,234	1,769	2,076,009	1.63%	0.85%	01/07/25	1,959,323
Freddie Mac Bond	1,215,000	1,214,065	1,825	1,214,728	1.50%	1.52%	02/12/25	1,153,728
Federal Home Loan Bank	950,000	945,288	1,824	948,473	0.50%	0.60%	04/14/25	883,435
Fannie Mae Bond	495,000	496,628	1,792	495,544	0.63%	0.56%	04/22/25	460,601
Fannie Mae Bond	1,275,000	1,272,373	1,824	1,274,138	0.63%	0.67%	04/22/25	1,186,398

		G . D .	m			%	36	36.3.
	Par	Cost Basis	Term	August	%	Yield to	Maturity	Market
	Amount	Amount	(Days)	Value	Coupon	Maturity	Date	Value
Investments (continued)								
Fannie Mae Bond	1,425,000	1,432,296	1,782	1,427,453	0.63%	0.52%	04/22/25	1,325,974
Fannie Mae Bond	240,000	241,126	1,716	240,430	0.50%	0.40%	06/17/25	221,640
Fannie Mae Bond	995,000	996,473	1,693	995,570	0.50%	0.47%	06/17/25	918,881
Fannie Mae Bond	1,435,000	1,441,931	1,778	1,437,553	0.50%	0.40%	06/17/25	1,325,221
Fannie Mae Bond	1,480,000	1,476,936	1,824	1,478,900	0.50%	0.54%	06/17/25	1,366,778
Freddie Mac Bond	895,000	890,543	1,824	893,316	0.38%	0.48%	07/21/25	821,859
Fannie Mae Bond	950,000	945,554	1,824	948,235	0.38%	0.47%	08/25/25	869,007
Freddie Mac Bond	1,365,000	1,360,891	1,824	1,363,304	0.38%	0.44%	09/23/25	1,245,534
Fannie Mae Bond	895,000	891,796	1,821	893,596	0.50%	0.57%	11/07/25	814,733
Subtotal U.S. Gov't Sponsored Entities	\$15,860,000	\$15,925,461	_	\$15,877,188	•	0.66%	_	\$14,740,609
Supra-National Agency Bond								
Inter-American Development Bank Notes	\$1,670,000	\$1,668,764	1,096	\$1,669,563	0.50%	0.52%	09/23/24	\$1,587,534
Subtotal Supra-National Agency Bond	\$1,670,000	\$1,668,764		\$1,669,563		0.52%		\$1,587,534
Investments (continued)								
Municipal Bonds	¢250.000	¢240.020	1457	¢2.40.00.4	0.510/	0.530/	00/01/24	\$239.022
Maryland State GO Bond CA State Dept of Wtr Res	\$250,000 100,000	\$249,930 100,000	1457 1578	\$249,984 100,000	0.51% 0.56%	0.52% 0.56%	08/01/24 12/01/24	\$239,022 94,202
Univ. of CA Revenue Bond	90,000	90,326	1764	90,111	0.88%	0.81%	05/15/25	83,861
Univ. of CA Revenue Bond	205,000	205,000	1764	205,000	0.88%	0.88%	05/15/25	191,017
Florida State Board of Admin. Taxable Rev	200,000	201,414	1749	200,541	1.26%	1.11%	07/01/25	186,178
Florida State Board of Admin. Taxable Rev	520,000	520,000	1749	520,000	1.26%	1.26%	07/01/25	484,063
Los Angeles CCD CA Taxable GO Bonds	375,000	375,000	1725	375,000	0.77%	0.77%	08/01/25	345,840
NJ Turnpike Authority	205,000	205,000	1792	205,000	1.05%	1.05%	01/01/26	188,190
Subtotal State and Local Municipal Bonds	\$1,945,000	\$1,946,670		\$1,945,636		0.93%		\$1,812,373
Medium Term Notes								
Pfizer Inc	\$1,260,000	\$1,276,393	1807	\$1,261,540	2.95%	2.67%	03/15/24	\$1,242,496
Amazon Com. Inc.	560,000	559,182	1096	559,811	0.45%	0.50%	05/12/24	541,065
Walmart Inc	1,425,000	1,495,196	1768	1,436,349	2.85%	1.78%	07/08/24	1,392,825
JP Morgan Chase	570,000	570,000	1461	570,000	0.65%	0.65%	09/16/24	568,580
Toyota Motor	315,000	318,078	1724	315,948	1.80%	1.58%	02/13/25	299,342
Toyota Motor	425,000	429,152	1724	426,279	1.80%	1.58%	02/13/25	403,874
JP Morgan Chase	555,000	555,000	1461	555,000	0.82%	0.82%	06/01/25	532,919
Pepsico Inc	1,115,000	1,092,510	899	1,097,864	3.50%	4.37%	07/17/25	1,084,151
Intel Corp	1,115,000	1,091,474	911	1,097,000	3.70%	4.60%	07/29/25	1,083,644
JP Morgan Chase	355,000	355,000	1460	355,000	0.77%	0.77%	08/09/25	337,344
Microsoft Corp (Callable)	560,000	543,346	1008	546,881	3.13%	4.28%	11/03/25	540,504
Bristol Myers	349,000	345,524	1606	347,260	0.75%	0.98%	11/13/25	317,982
Bank of Americ Corp	880,000	880,000	1472	880,000	3.38%	3.38%	04/02/26	845,463
State Street Corporation Corp Notes	775,000 1,100,000	730,290 1,112,199	1078 1625	733,899 1,107,798	2.65% 2.40%	4.77% 2.14%	05/19/26	728,342 1,031,408
Microsoft Corp (Callable) Paccar Financial Corp Note	830,000	833,818	1025	833,745	5.05%	4.88%	08/08/26 08/10/26	832,383
Bank of Americ Corp	720,000	720,000	1096	720,000	5.53%	5.53%	08/18/26	723,748
Mastercard Inc	1,705,000	1,621,148	1430	1,635,983	2.95%	4.33%	11/21/26	1,607,636
Target Corp	150,000	149,745	1817	149,827	1.95%	1.99%	01/15/27	137,001
Target Corp	690,000	689,579	1810	689,714	1.95%	1.96%	01/15/27	630,203
Truist Financial Corp	935,000	817,779	1824	842,971	1.13%	3.91%	08/03/27	789,832
Home Depot Inc	1,145,000	1,079,586	1688	1,087,879	2.80%	4.17%	09/14/27	1,063,177
Amazon Înc	1,075,000	1,079,322	1804	1,078,708	4.55%	4.46%	12/01/27	1,070,976
Walmart Inc	1,330,000	1,327,034	1794	1,327,209	4.55%	3.95%	04/15/28	1,288,243

Г	Т	Т	<u> </u>		l	1		1
	Par	Cost Basis	Term	August	0/	% V:-1.4	Maturity	Market
	Amount	Amount	(Days)	Value	% Coupon	Yield to Maturity	Date	Value
Investments (continued)	Amount	Amount	(Days)	varuc	Coupon	Maturity	Date	varuc
Apple Inc	1,330,000	1,334,190	1819	1,333,941	4.55%	3.93%	05/10/28	1,298,569
John Deere Capital Corp	160,000	162,176	1827	162,118	4.95%	4.64%	07/14/28	160,305
John Deere Capital Corp	280,000	283,802	1824	283,707	4.95%	4.64%	07/14/28	280,534
John Deere Capital Corp	370,000	369,449	1827	369,463	4.95%	4.98%	07/14/28	370,706
Subtotal Medium Term Notes	\$22,079,000	\$21,820,971	_	\$21,805,894	-	3.40%	·	\$21,203,252
Subtotal PFM Managed Investment Accounts	\$116,892,573	\$114,668,265	-	\$115,005,044	<u>.</u>	2.42%	· –	\$109,403,251
Total Investments	\$239,745,697	\$237,521,389		\$237,858,168				\$232,256,375
(Source of Investment Amortized Cost: PFM)			_		•		_	
Restricted Deposits								
Investment Pool Accounts								
CAMP - Water Connection Reserves	\$29,808,151	\$29,808,151	N/A	\$29,808,151		5.52%	N/A	\$29,808,151
LAIF - Self Insurance Reserves	6,573,509	6,573,509	N/A	6,573,509		3.43%	N/A	6,573,509
Total Investment Pool Accounts	\$36,381,660	\$36,381,660	_	\$36,381,660	_	5.14%	-	\$36,381,660
Bond and Note Accounts								
2017A Debt Service Accounts	\$427	\$427	N/A	\$427		0.00%	N/A	\$427
2020A Debt Service Accounts	0	0	N/A	0		0.00%	N/A	0
2020B Debt Service Accounts	36	36	N/A	36		0.00%	N/A	36
2020B Capitalized Interest Account	15,338,217	15,338,217	N/A	15,338,217		5.52%	N/A	15,338,217
Total Bond and Note Accounts	\$15,338,680	\$15,338,680	_	\$15,338,680	="	5.52%	_	\$15,338,680
2020B Construction Project Account								
LAIF Construction Fund	\$30,624,380	\$30,624,380	N/A	\$30,624,380		3.43%	N/A	\$30,624,380
CAMP Construction Fund	11,066,773	11,066,773	_	11,066,773	_	5.52%	N/A	11,066,773
Total 2020B Construction Project Accts	\$41,691,153	\$41,691,153	_	\$41,691,153	<u>-</u>	3.99%		\$41,691,153
CalPERS Deposits								
CERBT Account (OPEB)	\$16,000,000	\$16,000,000	N/A	\$20,685,633		N/A	N/A	\$20,685,633
Subtotal CalPERS Deposits	\$16,000,000	\$16,000,000	,	\$20,685,633	•	11/11		\$20,685,633
CERBT Strategy 2 Performance as of July 31, 2023 based on	1 year net return was 0.	37%		, ,,,,,,,,,				, ,,,,,,,,
Escrow Deposits								
W. M. Lyles Construction	\$12,275,987	\$12,275,987	N/A	\$12,275,987		N/A	N/A	\$12,275,987
MNR Construction, Inc	796,952	796,952	N/A	796,952		N/A	N/A	796,952
Subtotal Escrow Deposits	\$13,072,939	\$13,072,939	-	\$13,072,939	-	,	_	\$13,072,939
Total Restricted Deposits	\$122,484,432	\$122,484,432	_	\$127,170,065	_		_	\$127,170,065
Total Cash, Investments, and Restricted Deposits as of August 31, 2023	\$364,808,122	\$362,583,814		\$367,606,226				\$362,004,433
· · · · · · · · · · · · · · · · · · ·			=		=		-	, , ,

Cash and Investment Summary

Month Ended August 31, 2023

August Purchases

No.	Date	Transaction	Investment Security	Туре	Par Amount Purchased	Yield to Maturity
1	8/11/2023	Buy	Paccar Financial Corp Note	Corporate Note	\$830,000	4.880%
2	8/18/2023	Buy	Bank of America Corp Note	Corporate Note	720,000	5.530%
3	8/18/2023	Buy	FHMS K064 A2	Fed. Agcy. Mortgage-Backed Security	1,160,000	4.950%
4	8/18/2023	Buy	FHLMC Multifamily Structured Note	Fed. Agcy. Mortgage-Backed Security	660,000	4.970%
5	8/22/2023	Buy	FHLMC Multifamily Structured Note	Fed. Agcy. Mortgage-Backed Security	1,025,000	5.010%
6	8/22/2023	Buy	Wells Fargo Bank Note	Medium Term Note 1,645,000		5.500%
			Total Purchases		\$ 6,040,000	

August Investment Maturities, Calls & Sales

					Par Amount	Investment
No. Date		Transaction	Investment Security	Type	Matured/Sold	Yield to Maturity
1	8/11/2023	Sell	US Treasury Note	US Treasury	\$850,000	1.900%
2	8/18/2023	Sell	Bank of America Corp Note	Corporate Note	725,000	0.810%
3	8/18/2023	Sell	US Treasury Note	US Treasury	145,000	0.350%
4	8/18/2023	Sell	US Treasury Note	US Treasury	1,495,000	1.900%
5	8/18/2023	Sell	US Treasury Note	US Treasury	175,000	1.780%
6	8/22/2023	Sell	US Treasury Note	US Treasury	400,000	1.780%
7	8/22/2023	Sell	US Treasury Note	US Treasury	590,000	1.780%
8	8/22/2023	Sell	US Treasury Note	US Treasury	1,075,000	1.500%
9	8/22/2023	Sell	US Treasury Note	US Treasury	410,000	1.780%
10	8/22/2023	Sell	US Treasury Note	US Treasury	210,000	0.470%
			Total Maturities, Calls & Sales		\$ 6,075,000	

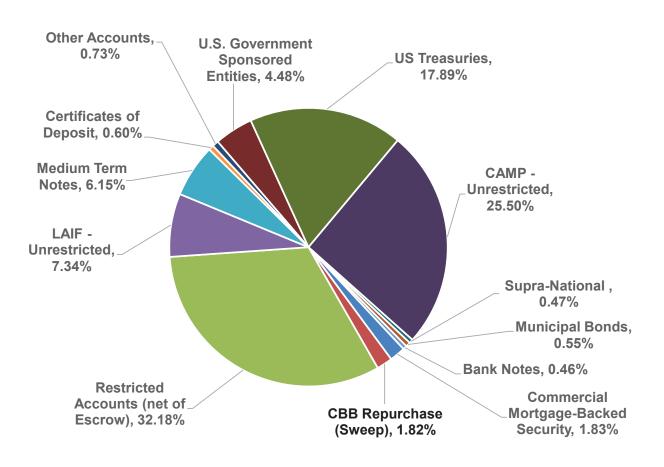
Cash and Investment Summary

Month Ended August 31, 2023

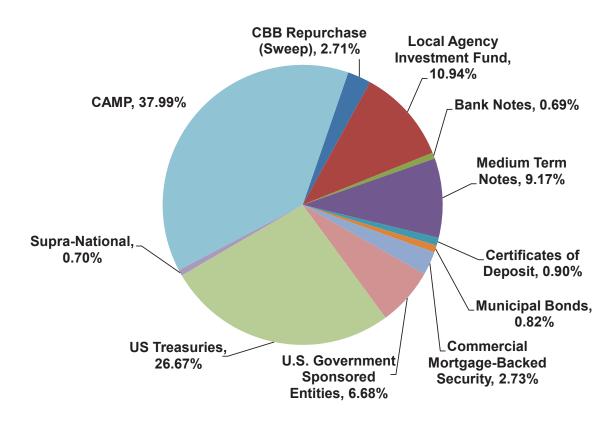
<u>Directed Investment Category</u>	Amount Invested	Yield
CBB Repurchase (Sweep)	\$6,443,009	0.100%
LAIF - Unrestricted	26,013,912	3.434%
CAMP - Unrestricted	90,396,203	5.520%
Brokered Certificates of Deposit	2,140,000	5.259%
Bank Notes	1,642,767	5.500%
Medium Term Notes	21,805,894	3.401%
Commercial Mortage-Backed Security	6,495,948	4.750%
Municipal Bonds	1,945,636	0.926%
Supra-National Bonds	1,669,563	0.520%
US Treasury Notes	63,428,048	2.167%
U.S. Government Sponsored Entities	15,877,188	0.659%
Total Investment Portfolio	\$237,858,168	
Investment Portfolio Rate of Return		3.636%
Restricted/Transitory/Other Accounts	Amount Invested	Yield
CalPERS OPEB (CERBT) Account	\$20,685,633	N/A
CAMP Restricted Water Connection Reserve	29,808,151	5.520%
LAIF Restricted Insurance Reserve	6,573,509	3.434%
US Bank - 2017A Debt Service Accounts	427	0.000%
US Bank - 2020A Refunding Bond Accounts	0	0.000%
US Bank - 2020B Revenue Note Accounts	15,338,253	5.520%
US Bank - Pre-Investment Money Market Account	837,468	4.830%
LAIF Construction Account	30,624,380	3.434%
CAMP Construction Account	11,066,773	5.520%
Citizens Business Bank - Demand Account	1,715,487	N/A
Citizens Business Bank - Workers' Compensation Account	22,788	N/A
Citizens Business Bank - Payroll Account	0	N/A
Other Accounts*	2,250	N/A
Escrow Account	13,072,939	N/A
Total Restricted/Transitory/Other Accounts	<i>\$129,748,058</i>	
Average Yield of Other Accounts		4.691%
Total Agency Directed Deposits	\$367,606,226	

^{*}Petty Cash

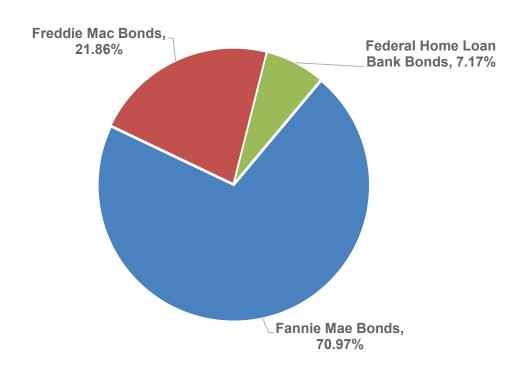
Inland Empire Utilities Agency Treasurer's Report of Financial Affairs Month Ended August 31, 2023 Agency Investment Portfolio (Net of Escrow Accounts) \$354,533,287



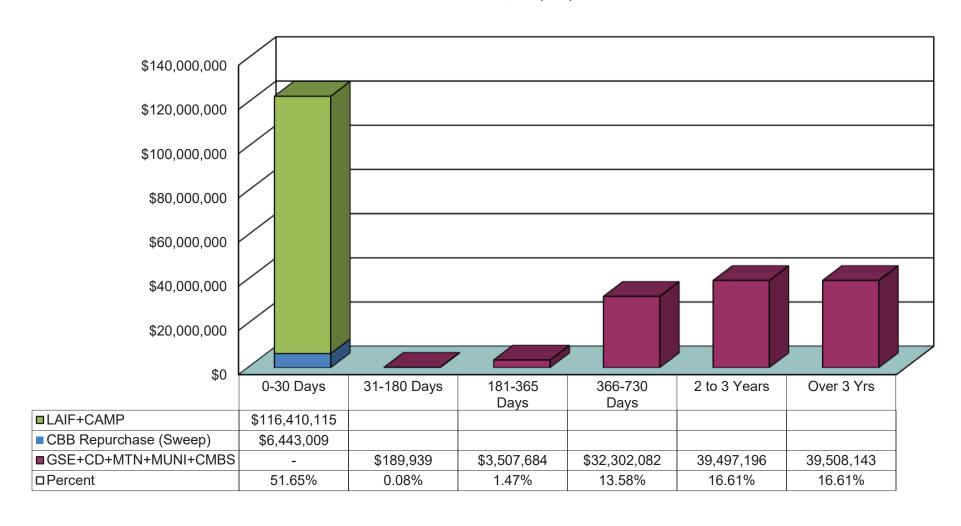
Inland Empire Utilities Agency
Treasurer's Report of Financial Affairs
Month Ended August 31, 2023
Unrestricted Agency Investment Portfolio
\$237,858,168



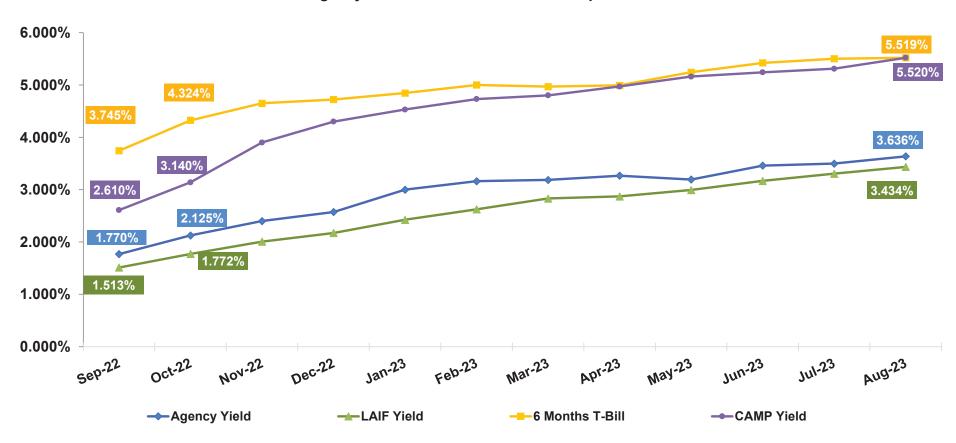
Inland Empire Utilities Agency
Treasurer's Report of Financial Affairs
Month Ended August 31, 2023
U.S. Government Sponsored Entities Portfolio
\$15,877,188



Inland Empire Utilities Agency Treasurer's Report of Financial Affairs Month Ended August 31, 2023 Agency Investment Portfolio Maturity Distribution (Unrestricted) \$237,858,168



Inland Empire Utilities Agency Treasurer's Report of Financial Affairs Month Ended August 31, 2023 Agency Investment Portfolio Yield Comparison



AGENCY REPRESENTATIVES' REPORTS

4A



SAWPA

SANTA ANA WATERSHED PROJECT AUTHORITY

11615 Sterling Avenue, Riverside, California 92503 ● (951) 354-4220

Meeting Access Via Computer (Zoom):	Meeting Access Via Telephone:
 https://sawpa.zoom.us/j/89583380799 	• 1 (669) 900-6833
Meeting ID: 895 8338 0799	Meeting ID: 895 8338 0799

This meeting will be conducted in person at the address listed above. As a convenience to the public, members of the public may also participate virtually using one of the options set forth above. Any member of the public may listen to the meeting or make comments to the Commission using the call-in number or Zoom link above. However, in the event there is a disruption of service which prevents the Authority from broadcasting the meeting to members of the public, the meeting will not be postponed or rescheduled but will continue without remote participation. The remote participation option is provided as a convenience to the public and is not required. Members of the public are welcome to attend the meeting in-person.

REGULAR COMMISSION MEETING TUESDAY, OCTOBER 17, 2023 – 9:30 A.M.

<u>AGENDA</u>

- 1. CALL TO ORDER/PLEDGE OF ALLEGIANCE (Bruce Whitaker, Chair)
- 2. ROLL CALL

3. PUBLIC COMMENTS

Members of the public may address the Commission on items within the jurisdiction of the Commission; however, no action may be taken on an item not appearing on the agenda unless the action is otherwise authorized by Government Code §54954.2(b).

Members of the public may make comments in-person or electronically for the Commissions' consideration by sending them to publiccomment@sawpa.org with the subject line "Public Comment". Submit your electronic comments by 5:00 p.m. on Monday, October 16, 2023. All public comments will be provided to the Chair and may be read into the record or compiled as part of the record. Individuals have a limit of three (3) minutes to make comments and will have the opportunity when called upon by the Commission.

4. ITEMS TO BE ADDED OR DELETED

Pursuant to Government Code §54954.2(b), items may be added on which there is a need to take immediate action and the need for action came to the attention of the SAWPA Commission subsequent to the posting of the agenda.

5. CONSENT CALENDAR

All matters listed on the Consent Calendar are considered routine and non-controversial and will be acted upon by the Commission by one motion as listed below.

A. APPROVAL OF MEETING MINUTES: SEPTEMBER 19, 2023

Recommendation: Approve as posted.

B. TREASURER'S REPORT: JULY 2023

Recommendation: Approve as posted.

C. TREASURER'S REPORT: AUGUST 2023

Recommendation: Approve as posted.

6. NEW BUSINESS

A. <u>SAWPA BUILDING LANDSCAPING REFRESH AND IRRIGATION REPLACEMENT REQUEST FOR BIDS (CM#2023.60)</u>

Presenter: David Ruhl **Recommendation:**

- Direct the General Manager to file a Notice of Exemption for the Landscaping Refresh and Irrigation Replacement Project with the Riverside County Clerk's Office, and
- 2. Direct the General Manager to issue a Notice Inviting Bids, upon completion of the Final Plans and Specifications, for the Construction of the Landscaping Refresh and Irrigation Replacement Project.

7. INFORMATIONAL REPORTS

Recommendation: Receive for information.

A. CASH TRANSACTIONS REPORT - AUGUST 2023

Presenter: Karen Williams

B. <u>INTER-FUND BORROWING – AUGUST 2023 (CM#2023.61)</u>

Presenter: Karen Williams

C. <u>PERFORMANCE INDICATORS/FINANCIAL REPORTING – JULY 2023 (CM#2023.62)</u> Presenter: Karen Williams

D. PROJECT AGREEMENT 25 – OWOW FUND – FINANCIAL REPORT, JULY 2023

Presenter: Karen Williams

E. PROJECT AGREEMENT 25 – OWOW FUND – FINANCIAL REPORT, AUGUST 2023 Presenter: Karen Williams

F. PROJECT AGREEMENT 26 - ROUNDTABLE FUND - FINANCIAL REPORT, JULY 2023

Presenter: Karen Williams

G. PROJECT AGREEMENT 26 – ROUNDTABLE FUND – FINANCIAL REPORT, AUGUST 2023

Presenter: Karen Williams

H. GENERAL MANAGER REPORT

Presenter: Jeff Mosher

I. STATE LEGISLATIVE REPORT

Presenter: Jeff Mosher

J. CHAIR'S COMMENTS/REPORT

K. COMMISSIONERS' COMMENTS

L. COMMISSIONERS' REQUEST FOR FUTURE AGENDA ITEMS

8. CLOSED SESSION

A. CONFERENCE WITH LEGAL COUNSEL - ANTICIPATED LITIGATION

Significant exposure to litigation pursuant to paragraph (2) or (3) of subdivision (d) of Section 54956.9: one case | PFAS Regional Analysis Phase I Consultant Contract

9. CLOSED SESSION REPORT

10. ADJOURNMENT

PLEASE NOTE:

Americans with Disabilities Act: If you require any special disability related accommodations to participate in this meeting, call (951) 354-4220 or email svilla@sawpa.org. 48-hour notification prior to the meeting will enable staff to make reasonable arrangements to ensure accessibility for this meeting. Requests should specify the nature of the disability and the type of accommodation requested.

Materials related to an item on this agenda submitted to the Commission after distribution of the agenda packet are available for public inspection during normal business hours at the SAWPA office, 11615 Sterling Avenue, Riverside, and available at www.sawpa.org, subject to staff's ability to post documents prior to the meeting.

Declaration of Posting

I, Sara Villa, Clerk of the Board of the Santa Ana Watershed Project Authority declare that on October 12, 2023, a copy of this agenda has been uploaded to the SAWPA website at www.sawpa.org and posted at SAWPA's office at 11615 Sterling Avenue, Riverside, California.

2023 SAWPA Commission Meetings/Events

First and Third Tuesday of the Month

(NOTE: All meetings begin at 9:30 a.m., unless otherwise noticed, and are held at SAWPA.)

January		February	
1/3/23	Commission Workshop [cancelled]	2/7/23	Commission Workshop
1/17/23	Regular Commission Meeting	2/21/23	Regular Commission Meeting
March		April	
3/7/23	Commission Workshop	4/4/23	Commission Workshop
3/21/23	Regular Commission Meeting	4/18/23	Regular Commission Meeting
May		June	
5/2/23	Commission Workshop [cancelled]	6/6/23	Commission Workshop
5/16/23	Regular Commission Meeting	6/20/23	Regular Commission Meeting
5/9 - 5/11/2	23 ACWA Spring Conference, Monterey, CA		
July		August	
7/4/23	Commission Workshop [cancelled]	8/1/23	Commission Workshop [cancelled]
7/18/23	Regular Commission Meeting	8/15/23	Regular Commission Meeting [cancelled]
September	1	October	
9/5/23	Commission Workshop	10/3/23	Commission Workshop [cancelled]
9/19/23	Regular Commission Meeting	10/17/23	Regular Commission Meeting
November		December	
11/7/23	Commission Workshop	12/5/23	Commission Workshop
11/21/23	Regular Commission Meeting	12/19/23	Regular Commission Meeting
11/28 11/	30/23 ACWA Fall Conference, Indian Wells, CA		-

AGENCY REPRESENTATIVES' REPORTS

4B

The Metropolitan Water District of Southern California



The mission of the Metropolitan Water District of Southern California is to provide its service area with adequate and reliable supplies of high-quality water to meet present and future needs in an environmentally and economically responsible way.

Special Board of Directors - Final

September 26, 2023

10:30 AM

Tuesday, September 26, 2023 Meeting Schedule

08:30 a.m. PWSCRC 10:30 a.m. Sp BOD 12:30 p.m. Break 01:00 p.m. EXEC 02:30 p.m. LTRPPBM

Agendas, live streaming, meeting schedules, and other board materials are available here: https://mwdh2o.legistar.com/Calendar.aspx. A listen-only phone line is available at 1-877-853-5257; enter meeting ID: 891 1613 4145. Members of the public may present their comments to the Board on matters within their jurisdiction as listed on the agenda via in-person or teleconference. To participate via teleconference 1-833-548-0276 and enter meeting ID: 815 2066 4276 or click https://us06web.zoom.us/j/81520664276pwd=a1RTQWh6V3h3ckFhNmdsUWpKR1c2Z z09

MWD Headquarters Building - 700 N. Alameda Street - Los Angeles, CA 90012 Teleconference Locations:

Covina Irrigating Company • 146 E. College Street • Covina, CA 91723 3008 W. 82nd Place • Inglewood, CA 90305 20 Civic Center Plaza • Santa Ana CA 92701

- 1. Call to Order
- 2. Roll Call
- 3. Determination of a Quorum
- 4. Opportunity for members of the public to address the Board limited to the items listed on agenda. (As required by Gov. Code §54954.3(a)
- 5. OTHER MATTERS

5-1	Discussion of Department Head Performance Evaluations [Public	<u>21-2709</u>
	Employees' performance evaluations; General Manager, General	
	Counsel, and Ethics Officer; to be heard in closed session pursuant to Gov. Code 54957.]	

5-2 Report on Department Head 2023 Salary Survey 21-2710

Attachments: 09262023 Sp BOD 5-2 Presentation

5-3 Discuss and Approve Compensation Recommendations for 21-2711 General Manager, General Counsel, and Ethics Office

Special Board Meeting September 26, 2023

Page 2

6. FOLLOW-UP ITEMS

NONE

7. FUTURE AGENDA ITEMS

8. ADJOURNMENT

NOTE: Each agenda item with a committee designation will be considered and a recommendation may be made by one or more committees prior to consideration and final action by the full Board of Directors. The committee designation appears in parenthesis at the end of the description of the agenda item, e.g. (EOT). Board agendas may be obtained on Metropolitan's Web site https://mwdh2o.legistar.com/Calendar.aspx

Writings relating to open session agenda items distributed to Directors less than 72 hours prior to a regular meeting are available for public inspection at Metropolitan's Headquarters Building and on Metropolitan's Web site https://mwdh2o.legistar.com/Calendar.aspx.

Requests for a disability-related modification or accommodation, including auxiliary aids or services, in order to attend or participate in a meeting should be made to the Board Executive Secretary in advance of the meeting to ensure availability of the requested service or accommodation.

The Metropolitan Water District of Southern California



The mission of the Metropolitan Water District of Southern California is to provide its service area with adequate and reliable supplies of high-quality water to meet present and future needs in an environmentally and economically responsible way.

Board of Directors - Final - Revised 2

October 10, 2023

1:00 PM

Tuesday, October 10, 2023 Meeting Schedule

08:30 a.m. L&C

10:30 a.m. FAIRP

12:30 p.m. Break

01:00 p.m. BOD

02:30 p.m. Bay-Delta

Agendas, live streaming, meeting schedules, and other board materials are available here: https://mwdh2o.legistar.com/Calendar.aspx. A listen-only phone line is available at 1-877-853-5257; enter meeting ID: 891 1613 4145. Members of the public may present their comments to the Board on matters within their jurisdiction as listed on the agenda via in-person or teleconference. To participate via teleconference 1-833-548-0276 and enter meeting ID: 815 2066 4276 or click https://us06web.zoom.us/j/81520664276pwd=a1RTQWh6V3h3ckFhNmdsUWpKR1c2Z z09

MWD Headquarters Building • 700 N. Alameda Street • Los Angeles, CA 90012 Teleconference Locations:

City of Fullerton City Hall • 303 W. Commonwealth Avenue • Fullerton, CA 92832 20 Civic Center Plaza • Santa Ana CA 92701 3008 W. 82nd Place • Inglewood, CA 90305

1. Call to Order

- a. Invocation: Director Martin Miller, San Diego County Water Authority
- b. Pledge of Allegiance: Director Cynthia Kurtz, City of Pasadena

2. Roll Call

- 3. Determination of a Quorum
- 4. Opportunity for members of the public to address the Board on matters within the Board's jurisdiction. (As required by Gov. Code §54954.3(a))

5. OTHER MATTERS AND REPORTS

A. Report on Directors' Events Attended at Metropolitan's Expense

21-2492

Attachments: 10102023 BOD 5A Report

Page 2			DC1 10, 2020	
	B. Chair's Monthly Activity Report		<u>21-2493</u>	
		Attachments: 10102023 BOD 5B Report 10102023 BOD 5B Supplemental Report		
	C.	General Manager's summary of activities	<u>21-2494</u>	
		Attachments: 10102023 BOD 5C Report		
	D.	General Counsel's summary of activities	<u>21-2495</u>	
		Attachments: 10102023 BOD 5D Report		
	E.	General Auditor's summary of activities	21-2496	
		Attachments: 10102023 BOD 5E Report		
	F.	Ethics Officer's summary of activities	21-2497	
		Attachments: 10102023 BOD 5F Report		
		** CONSENT CALENDAR ITEMS ACTION **		
6.	CON	NSENT CALENDAR OTHER ITEMS - ACTION		
	A. Approval of the Minutes of the Board of Directors Meeting of September 12, 2023 (Copies have been submitted to ear Director, any additions, corrections, or omissions)			
		Attachments: 10102023 BOD 6A (09122023) Minutes B. Approve Committee Assignments		
	B.			
		C. Nomination and Election of nonofficer member of the Executive Committee for the remaining two-year term effective October 10, 2023 and ending at the January 2025 Board Meeting. [ADDED ITEM 10/4/2023]	<u>21-2742</u>	

October 10, 2023

7. CONSENT CALENDAR ITEMS - ACTION

Board of Directors

Page 3

7-1 Amend the Capital Investment Plan for fiscal years 2022/23 and 2023/24 to include development of a multi-benefit landscape project on Webb Tract and authorize professional service agreements with: (1) GEI Consultants Inc. in an amount not to exceed \$1.5 million; and (2) Environmental Science Associates in an amount not to exceed \$980,000; the General Manager has determined that the proposed actions are exempt or otherwise not subject to CEQA (EOT)

21-2669

21-2670

21-2676

<u>Attachments</u>: 10102023 EOT 7-1 B-L

10102023 EOT 7-1 Presentation

7-2 Authorize an agreement with Black & Veatch Corporation in an amount not to exceed \$750,000 for design of new access platforms to facilitate maintenance activities on the main pumps at the five Colorado River Aqueduct pumping plants; the General Manager has determined that the proposed action is exempt or otherwise not subject to CEQA (EOT)

<u>Attachments</u>: <u>10102023 EOT 7-2 B-L</u>

10102023 EOT 7-2 Presentation

7-3 Award a \$4,400,000 construction contract to Bosco Constructors Inc. for San Diego Canal Concrete Liner Rehabilitation; the General Manager has determined that the proposed action is exempt or otherwise not subject to CEQA (EOT)

Attachments: <u>10102023 EOT 7-3 B-L</u>

10102023 EOT 7-3 Presentation

7-4 Authorize up to \$6 million in additional funding for member agency studies and research under the Future Supply Actions Program; the General Manager has determined that the proposed action is exempt or otherwise not subject to CEQA [SUBJECT REVISED 10/2/2023] (OWS)

Attachments: <u>10102023 OWS 7-4 B-L</u>

Page 4

7-5 Authorize of Cost-of-Living Adjustment for General Auditor; the General Manager has determined that the proposed action is exempt or otherwise not subject to CEQA. [REVISED BOARD LETTER NUMBER 10/4/23] (EOP)

21-2730

21-2694

Attachments: <u>10102023 EOP 7-5 B-L</u>

10102023 EOP 7-5 Presentation

** END OF CONSENT CALENDAR ITEMS **

8. OTHER BOARD ITEMS - ACTION

- 8-1 Report on legal claims alleging equal employment opportunity violations; and authorize an increase in the maximum amount payable under two contracts for legal services with Seyfarth Shaw LLP as follows: Agreement No. 201897 by \$150,000 to an amount not to exceed \$350,000, and Agreement No. 203454 by \$50,000 to an amount not to exceed \$210,000; the General Manager has determined that the proposed action is exempt or otherwise not subject to CEQA. [Conference with legal counsel anticipated litigation; based on existing facts and circumstances of receipt of two legal claims threatening litigation, there is significant exposure to litigation against Metropolitan: two potential cases; to be heard in closed session pursuant to Gov. Code Section 54956.9(d)(2)] (LC)
- 8-2 Report on litigation in Darren A. Reese v. Metropolitan Water District of Southern California, Riverside County Superior Court Case No. CVPS2204312; and authorize increase in the maximum amount payable under a contract for legal services with Seyfarth Shaw LLP in the amount of \$350,000 for a total amount not to exceed \$750,000; the General Manager has determined that the proposed action is exempt or otherwise not subject to CEQA. [Conference with legal counsel existing litigation; to be heard in closed session pursuant to Gov. Code Section 54956.9(d)(1)] (LC)

21-2712

Page 5

8-3 Receive report on litigation in In re: Aqueous Film-Forming Foams 21-2664 Products Liability Litigation, Master Docket 2:18-mn-2873-RMG, and provide direction on response to proposed settlements in: (1) City of Camden, et al. v. 3M Company, Civil Action No.: 2:23-cv-03147-RMG; and (2) City of Camden, et al. v. E.I. DuPont De Nemours and Company (n/k/a EIDP, Inc.) et al., Civil Action No.: 2:23-cv-03230-RMG; the General Manager has determined that the proposed action is exempt or otherwise not subject to CEQA [Conference with legal counsel - existing litigation; may be heard in closed session pursuant to Government Code Section 54956.9(d)(1)]. [REVISED SUBJECT 10/6/23] (LC)

21-2677

8-4 Express support for the goals of the Climate Mayors Colorado River Conservation Working Group and, by two-thirds vote, approve a financial sponsorship of \$50,000; the General Manager has determined the proposed action is exempt or otherwise not subject to CEQA. [REVISED SUBJECT 10/4/2023] (OWS)

Attachments: 10102023 OWS 8-4 B-L

10092023 OWS 8-4 Presentation

9. BOARD INFORMATION ITEMS

9-1 Conservation Program Board Report 21-2499

Attachments: 10102023 9-1 B-L

9-2 Compliance with Fund Requirements and Bond Indenture 21-2696

Provisions (FAIRP)

Attachments: 10102023 FAIRP 9-2 B-L

9-3 Update on review of desalination technologies for potential water 21-2671

supply augmentation (EOT)

Attachments: <u>10102023 EOT 9-3 B-L</u>

10102023 EOT 9-3 Presentation

10. OTHER MATTERS

NONE

11. FOLLOW-UP ITEMS

Page 6

NONE

12. FUTURE AGENDA ITEMS

13. ADJOURNMENT

NOTE: Each agenda item with a committee designation will be considered and a recommendation may be made by one or more committees prior to consideration and final action by the full Board of Directors. The committee designation appears in parenthesis at the end of the description of the agenda item, e.g. (EOT). Board agendas may be obtained on Metropolitan's Web site https://mwdh2o.legistar.com/Calendar.aspx

Writings relating to open session agenda items distributed to Directors less than 72 hours prior to a regular meeting are available for public inspection at Metropolitan's Headquarters Building and on Metropolitan's Web site https://mwdh2o.legistar.com/Calendar.aspx.

Requests for a disability-related modification or accommodation, including auxiliary aids or services, in order to attend or participate in a meeting should be made to the Board Executive Secretary in advance of the meeting to ensure availability of the requested service or accommodation.

AGENCY REPRESENTATIVES' REPORTS

4C



Regional Sewerage Program Policy Committee Meeting

AGENDA

Thursday, October 5, 2023 3:30 p.m.

Agency Headquarters – Board Room 6075 Kimball Avenue, Building A Chino, CA 91708

Telephone Access: (415) 856-9169/Conf ID: 966 283 115#

The public may participate and provide public comment during the meeting by joining in person or by calling the number provided above. Comments may also be submitted by email to the Recording Secretary Jennifer Hy-Luk at ihyluk@ieua.org prior to the completion of the Public Comment section of the meeting. Comments will be distributed to the Policy Members.

Call to Order

Roll Call

Flag Salute

Public Comment

Members of the public may address the Committee on any item that is within the jurisdiction of the Committee; however, no action may be taken on any item not appearing on the agenda unless the action is otherwise authorized by Subdivision (b) of Section 54954.2 of the Government Code. Comments will be limited to three minutes per speaker.

Additions to the Agenda

In accordance with Section 54954.2 of the Government Code (Brown Act), additions to the agenda require two-thirds vote of the legislative body, or, if less than two-thirds of the members are present, a unanimous vote of those members present, that there is a need to take immediate action and that the need for action came to the attention of the local agency subsequent to the agenda being posted.

Regional Sewerage Program Policy Committee Meeting Agenda October 5, 2023 Page 2 of 2

1. Technical Committee Report (Oral)

2. Action Item

 A. Approve minutes of September 7, 2023 Policy Committee Meeting Minutes

3. Information Items

- A. Grants Semi-Annual Update
- B. Regional Wastewater Fee Collection
- C. Review of Recycle Water (Oral)

4. Receive and File Items

A. Building Activity Report

5. Other Business

- A. IEUA General Manager's Update
- B. Committee Member Requested Future Agenda Items
- C. Committee Member Comments
- D. Next Meeting November 2, 2023

Adjourn

DECLARATION OF POSTING

In compliance with the Americans with Disabilities Act, if you need special assistance to participate in this meeting, please contact Jennifer Hy-Luk at (909) 993-1727 or jhyluk@jeua.org 48 hours prior to the scheduled meeting so that IEUA can make reasonable arrangements to ensure accessibility.

I, Jennifer Hy-Luk, Executive Assistant of the Inland Empire Utilities Agency*, a Municipal Water District, hereby certify that per Government Code Section 54954.2, a copy of this agenda has been posted at the Agency's main office, 6075 Kimball Avenue, Building A, Chino, CA and on the Agency's website at www.ieua.org at least seventy-two (72) hours prior to the meeting date and time above.

AGENCY REPRESENTATIVES' REPORTS

4D

CHINO BASIN WATERMASTER WATERMASTER BOARD MEETING

11:00 a.m. – September 28, 2023

Mr. Jim Curatalo, Chair

Mr. Jeff Pierson, Vice-Chair

Mr. Bob Kuhn, Secretary/Treasurer

At The Offices Of

Chino Basin Watermaster

9641 San Bernardino Road
Rancho Cucamonga, CA 91730

AGENDA

FLAG SALUTE

CALL TO ORDER

ROLL CALL

PUBLIC COMMENTS

This is an opportunity for members of the public to address the Board on any short non-agenda items that are within the subject matter jurisdiction of the Chino Basin Watermaster. No discussion or action can be taken on matters not listed on the agenda, per the Brown Act. Each member of the public who wishes to comment shall be allotted three minutes, and no more than three individuals shall address the same subject.

AGENDA - ADDITIONS/REORDER

I. CONSENT CALENDAR

All matters listed under the Consent Calendar are considered to be routine and non-controversial and will be acted upon by one motion in the form listed below. There will be no separate discussion on these items prior to voting unless any members, staff, or the public requests specific items be discussed and/or removed from the Consent Calendar for separate action.

A. MINUTES

Approve as presented:

Minutes of the Watermaster Board Meeting held August 24, 2023 (Page 1)

B. FINANCIAL REPORTS

The monthly financial reports are being redesigned and will be available next month.

C. OBMP SEMI-ANNUAL STATUS REPORT 2023-1

Adopt the Semi-Annual OBMP Status Report 2023-1, and direct staff to file a copy with the Court, subject to any necessary non-substantive changes. (Page 6)

II. BUSINESS ITEMS

A. 2023 RECHARGE MASTER PLAN UPDATE AND RESOLUTION NO. 2023-06

Approve the 2023 RMPU as presented, adopt Resolution No. 2023–06, and direct staff to file with the Court. (*Page 27*)

B. BOARD-REQUESTED RECHARGE PROJECT ANALYSIS

Approve staff moving forward with gathering necessary information and documentation for each project to be considered grant-ready and prepare the Work Plan. (Page 202)

C. INCREASE OF FY 2023/24 DRY YEAR YIELD PROGRAM DELIVERY

Approve an increase of the annual delivery limit from 25,000 acre-feet to 50,000 acre-feet for Fiscal Year 2023/24. (*Page 205*)

III. REPORTS/UPDATES

A. WATERMASTER LEGAL COUNSEL

- 1. Court Tour of Chino Basin
- 2. Court of Appeal Case No. E079052 (City of Chino, MVIC, MVWD, City of Ontario appeal re OAP Expenses and Attorney Fees)
- 3. Court of Appeal Case No. E080457 (City of Ontario appeal re 2021-22 Assessment Package)
- 4. Court of Appeal Case No. E080533 (Cities of Chino, Ontario appeal re 2022-23 Watermaster budget expenses to support CEQA analysis)
- 5. Court of Appeal Case No. E082127 (City of Ontario appeal re Challenge to 2022-23 Assessment Package)
- 6. Kaiser Permanente Lawsuit

B. ENGINEER

- 1. 2025 Safe Yield Reevaluation
- 2. Model Update and Required Demonstrations
- 3. Ground-Level Monitoring Committee
- 4. 2022 State of the Basin Report

C. GENERAL MANAGER

- 1. Long Term Planning Efforts
- 2. New Staff Member Introduction
- 3. Other

IV. BOARD MEMBER COMMENTS

V. OTHER BUSINESS

VI. CONFIDENTIAL SESSION - POSSIBLE ACTION

Pursuant to Article II, Section 2.6, of the Watermaster Rules & Regulations, a Confidential Session may be held during the Watermaster Board meeting for the purpose of discussion and possible action.

VII. FUTURE MEETINGS AT WATERMASTER

09/28/23	Thu 9:30 a.m.	Watermaster Orientation*
09/28/23	Thu 11:00 a.m.	Watermaster Board
10/04/23	Wed 9:00 a.m.	Ground-Level Monitoring Committee (GLMC)
10/12/23	Thu 9:00 a.m.	Appropriative Pool Committee
10/12/23	Thu 11:00 a.m.	Non-Agricultural Pool Committee
10/12/23	Thu 1:30 p.m.	Agricultural Pool Committee
10/18/23	Wed 1:00 p.m.	Water Quality Committee
10/19/23	Thu 9:00 a.m.	Advisory Committee
10/19/23	Thu 9:30 a.m.	Recharge Investigations and Projects Committee (RIPComm)
10/24/23	Tue 9:00 a.m.	2025 Safe Yield Reevaluation – Scenario Design #1
10/26/23	Thu 9:30 a.m.	Watermaster Orientation*
10/26/23	Thu 11:00 a.m.	Watermaster Board

^{*} The Watermaster Orientation sessions are held in person with no remote access.

ADJOURNMENT

AGENCY REPRESENTATIVES' REPORTS

4E

REGULAR BOARD MEETING OF THE BOARD OF DIRECTORS CHINO BASIN DESALTER AUTHORITY

3550 E. Philadelphia Street, Suite 170, Ontario, CA 91761 OTHER TELECONFERENCE LOCATIONS LISTED BELOW

October 5, 2023 • 2:00 p.m. NOTICE AND AGENDA

All documents available for public review are on file with the Authority's Secretary located at 3550 E. Philadelphia Street, Suite 170, Ontario, CA 91761

Public access is also available via remote teleconference:

https://us02web.zoom.us/j/81352059101?pwd=M01uOEVteVBCTnVyZ0tKVUxrb1hHdz09

-or- https://zoom.us/ Zoom Meeting ID: 813 5205 9101 Passcode: 380557 Dial-in #: (669) 900 6833 Zoom Meeting ID: 813 5205 9101 Passcode: 380557

CALL TO ORDER

ROLL CALL

PUBLIC COMMENT

Members of the public may address the Board of Directors on any item that is within the jurisdiction of the Chino Basin Desalter Authority; however, no action may be taken on any item not appearing on the agenda unless the action is otherwise authorized by Subdivision (b) of Section 54954.2 of the Government Code.

Under the provisions of the Brown Act, the CDA Board is prohibited from taking action on non-agendized matters. However, Board Members may respond briefly or refer the communication to staff. The CDA Board may also request the Secretary to calendar an item related to your communication at a future CDA Board meeting.

ADDITIONS TO THE AGENDA

In accordance with Section 54954.2 of the Government Code (Brown Act), additions to the agenda require two-thirds vote of the legislative body, or, if less than two-thirds of the members are present, a unanimous vote of those members present, that there is a need to take immediate action and that the need for action came to the attention of the local agency subsequent to the agenda being posted.

CONSENT CALENDAR ITEMS

Consent Calendar items are expected to be routine and non-controversial to be acted upon by the Board at one time without discussion. If any Board member, staff member, or interested person requests that an item be removed from the Consent Calendar, it will be moved to the first item on the Action Items

- 1. MINUTES OF THE SEPTEMBER 7, 2023 SPECIAL BOARD MEETING
- 2. TREASURER'S FINANCIAL AFFAIRS REPORT Report by: Michael Chung, CDA CFO/Treasurer
- 3. TREASURER'S REPORT ON GENERAL DISBURSEMENTS

Report by: Michael Chung, CDA CFO/Treasurer

ACTION ITEMS

Prior to action of the CDA Board, any member of the public will have the opportunity to address the CDA Board on any item listed on the agenda.

4. CONSTRUCTION CONTRACT AWARD FOR CHEMICAL ROOM REHABILITATION PROJECT

Report By: Thomas O'Neill, CDA General Manager/CEO

Staff Recommendation:

- 1. Approve the contract award to the lowest responsive and responsible bidder, Cora Constructors Inc. for the Chemical Room Rehabilitation Project in the not-to-exceed amount of \$615,000.00; and
- 2. Authorize the General Manager/CEO to execute the contract and approve authorized expenditures up to a not-to-exceed total of \$676,500.

5. SOUTH ARCHIBALD PLUME PROJECT: AMENDMENT 1 TO WEBB'S AGREEMENT FOR DESIGN OF WELL I-11 BOOSTER PUMP STATION PROJECT

Report By: Thomas O'Neill, CDA General Manager/CEO

Staff Recommendation:

- 1. Approve Amendment 1 to the professional services agreement with Albert A. Webb Associates for engineering design and construction phase services in the not-to-exceed amount of \$25,447; and
- 2. Authorize the General Manager/CEO to finalize and execute the amendment, with subsequent authorizations up to a not-to-exceed total of \$203,500.

6. CONSTRUCTION CONTRACT CHANGE ORDER FOR CHINO II ION EXCHANGE SYSTEM COATING IMPROVEMENTS PROJECT

Report By: Thomas O'Neill, CDA General Manager/CEO

Staff Recommendation:

- Approve Change Orders in the total amount of \$58,010 to the construction contract for Capital Industrial Coatings, LLC for the Chino II Ion Exchange System Coating Improvement Project for a total revised contract amount of in the not-to-exceed amount of \$453,268.
- 2. Authorize the General Manager/CEO to execute the contract and approve authorized expenditures up to a not-to-exceed total of \$480,000.

7. CONSTRUCTION CONTRACT CHANGE ORDER FOR RO SYSTEMS AND SODIUM HYPOCHLORITE STORAGE TANKS IMPROVEMENTS PROJECT

Report By: Thomas O'Neill, CDA General Manager/CEO

Staff Recommendation:

- Approve Change Order in the total amount of \$23,790 to the construction contract for Metro Builders & Engineers Group for the Construction of the RO Systems and Sodium Hypochlorite Storage Tanks Improvements for a total revised contract amount in the notto-exceed amount of \$500,438; and
- 2. Authorize the General Manager/CEO to execute the contract and approve authorized expenditures up to a not-to-exceed total of \$525,000.

8. ADOPTION OF LOCAL AGENCY INVESTMENT FUND, DEPOSITORY AGREEMENT INVESTMENT AND SIGNATORY RESOLUTIONS

Report By: Thomas O'Neill, CDA General Manager/CEO

Staff Recommendation:

- 1. Adopt Resolution No. 2023-05, authorizing investment of monies in the Local Agency Investment Fund (LAIF);
- Adopt Resolution No. 2023-06, authorizing and designating signatories of depository agreement, depository cards, deposits, transfers, checks, and withdrawal of funds; and
- Adopt Resolution No. 2023-07, authorizing and designating signatories of transfer documents for the movement of funds and investment securities to safekeeping with a third-party custodian.

STAFF COMMENTS

- i. Deputy CDA General Counsel, Allison Burns
- ii. CDA CFO/Treasurer, Michael Chung
- iii. CDA General Manager/CEO, Thomas O'Neill

CLOSED SESSION

The Authority may adjourn to a Closed Session to consider litigation matters, personnel matters, or other matters as provided for in the Ralph M. Brown Act (Section 54950 et seq., of the Government Code).

9. CONFERENCE WITH LEGAL COUNSEL – ANTICIPATED LITIGATION:
CONSIDERATION OF INITIATION OF LITIGATION PURSUANT TO GOVERNMENT
CODE SECTION 54956.9(D)(4) (ONE POTENTIAL CASE)

DIRECTOR COMMENTS

ADJOURN

One or more committee members will participate from the meeting location(s) listed below:

303 E. "B" Street, Ontario, CA 91764 5111 Dodd Street, Mira Loma, CA

Each teleconference location is accessible to the public and the public will be given the opportunity to address the committee at each teleconference location. Public comments will be taken on the agenda items at the time the specified item is raised.

Any person with a disability who requires accommodations in order to participate in this meeting or for package materials in an alternative format should telephone Executive Assistant Casey Costa at (909) 218-3730, at least 48 hours prior to the meeting in order to make a request for a disability-related modification or accommodation. All accommodation requests will be handled swiftly and resolving all doubts in favor of access Copies of records provided to Board Members which relate to any agenda item to be discussed in open session may be obtained from Chino Basin Desalter Authority at 3550 Philadelphia Street, Suite 170, Ontario, CA 91761.

Declaration of Posting

I, Casey Costa, Executive Assistant to the Chino Basin Desalter Authority, hereby certify that a copy of this agenda has been posted by 2:00 p.m. at the Chino Basin Desalter Authority's main office, 3550 Philadelphia Street, Suite 170, Ontario, CA on October 2, 2023

Casey Costa, Executive Assistant

GENERAL MANAGER'S REPORT

22/23

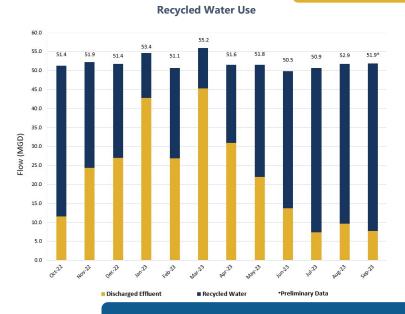


Imported Water

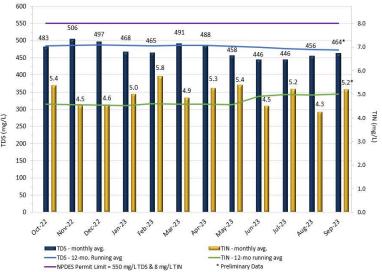
Full Service Imported Water Deliveries Summary (FY 2019/20 to 2023/24) Imported Water TDS Summary (FY 2019/20 to 2023/24)



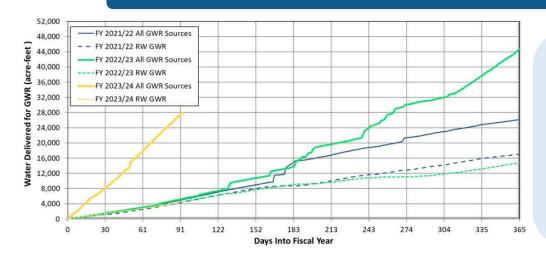
Recycled Water



Agency-Wide Effluent TDS & TIN



Groundwater Recharge



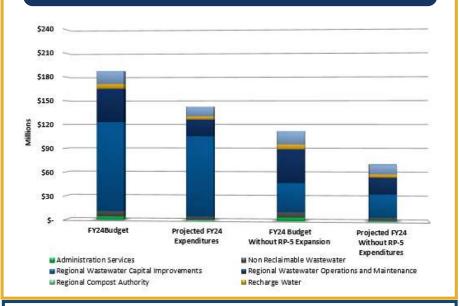
SEPTEMBER 2023 NOTES:

- Total stormwater and dry weather flow recharged was preliminarily estimated at 281 acre-feet.
- Recycled water delivered for recharge totaled 1,711 acre-feet.
- Imported water recharge from MWD, SAWCo, and CVWD was 7,480 acre-feet.
- Chino Basin Watermaster will remove 4.2% for evaporation losses from delivered supplemental water sources (imported water and recycled water).
- Considering evaporation losses, total recharge was preliminarily estimated at 9,086 acre-feet.

Human Resources Pulse of the Organization Staffing Levels 330 400 350 250 200 100 69 50 10 Regular, Full- Limited Term Third Party Interns Time Support Filled In Recruitment Pending Recruitment Gender Ethnicity ■ American Indian/Alaska Native Asian or Pacific 56, 16% ■ Black or African 110, 33% 127, 37% Female Hispanic ■ Male 228, 67% Native Hawaiian 131, 39%

Engineering & Construction Management FY 2023/24 Budget Status Update

■ White



Biosolids/Compost

IERCF Inbound & Outbound



Grants

Grant Agreements and Applications

CONDITIONAL FUNDING ANNOUNCEMENT

\$2.8M

United States Bureau of Reclamation – WaterSMART Water Recycling and Desalination Planning – Chino Basin Advanced Treated Recycled Water, Storage, and Production

FUNDING INVOICES SUBMITTED

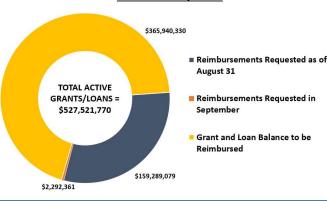
\$2.3M

State Water Resources Control Board – Clean Water State Revolving Funding Program – RP-5 Expansion Project

\$12.3K

California Department of Finance (DOF) – COVID-19 Fiscal Relief Funding for Special Districts; California Special Districts Association (CSDA)

Financial Update





Bid & Award Look Ahead Schedule
Active Capital Improvement Project Status
Emergency Projects

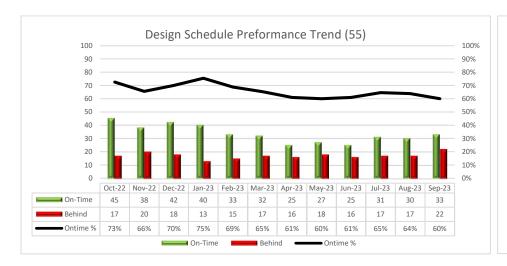
Agency Highlights

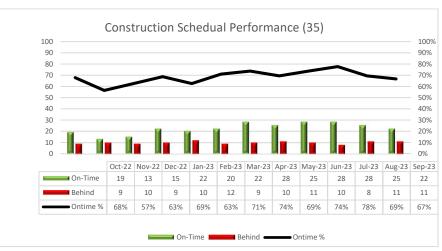
- * On September 5, Operators looking to advance their certification to Grade IV/V attended a 3-day seminar to prepare for the State Wastewater Exam.
- * On September 6, staff attended the 1st Annual Confined Space Rescue Rodeo and Symposium at the Rancho Cucamonga All-Risk Training Center.
- * On September 7, IEUA had the distinct honor of hosting Congresswoman Norma J. Torres for a tour of the Inland Empire Regional Composting Facility (IERCF).
- * On September 13, Human Resources hosted On the Menu: Water Use Efficiency. Many thanks to Chris Garcia, Environmental Resources Planner II, and the Water Use Efficiency (WUE) team for an informative and entertaining presentation.
- * On September 14, Engineering staff attended the Metworks Industry Day conference in Moreno Valley along with staff from Western Municipal Water District and Eastern Municipal Water District. The workshop focused on upcoming contracting opportunities with Metropolitan. IEUA provided a presentation on their upcoming capital improvement projects.
- * On September 14, Human Resources hosted their second Career Opportunities Open House.
- * On September 21, the External and Government Affairs Department hosted their third Media Training session— an integral part of our ongoing mission to empower our leaders for effective communication when the spotlight is
- * On September 20, Human Resources hosted our annual in-person Benefits Fair. Employees were able to visit with representatives from our benefit providers to learn more and ask questions. We had over 122 employees attend the event.
- * On September 26, a dewatering silo gate malfunctioned, causing around 50,000 pounds of biosolids to spill onto the truck scale load-out bay. O&M staff reacted swiftly, manually closing the silo gate and commencing cleanup. Approximately 15 O&M team members joined forces to shovel and remove the biosolids, minimizing operational disruptions. Despite the challenging task, the team maintained a positive attitude and successfully cleaned up the site within 90 minutes. Outstanding teamwork by all.

Bid and Award Look Ahead Schedule

	Bid and Award Look Ahead Schedule		
	Project Name	Projected Bid Opening Date	Projected Bid Award Date
	Nov-23		
1	PA22003.02 RP-2 Solar Pad Paving Repairs	11/1/2023	11/15/2023
	Dec-23		
2	PA22003.01 Agency Wide Paving at RP-1 Dump Station	12/1/2023	12/20/2023
3	EN24020.00 RP-1 Dewatering Centrate Pumps	11/8/2023	12/20/2023
	Jan-24		
4	EN24036.00 NRW Manhole Upgrades FY 23/24	12/6/2023	1/17/2024
5	EN24045.00 RSS Manhole Upgrades FY23/24	12/6/2023	1/17/2024
6	AM23001.01 RP-4 VFD Upgrades	10/31/2023	1/17/2024
7	AM23002.01 Recycled Water VFD Upgrades	10/31/2023	1/17/2024
8	EN21041.00 RP-4 Chlorine Contact Basin Cover Repair & RW Wet Well Passive Overflow Line	11/24/2023	1/17/2024
9	EN23123.00 RP-4 Outfall Valve Replacement and Blow off Upgrades	11/9/2023	1/17/2024
10	RW15003.03 Montclair Basin Improvements (RMPU PID 2)	11/30/2023	1/17/2024
	Feb-24		
11	EN21056.00 RP-1 Evaporative Cooling for Aeration Blower Building	12/16/2023	2/21/2024
12	EN23067.00 Hickory Basin Replacement Monitoring Well	12/15/2023	2/21/2024
	Mar-24		
13	EN15002.00 1158 Reservoir Site Cleanup	2/5/2024	3/20/2024
14	EN20051.00 RP-1 MCB and Old Lab Building Rehab	1/31/2024	3/20/2024
15	EN21045.00 Montclair Force Main Improvements	1/30/2024	3/20/2024
16	EN22027.00 RP-1 Repurpose Lab	1/31/2024	3/20/2024
17	EN23002.00 Philadelphia Lift Station Force Main Improvements	2/6/2024	3/20/2024
18	EN23024.00 RP-1 TP-1 Stormwater Drainage Upgrades	1/19/2024	3/20/2024
19	EN23100.00 Headquarter B Additional Office Space	2/7/2024	3/20/2024
	Apr-24		
20	EN22031.00 RP-1 Intermediate Pump Station Electrical Improvements	3/6/2024	4/17/2024
	May-24		
21	EN21053.00 RP-1 Filter Effluent Structure #2 Rehabilitation	3/10/2024	5/15/2024
22	EN23004.00 CCWRF Aeration Basins 1-6 Drain Valve Replacements	1/19/2024	5/15/2024

Active Capital Improvement Project Status





	Agency-Wide													
No.	Project ID	Project Title	Total Expenditures thru 9/28 (\$)	Total Project Budget (\$)	Project Schedule Performance	Status	Schedule Recovery Plan							
1	EN23034.00	Agency Wide EV Charging Stations	975	1,100,000	On-Time	Project Evaluation								
2	EN21020.00	Oracle P6 Migration and Web Hosting Services	25,561	545,500	Behind Schedule	Consultant Contract Award	Once the proposals were received, it was determined that the project would need a capital budget augmentation and a new O&M project type created. Additionally, ISS is reviewing the project scope to determine if some of the scope items can be done in house. The project will be rebaselined once the consultant contract is awarded.							
3	EN19051.00	RW Hydraulic Modeling	195,744	702,534	On-time	Pre-Design								
4	EN20038.00	Agency Wide Pavement Management Study	231,701	340,000	On-Time	Design								
5	PA22003.01	Agency Wide Paving at RP-1 Dump Station	72,145	450,000	Behind Schedule	Design	Due to design modifications for drainage and coordination with other projects in the vicinity, contractor solicitation has been delayed. The project will be bid under the Small Construction Project Contracts, which will partially recover the schedule.							
6	EN23089.02	Chino Avenue Trunk Critical Repairs	77,836	-	Behind Schedule	Bid & Award	IEUA is coordinating with Cal Trans, City of Chino, San Bernardino County Flood Control, San Bernardino County Public Works, and City of Chino Hills for permitting and reviewing plans. Securing permits has caused the schedule to slip. The project will be rebaselined once the construction schedule is received.							
7	AM23001.00	Old VFD Replacement (Wastewater)	28,416	3,840,000	On-Time	Construction								
8	AM23002.00	Old VFD Replacement (Recycled Water)	28,151	3,840,000	Behind Schedule	Construction	Project delay was caused by vendors not providing pricing for contractors during the bid phase resulting in no bids being received. IEUA then had to negotiate with vendor to obtain pricing and rebid project. IEUA awarded a contract to Big Sky Contractors. No recovery will be made at this point due to supply chain issues, but the project will be rebaselined once the construction schedule is received.							
9	EN19030.00	WC Asset Management	159,280	1,087,510	On-Time	Construction								
10	EN22005.00	RO Asset Management	166,064	6,382,337	On-Time	Construction								
11	EN22040.00	NFPA 70E Arc Flash Labels	175,835	210,000	On-Time	Project Acceptance								
12	EN23026.00	RO Assessment Projects	17,903	1,500,000	N/A	Project Evaluation								
13	AM24001.00	IEUA Asset Management Plan - Provide Consulting	-	200,000	N/A	Not Started								
14	AM24010.00	Agency Wide O&M Manual Update	-	4,100,000	N/A	Not Started								
15	EN24033.00	Annular Seals	-	1,380,000	N/A	Not Started								
16	EN22007.00	NRW Asset Management Projects	-	4,700,000	N/A	N/A								
17	EN23021.00	Agency Wide Infiltration and Inflow Study	420	600,000	N/A	Not Started								
18	EN23025.00	Agency Power Monitoring	543	530,000	N/A	Not Started								

	Agency-Wide (Cont.)													
No.	Project ID	Project Title	Total Expenditures thru 9/28 (\$)	Total Project Budget (\$)	Project Schedule Performance	Status	Schedule Recovery Plan							
19	EN23088.05	RP-1 Biofilter	855	575,000	N/A	Construction								
20	EN24009.00	NRW Collection System Pipe Rehabilitation and Lining	-	7,500,000	N/A	Not Started								
21	EN24010.00	RSS - Collection System Pipe Rehabilitation and Lining	-	6,700,000	N/A	Not Started								
22	EN24027.00	Fall Protection and Prevention Solutions at specified wastewater locations	-	9,600,000	N/A	Not Started								
		Sub Total	1,179,428	55,882,881										
	-			Carbo	n Canyon	-								
No.	Project ID	Total Fynanditures Total Project Project												
23	EN24034.00	Agency Wide Roofing Phase IV at CCRWF	-	1,300,000	On-Time	Project Evaluation								
24	EN23035.00	CCWRF RAS Header Replacement	137,117	380,000	On-Time	Pre-Design								
25	EN23038.00	CWRF HVAC System Upgrade	43,055	257,577	On-Time	Pre-Design								
26	EN23074.00	CCWRF Influent Box Rehab at the Primary Clarifiers	141,777	600,000	On-Time	Pre-Design								
27	EN23004.00	CCWRF Aeration Basins 1-6 Drain Valve Replacements	99,149	1,500,000	On-Time	Pre-Design								
28	EN23005.00	CCWRF Filter Effluent Sodium Hypochlorite Modification	65,401	112,975	Behind Schedule	Bid & Award	Project schedule slipped while waiting to obtain additional funding for construction contract award. The schedule will be rebaselined once the construction contract award is issued.							
29	EN17006.00	CCWRF Asset Management and Improvements	8,416,546	31,750,000	On-Time	Construction								
30	EN17006.01	CCWRF 12kV Backup Generator Control Circuit Improvements	1,187,202	-	Behind Schedule	Construction	The original delay was due to electrical instrumentation availability. Automatic switch gear have been installed and substantial completion has been issued. Currently working on final punch list items. No recovery is possible.							
31	EN24008.00	930 RW Pipeline Blow Off Upgrades	-	1,300,000	N/A	Not Started								
32	EN24024.00	CCWRF Subsidence Monitoring	70	700,000	N/A	Not Started								
		Sub Total	10,090,317	37,900,552										
				Collecti	ons/NRW	/S								
No.	Project ID	Project Title	Total Expenditures thru 9/28 (\$)	Total Project Budget (\$)	Project Schedule Performance	Status	Schedule Recovery Plan							
33	EN24041.00	Regional Sewer-Hydraulic Modeling	-	40,000	On-Time	Project Evaluation								
34	EN21058.00	Regional Sewer-Hydraulic Modeling	99,724	100,000	On-Time	Pre-Design								
35	EN24036.00	NRW Manhole Upgrades FY 23/24	1,822	180,000	On-Time	Design								
36	EN24045.00	RSS Manhole Upgrades FY23/24	-	500,000	On-Time	Design								
37	EN19025.00	Regional Force Main Improvements	3,084,606	4,807,327	Behind Schedule	Construction	The delay was due to coordination with other IEUA projects and operational constraints. IEUA has finished work at Vaults 2 and 6 and is starting work at Vaults 7, 9, 10, and 11. No recovery plan can occur at this point.							
39	EN20064.00	NSNT Sewer Siphon Replacement	1,222,194	4,572,126	On-Time	Construction								
40	EN24023.00	RP3 Regional Sewer Diversion Structure Rehab	-	800,000	N/A	Not Started								
		Sub Total	4,408,346	10,999,453										

			G	iroundwa	iter Rech	arge	
No.	Project ID	Project Title	Total Expenditures thru 9/28 (\$)	Total Project Budget (\$)	Project Schedule Performance	Status	Schedule Recovery Plan
41	EN23067.00	Hickory Basin Replacement Monitoring Well	54,386	653,100	On-Time	Design	
42	EN23113.01	RW/GRW Safety Work Improvements for Basin Gate Actuator Access	97,464	1,020,000	Behind Schedule	Design	Project delay was caused by additional scope of work (addition of 8 safety projects). Additionally, 30% design was revised to include a Preliminary Design Report. Inclusion of Watermaster during PDR review also increased the review period. No recovery plan at this time.
43	EN21057.00	Recharge Basin Clean-up of Illegally Dumped Materials	343,847	552,978	Behind Schedule	Project Acceptance	Due to heavy rain earlier this year basin availability was delayed. No recovery plan at this time. Scheduling of work between basins may be extended due to previous weather.
44	EN23041.00	Ely Monitoring Well Capital Project	473,178	600,000	Behind Schedule	Construction	Well foundation is required to be demolished and reinstalled causing schedule delays. No recovery plan is possible as the project is now complete, and the contractor is finalizing the punch list items.
45	RW15003.06	Wineville/Jurupa/Force Main Improvements (RMPU PID 23a)	19,003,467	-	Behind Schedule	Construction	Project was extended due to the delayed approval of the pump submittal, traffic control issues, and SCE delays. Currently, mitigating the SCE delay by providing contractor with a redesign. No recovery plan at this point. IEUA is also reviewing a value engineering recommendation from the contractor which can potentially reduce construction costs.
46	EN21051.00	Ely Monitoring Well	269,864	379,999	On-Time	Construction	
47	EN23040.00	Turner Basin 1 Turnout Fencing	54,346	65,000	On-Time	Project Acceptance	
	-	Sub Total	20,296,552	3,271,077	-	-	

	Headquarters												
No.	Project ID			Total Project Budget (\$)	Project Schedule Performance	Status	Schedule Recovery Plan						
48	FM24008.00	HVAC Upgrades at Headquarters for Indoor Air Quality Improvements	1,012	100	On-Time	Project							
						Evaluation							
49	EN23003.00	Central Plant Cooling Tower Replacement	90,126	3,000,000	On-Time	Pre-Design							
50	EN23100.00	Headquarter B Additional Office Space	36,145	75,000	Behind Schedule	Design	Contractor prequalification is currently in progress and the project will go out to bid in January of 2024 along with EN20051 & EN22027. Projects will be out to bid individually, but by bidding on the projects at the same time there is a potential to save cost. No recovery plan at this point. Project will be rebaselined once contractors baseline schedule is received.						
51	EN24030.00	Headquarter B additional Office Space	-	300,000	N/A	Not Started							
52	EN24035.00	CIPO Enhancements FY 23/24	-	75,000	N/A	Not Started							

Sub Total

		Sub Total	127,283	3,450,100		-						
	Lift Stations											
No.	Project ID			Total Expenditures thru 9/28 (\$) (\$) Total Project Project Schedule Status Performance		Status	Schedule Recovery Plan					
53	EN22053.10	Prado Dechlor/Preserve Lift Station Plant Pax Upgrade	7,571	=	On-Time	Project Evaluation						
54	EN22020.00	Philadelphia Lift Station Pump Upgrades	420,809	6,762,142	On-Time	Pre-Design						
55	EN23036.00	San Bernardino Ave Lift Station Reliability Improvements	479,239	3,259,752	Behind Schedule	Pre-Design	Project delays are due to the changes requested by operations and maintenance to the PDR. Due to the constraints of the SBLS Wet Well many of the PDR alternatives initially requested are not feasible. IEUA has requested the consultant provide additional alternatives for review. IEUA will be reviewing each alternative internally and plan to make a final selection to start the design phase of the project. Schedule will be rebaselined once the construction contract is awarded.					
56	EN21045.00	Montclair Force Main Improvements	824,960	8,714,434	Behind Schedule	Design	Schedule delay has been caused due to City of Ontario storm drain using the same alignment as our force main and the need to evaluate options. IEUA has had a coordination meeting with the City of Ontario. Currently, staff is waiting for design elements from Ontario to complete minor design revisions.					

	Lift Stations (Cont.)												
No.	Project ID	Project Title	Total Expenditures thru 9/28 (\$)	Total Project Budget (\$)	Project Schedule Performance	Status	Schedule Recovery Plan						
57	EN23002.00	Philadelphia Lift Station Force Main Improvements	1,744,532	23,109,407	Behind Schedule	Design	IEUA has negotiated the MOU with Ontario and it was signed on September 20 th and final design is currently in progress. The project will be rebaselined once the construction contract is awarded. The project was initially delayed due to City of Ontario review times being extended. No recovery plan can occur at this point.						
58	EN23066.00	Preserve Lift Station Improvements	36,645	1,050,000	On-Time	Construction							
59	FM21005.02	Prado Dechlor Roofing Assessment	76,659	277,300	On-Time	Construction							
60	EN22037.00	Prado De-Chlorination Station Inundation Protection	238,645	380,000	On-Time	Project Acceptance							
		Sub Total	3,829,060	43,553,035									
	Regional Water Recycling Plant No. 1 (RP-1)												
No.	Project ID	Project Title	Total Expenditures thru 9/28 (\$)	Total Project Budget (\$)	Project Schedule Performance	Status	Schedule Recovery Plan						
61	EN24028.00	RP-1 Utility Water Piping Asset Management Phase 1	3,145	2,500,000	On-Time	Project Evaluation							
62	EN24050.00	RP-5 Solids Handling Facility Lease	-	250,000	On-Time	Project Evaluation							
63	EN24029.00	RP-1 Tertiary Asset Management Phase 1	1,566	4,000,000	On-Time	Project Evaluation							
64	EN23114.00	RP-1 Instrumentation and Control Enhancement	83,449	170,000	Behind Schedule	Pre-Design	The draft PDR was sent to the consultant with numerous comments regarding the overall direction of the project which caused the schedule to slip. The project direction has been clarified and the final draft of the PDR has been received and is currently in the design engineer's court for revisions. No recovery at this time.						
65	EN24032.00	RP-1 Primary Clarifier #1 Through #10 Rehabilitation	294	2,700,000	On-Time	Pre-Design							
66	AM24003.00	AM Planning Development and Documentation	2,604	200,000	On-Time	Pre-Design							
67	EN23000.00	RP-1 Device Net Replacement	133,912	4,246,416	On-Time	Design							
68	EN20051.00	RP-1 MCB and Old Lab Building Rehab	386,988	2,546,161	Behind Schedule	Design	Conceptual design is finished. Due to specific project requirements for this project, the development of the front ends took longer to complete than anticipated which is pushing out 80% design. The project will go out to bid in January of 2024 along with EN23100 & EN20051. Projects will be out to bid individually, but by bidding on the projects at the same time there is a potential to save cost. Project will not recover time but will be rebaselined once construction contract award is issued.						
69	EN21053.00	RP-1 Filter Effluent Structure #2 Rehabilitation	480,927	2,589,450	Behind Schedule	Design	Final Design is in progress. Due to coordination with the ongoing RP-1 Disinfection Project in the same area and investigation of SCADA interface the project has been delayed. Project may recover time once construction contract award is issued, and the current construction duration is further evaluated. At that time the schedule will be rebaselined.						
70	EN23024.00	RP-1 TP-1 Stormwater Drainage Upgrades	97,563	1,394,353	On-Time	Design							
71	EN23102.00	RP-1 New Parking Lot	58,134	1,248,465	Behind Schedule	Design	IEUA is waiting for feedback from Edison on whether the layout is approved, which is causing a delay in the schedule. The project obtained external funding from SCE to electrify the parking lot. Because of restrictions stated in the grant the layout had to be redesigned. Even if the design is delayed construction will still meet its deadline. No recovery plan at this time.						
72	EN24020.00	RP-1 Dewatering Centrate Pumps	265,943	1,394,353	Behind Schedule	Design	The delay in the schedule is due to required permits. Currently finalizing flood district permits and waiting on City of Ontario final comments. No recovery plan at this time.						
73	EN21056.00	RP-1 Evaporative Cooling for Aeration Blower Building	365,283	1,371,732	Behind Schedule	Design	90% design is currently in-progress. Design was originally delayed due to additional time needed to optimize the location for the new units. No recovery plan at this time. Schedule will be rebaselined once the construction contract award is issued.						
74	EN22022.00	RP-1 Air Compressor Upgrades	318,650	5,427,944	On-Time	Design							
75	EN22027.00	RP-1 Repurpose Lab	303,309	2,622,730	Behind Schedule	Design	Conceptual design is finished. Due to specific project requirements for this project, the development of the front ends took longer to complete than anticipated which is pushing out 95% design. After discussion with upper management, the project will go out to bid in January of 2024 along with EN23100 & EN20051. Projects will be out to bid individually, but by bidding on the projects at the same time there is a potential to save cost. Project will not recover time but will be rebaselined once construction contract award is issued. AC and installation requirements have increased this project's cost, but this has been taken into account in the cost forecast.						
76	EN22031.00	RP-1 Intermediate Pump Station Electrical Improvements	563,321	9,237,147	Behind Schedule	Design	Currently in progress for 90% submittal. Determining the number of VFD's has delayed the 90% design of the project. Schedule will be rebaselined once construction schedule is received.						

	Regional Water Recycling Plant No. 1 (RP-1)												
No.	Project ID	Project Title	Total Expenditures thru 9/28 (\$)	Total Project Budget (\$)	Project Schedule Performance	Status	Schedule Recovery Plan						
77	EN22044.00	RP-1 Thickening Building & Acid Phase Digester	7,858,330	160,565,672	On-Time	Design							
78	EN11039.00	RP-1 Disinfection Pump Improvements	7,414,158	12,997,043	On-Time	Construction							
79	EN13016.05	SCADA Enterprise System - (Regional Water Recycling Plant No. 1)	5,841,001	38,000,000	On-Time	Construction							
80	EN22053.08	RP-1 Headworks Biofilter Media Replacement	217	100,000	On-Time	Construction							
81	EN17042.00	Digester 6 and 7 Roof Repairs	5,912,102	12,450,161	On-Time	Construction							
82	EN18006.00	RP-1 Flare Improvements	8,164,781	9,200,000	Behind Schedule	Construction	The PLC program had delays with the flare supplier, delaying the project's completion. Additionally, digester gas leaks have been identified at the gas blowers which is causing unforeseen delays. No recovery is determined at this time.						
83	EN21042.00	RP-1 East Influent Gate Replacement	545,434	666,117	Behind Schedule	Construction	The schedule delay was originally caused by the late delivery of the lids and odor control damper. The lids, aluminum channel covers, and odor control piping are now onsite. The contractor is scheduled to be back onsite in late October to complete the work.						
84	EN23111.00	RP-1 Headworks Bar Screens Improvements	738,956	3,900,000	On-Time	Construction							
85	EN22034.00	RP1/RP4 Generator Control Panel Retrofit/Modernization	436,697	468,000	Behind Schedule	Construction	Due to issues during testing of the generator, the schedule has been extended. Currently, working on integrating into RP-4. No recovery anticipated.						
86	EN13016.06	RP-1 TP Building Water Piping Upgrades	31,196	200,000	On-Time	Project Acceptance							
87	EN22041.00	RP-1 Aeration Basins Utility Water System Improvement	1,463,399	2,090,941	Behind Schedule	Construction	Project delay due to additional scope of work (spalling repairs) and additional scope due to errors and omissions during design (nozzle extensions and nozzle/hose bib supports). Hydro-testing issues have also caused extended time. No recovery anticipated.						
88	EN19009.00	RP-1 Energy Recovery	408	4,325,000	N/A	Not Started							
		Sub Total	41,471,767	286,861,685									
	Regional Water Recycling Plant No. 2 (RP-2)												
No.	Project ID	Project Title	Total Expenditures thru 9/28 (\$)	Total Project Budget (\$)	Project Schedule Performance	Status	Schedule Recovery Plan						
89	PA22003.02	RP-2 Solar Pad Paving Repairs	-	50,000	On-Time	Design							
90	EN24026.00	RP-2 UW Valve Installations	-	60,000	N/A	Not Started							
		Sub Total	-	110,000									
		Re	gional W	ater Recy	cling Pla	nt No. 4 (RP-4)						
No.	Project ID	Project Title	Total Expenditures thru 9/28 (\$)	Total Project Budget (\$)	Project Schedule Performance	Status	Schedule Recovery Plan						
91	EN22039.00	RP-4 SCADA Performance Improvement	4,270	1,012,000	On-Time	Project Evaluation							
92	EN24007.00	1299 RW PS Rehab	1,362	8,800,000	On-Time	Project Evaluation							
93	AM23001.01	RP-4 VFD Upgrades	66	960,000	On-Time	Bid & Award							
94	EN23088.01	RP-4 Surcharging of Manholes Assessment	76,814	250,000	On-Time	Pre-Design							
95	EN20057.00	RP-4 Process Improvements Phase II	392,237	8,324,536	Behind Schedule	Design	Final TM1 and construction cost estimate received on September 11th. The construction estimate exceeds the total project budget as a result of design and construction duration has been pushed out causing the schedule to slip. IEUA plans to request additional funding through the TYCIP process. Project Charter review meetings scheduled for review and approval. Schedule to be re-baselined for when construction is awarded.						
96	EN21041.00	RP-4 Chlorine Contact Basin Cover Repair & RW Wet Well Passive Overflow Line	577,666	5,543,778	Behind Schedule	Design	Project schedule has been extended due to additional potholing being required. Location of buried utilities had to be confirmed before finalizing design. No recovery is determined at this time.						
97	EN23123.00	RP-4 Outfall Valve Replacement and Blow off Upgrades	298,545	2,587,886	Behind Schedule	Bid & Award	Project delay was caused by additional scope of work (2 valves, one vault, replacement of gate valves for blow-off valves) and longer than anticipated permit review period/response to comments (Caltrans, SBCFCD, City of Ontario). Schedule to be re-baselined for construction.						
	EN23115.00	RP-4 Headworks Utility Water Addition	163,326										

		Regio	Regional Water Recycling Plant No. 4 (RP-4) (Cont.)												
No.	Project ID	Project Title	Total Expenditures thru 9/28 (\$)	Total Project Budget (\$)	Project Schedule Performance	Status	Schedule Recovery Plan								
99	AM24004.01	RP-4 Biofilter Media Replacement	-	40,000	On-Time	Not Started									
100	EN24031.00	RP-4 Manhole Surcharge Remediation	-	800,000	N/A	Not Started									
		Sub Total	1,514,287	28,493,200											
		Re	gional W	ater Recy	cling Pla	nt No. 5 ((RP-5)								
No.	Project ID	Project Title	Total Expenditures thru 9/28 (\$)	Total Project Budget (\$)	Project Schedule Performance	Status	Schedule Recovery Plan								
10	EN19001.02	RP-5 New Radio Tower Design-Build	2,004	1,700,000	Behind Schedule	Project Evaluation	IEUA is waiting to receive confirmation from two state loan groups whether funding will be available which has caused a delay in the schedule. IEUA advertised the RFQ on July 6. The RFQ process will be completed by the first week of October. The environmental report is still pending since the RFQ is not a bidding document, IEUA will proceed with this step. No recovery is determined at this time.								
101	EN19001.00	RP-5 Expansion to 30 mgd	126,773,966	245,030,000	On-Time	Construction									
102	EN19006.00	RP-5 Biosolids Facility	170,362,250	205,050,000	On-Time	Construction									
103	AM24002.00	REEP Return to Service Condition Assessment	412	500,000	N/A	Not Started									
104	EN24025.00	REEP Return to Service Capital	-	5,800,000	N/A	Not Started									
		Sub Total	297,138,632	458,080,000											
	Recycled Water														
No.	Project ID	Project Title	Total Expenditures thru 9/28 (\$)	Total Project Budget (\$)	Project Schedule Performance	Status	Schedule Recovery Plan								
105	EN15002.00	1158 Reservoir Site Cleanup	397,224	1,215,000	On-Time	Project Evaluation									
106	EN23119.00	RW SCADA Migration	168,530	4,815,240	Behind Schedule	Pre-Design	Project was delayed because of the additional scope items discovered during the field investigations. PC and Development are currently in progress. Project may recover time throughout design phase and will be rebaselined once construction contract award is issued.								
107	AM23002.01	Recycled Water VFD Upgrades	501	960,000	On-Time	Bid & Award									
108	EN23121.00	1299 Reservoir Paint/Coating Repairs and Upgrades	50,064	2,000,000	On-Time	Construction									
109	EN23124.00	1630 East Pump Station VFD Installation	170,525	750,000	Behind Schedule	Construction	Delayed due to delayed delivery of VFD mechanical equipment (currently quoted for February 2024). Equipment was pre-purchased January 2023 during design. Change order is in progress to update CIPO. No recovery anticipated.								
110	EN22058.00	Prado Basin Assets Retrofit-RW	139,999	140,000	On-Time	Project Acceptance									
111	EN24040.00	WC Hydraulic Modeling FY 23/24	-	40,000	N/A	Not Started									
112	PL26001.00	Advanced Water Purification Facility	9,392	165,500,000	N/A	Not Started									
113	EN16065.00	RW Connections to JCSD	37,949	42,980,905	N/A	Not Started									
114	WR23001.00	Replenishing Facilities	14,127	188,000,000	N/A	Not Started									
115	WR23002.00	RW Interconnection to the City of Rialto	10,562	59,200,000	N/A	Not Started									
116	WR24002.00	6 TAFY AWPF	-	110,000	N/A	Not Started									
		Sub Total	000.072	465 744 445											
		Sub Total	998,873	465,711,145			<u></u>								

Emergency Projects

	FY23/24 Emergency Projects										
	Project ID	Contractor	Task Order Description Location		TO #	Original Not-to-Exceed /Estimate	Actual Cost thru 9/28	Date of Award	Status		
Agencywic	Agencywide										
1	1 EN24019.02 Ferreira Coastal Construction CUIR-046A1 Manhole Repair Agencywide			TO-001	15,000	541	8/17/2023	Completed			
				Sub Totals	15,000	541					
RP-1	RP-1										
1	EN24016.01	WA Rasic Construction	RP-1 Dewatering Building 12-inch PVC	RP-1	TO-002	13,000	4,717	7/23/2023	Completed		
2	EN24017.01	W.A Rasic Construction	RP-1 Sinkhole	RP-1	TO-001	15,442	43,468	7/10/2023	Completed		
3	EN24019.01	W.A. Rasic Construction	8" Hot Water Loop Line Leak at RP-1	RP-1	TO-003	33,940	0	8/14/2023	Completed		
					Sub Totals	62,382	48,184				
RW Systen	า				<u>.</u>						
1	EN24017.02	W.A. Rasic Construction	Level 1 1158 RW Reservoir Power Feed Repair	RW System	TO-004	46,840	1,367		Completed		
					Sub Totals	46,840	1,367				

	September Emergency Project(s)											
Contractor	Task Order Description	Details of the Circumstances/Cause of Emergency	Scope of Repair	Location	Date of Call Out	Not-to-Exceed /Estimate						
None to report												