

AGENDA FINANCE AND ADMINISTRATION COMMITTEE MEETING OF THE BOARD OF DIRECTORS INLAND EMPIRE UTILITIES AGENCY*

WEDNESDAY, JANUARY 11, 2023 11:00 A.M.

AGENCY HEADQUARTERS
BOARD ROOM
6075 KIMBALL AVENUE, BUILDING A
CHINO, CALIFORNIA 91708
VIEW THE MEETING LIVE ONLINE AT IEUA.ORG
TELEPHONE ACCESS: (415) 856-9169 / Conf Code: 909 180 711#

PURSUANT TO AB361 AND RESOLUTION NO. 2022-12-6 ADOPTED BY THE IEUA BOARD OF DIRECTORS ON DECEMBER 21, 2022, IEUA BOARD AND COMMITTEE MEETINGS WILL CONTINUE TO BE CONDUCTED THROUGH TELECONFERENCE.

The public may participate and provide public comment during the meeting by dialing the number provided above. Comments may also be submitted by email to the Board Secretary/Office Manager Denise Garzaro at dgarzaro@ieua.org prior to the completion of the Public Comment section of the meeting. Comments will be distributed to the Board of Directors.

CALL TO ORDER

PUBLIC COMMENT

Members of the public may address the Board on any item that is within the jurisdiction of the Board; however, no action may be taken on any item not appearing on the agenda unless the action is otherwise authorized by Subdivision (b) of Section 54954.2 of the Government Code. Those persons wishing to address the Board on any matter, whether or not it appears on the agenda, are requested to email the Board Secretary/Office Manager prior to the public comment section or request to address the Board during the public comments section of the meeting. Comments will be limited to three minutes per speaker. Thank you.

ADDITIONS TO THE AGENDA

In accordance with Section 54954.2 of the Government Code (Brown Act), additions to the agenda require two-thirds vote of the legislative body, or, if less than two-thirds of the members are present, a unanimous vote of those members present, that there is a need to take immediate action and that the need for action came to the attention of the local agency subsequent to the agenda being posted.

1. **CONSENT ITEMS**

A. MINUTES

Approve Minutes of the December 14, 2022 Finance and Administration Committee meeting.

B. REPORT ON GENERAL DISBURSEMENTS

Staff recommends that the Committee/Board approve the total disbursements for the month of November 2022, in the amount of \$28,825,460.19

C. <u>RP-1 AND RP-4 GENERATOR CONTROL RETROFITS</u> <u>CONSTRUCTION CONTRACT CHANGE ORDER</u>

Staff recommends that the Committee/Board:

- 1. Approve the construction contract change order for the RP-1 and RP-4 Generator Retrofits, Project No. EN22034, to Big Sky Electric, for an additional amount of \$158,000, increasing the contract amount to \$333,100 (90%);
- 2. Approve a total project budget augmentation in the amount of \$200,000 to the RP-1 and RP-4 Generator Retrofits, Project No. EN22034, increasing the budget from \$240,000 to \$440,000 in the Regional Operations and Maintenance (10800) Fund; and
- 3. Authorize the General Manager to execute the change order and total project budget increase, subject to non-substantive changes.

D. <u>PRESERVE LIFT STATION IMPROVEMENTS CONSTRUCTION</u> <u>CONTRACT AWARD</u>

Staff recommends that the Committee/Board:

- Award a construction contract for the Preserve Lift Station Improvements, Project No. EN23066, to Tharsos Inc., for the amount of \$781,000;
- 2. Approve a total project budget and FY 22/23 project budget augmentation in the amount of \$595,000 to Project No. EN23066 increasing the budget from \$455,000 to \$1,050,000 in the Regional Operations and Maintenance (10800) Fund; and
- 3. Authorize the General Manager to execute the construction contract and budget augmentation, subject to non-substantive changes.

2. ACTION ITEM

A. NORTH SYSTEM NORTH TRUNK (NSNT) SEWER SIPHON REPLACEMENT CONSTRUCTION CONTRACT AWARD

Staff recommends that the Committee/Board:

- Award a construction contract for the NSNT Sewer Siphon Replacement, Project No. EN20064, to Ferreira Construction Co., for the amount of \$2,686,640;
- 2. Approve a total project budget augmentation in the amount of \$1,387,853 to the NSNT Sewer Siphon Replacement, Project No. EN20064, increasing the budget from \$3,112,147 to \$4,500,000 in the Non-Reclaimable Wastewater (10500) Fund; and
- 3. Authorize the General Manager to execute the construction contract and budget augmentation, subject to non-substantive changes.

3. <u>INFORMATION ITEM</u>

RECEIVE AND FILE INFORMATION ITEM

- A. <u>TREASURER'S REPORT OF FINANCIAL AFFAIRS (WRITTEN/</u> POWERPOINT)
- 4. GENERAL MANAGER'S COMMENTS
- 5. COMMITTEE MEMBER COMMENTS
- 6. <u>COMMITTEE MEMBER REQUESTED FUTURE AGENDA ITEMS</u>

ADJOURN

DECLARATION OF POSTING

I, Denise Garzaro, CMC, Board Secretary/Office Manager of the Inland Empire Utilities Agency*, a Municipal Water District, hereby certify that, per Government Code Section 54954.2, a copy of this agenda has been posted at the Agency's main office, 6075 Kimball Avenue, Building A, Chino, CA and on the Agency's website at www.ieua.org at least seventy-two (72) hours prior to the meeting date and time above.

In compliance with the Americans with Disabilities Act, if you need special assistance to participate in this meeting, please contact the Board Secretary at (909) 993-1736 or dgarzaro@ieua.org, 48 hours prior to the scheduled meeting so that IEUA can make reasonable arrangements to ensure accessibility.

CONSENT ITEM 1A



MINUTES FINANCE AND ADMINISTRATION COMMITTEE MEETING INLAND EMPIRE UTILITIES AGENCY* AGENCY HEADQUARTERS, CHINO, CA

WEDNESDAY, DECEMBER 14, 2022 11:00 A.M.

COMMITTEE MEMBERS PRESENT via Video/Teleconference

Paul Hofer, Chair Marco Tule, Director

STAFF PRESENT

Shivaji Deshmukh, P.E., General Manager Kristine Day, Assistant General Manager Denise Garzaro, Board Secretary/Office Manager Brandon Gonzalez Contreras, Technology Specialist I Michael Larios, Technology Specialist I Alex Lopez, Acting Budget Officer Alyson Piguee, Director of External & Government Affairs Teresa Velarde, Manager of Internal Audit

STAFF PRESENT via Video/Teleconference

Christiana Daisy, P.E., Deputy General Manager Deborah Berry, Controller Jerry Burke, Director of Engineering Javier Chagoyen-Lazaro, Director of Finance Lisa Dye, Director of Human Resources Michael Hurley, Director of Planning & Resources Jennifer Hy-Luk, Executive Assistant Cathleen Pieroni, Senior Policy Advisor Yvonne Taylor, Administrative Assistant II

CALL TO ORDER

Committee Chair Paul Hofer called the meeting to order at 11:02 a.m.

There were no public comments received or additions to the agenda.

1A - 1C. CONSENT ITEMS

The Committee:

- ♦ Approved Minutes of the November 9, 2022 Finance and Administration Committee meeting.
- Recommended that the Board approve the total disbursements for the month of October 2022, in the amount of \$24,401,932.26;
- and

- Approve the award to provide Agency-Wide and Laboratory Courier Service, Contract No. 4600003207, to Integrated Parcel Network dba Pacific Couriers, for a two-year contract, with three one-year renewal options, for a potential total contract term of five years for a not-to-exceed amount of \$440,000; and
- 2. Authorize the General Manager to execute the contract, subject to non-substantive changes.

as a Consent Calendar items on the December 21, 2022 Board meeting agenda.

2A. ACTION ITEM

The Committee:

- Recommended that the Board:
 - 1. Approve the Annual Comprehensive Financial Report for fiscal year ended June 30, 2022;
 - 2. Direct staff to distribute the report as appropriate, to the various federal, state, and local agencies, financial institutions, bond rating agencies, and other interested parties;
 - Approve an interfund loan of \$7,000,000 from Recycled Water Fund to the Recharge Water Fund to support the Recharge Master Plan Update projects execution until grants and State Revolving Fund loan proceeds from the State Water Resources Control Board are received by the Agency; and
 - 4. Authorize the General Manager to execute the inter-fund loan;

as an Action item on the December 21, 2022 Board meeting agenda.

3A - 3B. INFORMATION ITEM

The following information item was received and filed by the Committee:

- ♦ Fiscal Year 2022/23 First Quarter Budget Variance, Performance Updates, and Budget Transfers
- ♦ Treasurer's Report of Financial Affairs

4. GENERAL MANAGER'S COMMENTS

There were no General Manager comments.

5. COMMITTEE MEMBER COMMENTS

There were no Committee member comments.

6. COMMITTEE MEMBER REQUESTED FUTURE AGENDA ITEMS

Finance and Administration Committee December 14, 2022 Page 3

There were no Committee member requested future agenda items.

ADJOURNMENT

With no further business, Committee Chair Hofer adjourned the meeting at 11:23 a.m.

Respectfully submitted,

Denise Garzaro Board Secretary/Office Manager

*A Municipal Water District

APPROVED: JANUARY 11, 2023

CONSENT ITEM 1B



Date: January 18, 2023

To: The Honorable Board of Directors From: Shivaji Deshmukh, General Manager

200

Committee: Finance & Administration 01/11/23

Staff Contact: Kristine Day, Assistant General Manager

Subject: Report on General Disbursements

Executive Summary:

Total disbursements for the month of November 2022 were \$28,825,460.19. Disbursement activity included check payments of \$581,830.65 to vendors and \$27,087.62 for worker's compensation related costs. Electronic payments included the Automated Clearing House (ACH) of \$16,202,915.49 and wire transfers (excluding payroll) of \$10,149,384.71. The total payroll was \$1,858,026.57 for employees and \$6,215.15 for the Board of Directors.

Staff's Recommendation:

Approve the total disbursements for the month of November 2022 in the amount of \$28,825,460.19.

Budget Impact Budgeted (Y/N): N Amendment (Y/N): N Amount for Requested Approval: Account/Project Name:

Fiscal Impact (explain if not budgeted):

Full account coding (internal AP purposes only): - - - Project No.:

Prior Board Action:

On December 21, 2022 the Board of Directors approved the October 2022 Report on General Disbursements totaling \$24,401,932.26.

Environmental Determination:

Not Applicable

Business Goal:

The report on general disbursements is consistent with the Agency's Business Goal of Fiscal Responsibility in providing financial reporting that accounts for general disbursements associated with operating requirements.

Attachments:

Attachment 1 - Background

Attachment 2 - Details of General Disbursements

Attachment 3 - PowerPoint

Board-Rec No.: 23000



Background

Subject: Report on General Disbursements

Table 1 summarizes the disbursements detailed in each of the six attachments affixed to this letter. Table 2 lists the disbursements in excess of an aggregated \$500,000 per vendor and is presented in largest to smallest dollar value.

Table 1: Disbursement Details

Attachment	Payment Type	Amount				
2A	Vendor Checks	\$ 581,830.65				
2B	Workers' Comp Checks	\$ 27,087.62				
2C	Vendor ACHs	\$ 16,202,915.49				
2D	Vendor Wires (excludes Payroll)	\$ 10,149,384.71				
2E	Payroll-Net Pay-Directors	\$ 6,215.15				
2F	Payroll-Net Pay-Employees	\$ 1,858,026.57				
	Total Disbursements \$28,825,460					

Table 2: Disbursements in Excess of \$500,000 per Vendor

Vendor Amount		Description		
WM LYLES COMPANY	\$ 7,133,946.44	Professional Svc's for EN19001- RP-5 Expansion to 30 mgd; EN19006- RP-5 Biosolids Facility.		
CALPERS	\$ 4,500,000.00	Retirement Unfunded Liability		
MWD	\$ 3,984,616.70	September 2022 Water Purchases		
SO CALIF EDISON	\$ 867,745.61	9/02/22 – 11/02/22 Electricity		
MNR CONSTRUCTION INC	\$ 812,400.23	Professional Svc's for RW15003.06- Wineville/Jurupa/Force Main Improvements		
INTERNAL REVENUE SERVICE	\$ 744,438.31	P/R 22, 23; Dir 11 Taxes		
PERS	\$ 726,138.71	11/22 Health Ins; P/R 22, 23		
PARSONS WATER & INFRUSTRUCTURE	\$ 668,666.92	Professional Svc's for EN19001- RP-5 Expansion to 30 mgd; EN19006- RP-5 Biosolids Facility.		

Attachment 2A

Vendor Checks

Inland Empire Util.Agency Chino, CA Company code 1000

Check Register CBB Disbursement Account -November'22

User:

12/19/2022 / 09:26:28 CCAMPBEL

1

Page:

ONTARIO CA 917610000

Bank Bank Key Acct number

CBB 122234149 CHECK

CITIZENS BUSINESS BANK

231167641

3.	16-40	- 1	ς .

Check number from to	Payment	Pmnt date	Crcy	Amount paid (FC)	Recipient/void reason code	Enca./voi
235632		11/03/2022		188.02	AMERICAN HERITAGE LIFE INSURANDALLAS TX	11/10/202
235633	2200125529	11/03/2022	USD	2,695.20	CINIAS CORPORATION- LOC#150 PHOENIX AZ	11/14/202
235634	2200125542	11/03/2022	USD	2,548.38	FIDELITY SECURITY LIFE INSURANCINCINNATI OH	11/14/202
235635	2200125541	11/03/2022	USD	901.28	FRANCHISE TAX BOARD SACRAMENTO CA	11/202
235636	2200125537	11/03/2022	USD	466.94	FRONTIER COMMUNICATIONS CORP CINCINNATI OH	11/14/202
235637		11/03/2022		1,000.00	GARDENSOFT CORPORATION THOUSAND OAKS CA	11/08/202
235638	2200125536	11/03/2022	USD		LARCE, MOLLY RIVERSIDE CA	11/07/202
235639	2200125527	11/03/2022	USD	824.29	O F WOLFINEARGER, INC. CHINO CA	11/16/202
235640	2200125534	11/03/2022	USD	2,021.94	ON CALL MECHANICAL SERVICES INFALLBROOK CA	11/08/202
235641	2200125539	11/03/2022	USD	330.84	PERS LONG TERM CARE PROGRAM PASADENA CA	11/09/202
235642		11/03/2022		16,940.00	PROJECT PARINERS INC LAGUNA HILLS CA	11/08/202
235643	2200125533	11/03/2022	USD	1,435.25	QUINN REVIAL SERVICES CITY OF INDUSTRY CA	11/14/202
235644		11/03/2022		2,762.77	RBM LOCK & KEY ONTARIO CA	11/08/202
235645	2200125525	11/03/2022	USD	224.00	SAN BERNARDINO COUNTY RECORDERSAN BERNARDINO CA	11/15/202
235646	2200125522	11/03/2022	USD		SMITH & LOVELESS INC LENEXA KS	11/09/202
235647	2200125521	11/03/2022	USD		SOUTH COAST AQMD DIAMOND BAR CA	11/15/202
235648		11/03/2022			STATE OF CALIFORNIA WEST SACRAMENTO CA	11/08/202
235649	2200125530	11/03/2022	USD		THE SHREDDERS COMMERCE CA	11/09/202
235650		11/03/2022			TONY PAINTING GARDEN GROVE CA	11/08/202
235651	2200125523	11/03/2022	USD		USA BLUE BOOK GURNEE IL	11/18/202
235652	2200125524	11/03/2022	USD		VERIZON WIRELESS DALLAS IX	11/15/202
235653	2200125520	11/03/2022	USD	316.99	VISTA PAINT CORP FULLERTON CA	11/15/202
235654	2200125540	11/03/2022	USD	25.00	WILCO LIFE INSURANCE COMPANY CHARLOTTE NC	11/18/202
235655	2200125528	11/03/2022	USD	283.22	WORLDWIDE EXPRESS PASADENA CA	11/18/202
235656		11/07/2022		215.51	SAM'S CLUB/SYNCHRONY BANK ATLANTA GA	11/15/202
235657		11/08/2022			AMERICAN HERITAGE LIFE INSURANDALIAS TX	11/15/202
235658		11/08/2022			CAL FIRE SACRAMENTO CA	11/22/202
235659		11/08/2022			CITY OF CHINO CHINO CA	
235660		11/08/2022		1.539 00	CITY OF ONTARIO ONTARIO CA	11/16/202
235661		11/08/2022		1.011.06	COLE PARMER INSTRUMENT CO CHICAGO IL	11/17/202
235662		11/08/2022		1.950.00	CPS HR CONSULTING LOS ANGELES CA	11/14/202
235663		11/08/2022		9,905,67	EMPLOYMENT DEVELOPMENT DEPARTMSACRAMENTO CA	11/15/202
235664		11/08/2022		1.396.68	EXPRESS PIPE & SUPPLY LOS ANGELES CA	11/15/202
235665		11/08/2022		2,627 78	FIDELITY SECURITY LIFE INSURANCINCINATI OH	11/14/202
235666		11/08/2022			Lea Manske Ontario	11/17/202
235667		11/08/2022			PERS LONG TERM CARE PROGRAM PASADENA CA	
235668		11/08/2022		13 0E2 EA	PROJECT PARINERS INC LAGUNA HILLS CA	11/14/202
235669		11/08/2022		3 452 62	STAFFING NETWORK LLC ITASCA IL	11/15/202
235670		11/08/2022	3	2,732.03	SUNBELT RENTALS INC FORT MILL SC	12/06/202
235671		11/08/2022		2,002.70	THOMAS SCIENTIFIC SWEDESBORO NJ	11/25/202
235672		11/08/2022		2 005 02	XYLEM DEWATERING SOLUTIONS INCCHICAGO IL	11/17/202
235673		11/10/2022		4,030.82	CINIAS CORPORATION- LOC#150 PHOENIX AZ	11/14/202
235674		11/10/2022		4,400.21	CLINIAD CURPORATION- LICETSU PHOENIX AZ	11/18/202
235675		11/10/2022		324.38	CUCAMONGA VALLEY WATER DISTRICTOS ANGELES CA	11/16/202
muuru ru	12200123073	121/10/2022	ישטט	7,500.00	ENVIRONMENTAL SYSTEMS RESEARCHLOS ANGELES CA	11/14/202

Inland Empire Util. Agency Chino, CA Company code 1000

CBB

CHECK

122234149

231167641

Check Register CBB Disbursement Account -November 22

User:

12/19/2022 / 09:26:28 CCAMPBEL

Page:

CITIZENS BUSINESS BANK

ONTARIO CA 917610000

Bank

Bank Key

Acct number

Check Check number from to Payment. Pmnt date Crcy Amount paid (FC) Recipient/void reason code Enca./void 235676 2200125681 11/10/2022 USD 642.44 FONTANA WATER COMPANY FONTANA CA. 11/16/2022 235677 2200125683 11/10/2022 USD 447.37 FRANCHISE TAX BOARD SACRAMENTO CA 235678 2200125682 11/10/2022 USD 2,155.39 FRONTIER COMMUNICATIONS CORP CINCINNATI OH 11/21/2022 235679 2200125676 11/10/2022 USD 2,536.70 NEW RESOURCES GROUP INC FAIRFIELD CT 11/16/2022 235680 2200125678 11/10/2022 USD 130.40 QUINN COMPANY CITY OF INDUSTRY CA 11/21/2022 235681 2200125680 11/10/2022 USD 2,776.40 SO CALIF GAS MONTEREY PARK CA 11/21/2022 2200125674 11/10/2022 USD 235682 1,372.36 VERIZON WIRELESS DALLAS TX 11/17/2022 235683 2200125691 11/15/2022 USD 230.57 CITY OF CHINO CHINO CA 11/23/2022 235684 2200125689 11/15/2022 USD 3,347.00 CONCENTRA MEDICAL CENTERS RANCHO CUCAMONGA CA 11/25/2022 235685 2200125693 11/15/2022 USD 302.88 CUCAMONGA VALLEY WATER DISTRICTOS ANGELES CA 11/23/2022 235686 2200125688 11/15/2022 USD 1,501.86 FLUKE ELECTRONICS CORPORATION CHICAGO IL 11/21/2022 235687 2200125694 11/15/2022 USD 2,905.71 FRONTIER COMMUNICATIONS CORP CINCINNATI OH 11/29/2022 235688 2200125687 11/15/2022 USD 317.61 GENERAL BOTTLE INC LOS ANGELES CA 11/23/2022 235689 2200125692 11/15/2022 USD 3,437.24 ONTARIO MUNICIPAL UITLITIES COONTARIO CA 11/23/2022 235690 2200125690 11/15/2022 USD 800.00 ZIKSANA CONSULTING INC SAN DIEGO CA 12/01/2022 235691 2200125782 11/17/2022 USD 446.54 APPLIED INDUSTRIAL TECHNOLOGIEPASADENA CA 11/21/2022 2200125787 11/17/2022 USD 235692 152.91 CHINO HILLS FORD CHINO CA 11/23/2022 235693 2200125790 11/17/2022 USD 6,529.00 CONCENTRA MEDICAL CENTERS RANCHO CUCAMONGA CA 11/23/2022 235694 2200125785 11/17/2022 USD 858.80 FLW INC HUNTINGTON BEACH CA 11/23/2022 235695 2200125797 11/17/2022 USD 835.42 FRANCHISE TAX BOARD SACRAMENTO CA 235696 2200125796 11/17/2022 USD 82.18 FRONTIER COMMUNICATIONS CORP CINCINNATI OH 11/29/2022 235697 2200125784 11/17/2022 USD 112.55 GENERAL BOTTLE INC LOS ANGELES CA 11/23/2022 235698 2200125789 11/17/2022 USD 905.00 H2 ENVIRONMENTAL CONSULTING SECHINO CA 11/22/2022 235699 2200125792 11/17/2022 USD 352.00 LITTLE SISTER'S TRUCK WASH, INFONTANA CA 12/13/2022 235700 2200125786 11/17/2022 USD 22,439.38 PROJECT PARTNERS INC LAGUNA HILLS CA 11/22/2022 235701 2200125794 11/17/2022 USD 61.69 QUINN COMPANY CITY OF INDUSTRY CA 11/25/2022 235702 2200125788 11/17/2022 USD 2,559.60 SAN BERNARDINO COUNTY SAN BERNARDINO CA 12/12/2022 235703 2200125795 11/17/2022 USD 143.03 SO CALIF GAS MONTEREY PARK CA 11/25/2022 235704 2200125783 11/17/2022 USD 620.61 SOUTH COAST AQMD DIAMOND BAR CA 11/28/2022 235705 2200125793 11/17/2022 USD 118,260.75 TONY PAINTING GARDEN GROVE CA 11/22/2022 235706 2200125791 11/17/2022 USD 12,336.86 UTILIQUEST LLC ALPHARETTA GA 11/28/2022 235707 2200125852 11/22/2022 USD 80.00 ABSOLUTE STANDARDS INC HAMDEN CT 12/02/2022 235708 2200125845 11/22/2022 USD 2,370.00 CALIF WATER ENVIRONMENT ASSOC OAKLAND CA 12/08/2022 235709 2200125848 11/22/2022 USD 2,075.93 CINTAS FIRST AID & SAFETY LOCCINCINNATI OH 12/02/2022 235710 2200125846 11/22/2022 USD 4,274.56 COCA-COLA NORTH AMERICA ONTARIONTARIO CA 12/08/2022 2200125849 11/22/2022 USD 235711 385.00 CWEA-SARBS CHINO HILLS CA 235712 2200125854 11/22/2022 USD 1,048.53 FRONTIER COMMUNICATIONS CORP CINCINNATI OH 12/02/2022 235713 2200125853 11/22/2022 USD 89.87 ONIARIO MUNICIPAL UTILITIES COONIARIO CA 11/29/2022 235714 2200125855 11/22/2022 USD 206.77 PERS LONG TERM CARE PROGRAM PASADENA CA 11/30/2022 235715 2200125847 11/22/2022 USD 65.00 SCAP ENCINITAS CA 12/02/2022 235716 2200125850 11/22/2022 USD 9,172.00 V & A CONSULTING ENGINEERS OAKLAND CA 11/28/2022 2200125851 11/22/2022 USD 235717 723.86 VARIGREEN MECHANICAL SERVICES CERRITOS CA 12/13/2022 235718 2200125844 11/22/2022 USD 672.76 VWR INTERNATIONAL LLC RADNOR PA 235719 2200125966 11/29/2022 USD 260.76 AUTOMATIONDIRECT.COM INC ATLANTA GA 12/05/2022

Inland Empire Util.Agency Chino, CA Company code 1000

Check Register CBB Disbursement Account -November'22

12/19/2022 / 09:26:28 User:

CCAMPBEL

Page:

3

ONTARIO CA 917610000

Bank Bank Key Acct number

CBB 122234149 CHECK

CITIZENS BUSINESS BANK

231167641

Check						
Check number from to	Payment	Pmnt date	Crcy	Amount paid (FC)	Recipient/void reason code	Enca./void
235720 235721 235722 235723 235724 235725 235726 235727 235728 235728 235729 235730 235731 235732 235733 235734 235734 235735 235735	2200125976 2200125974 2200125968 2200125965 2200125969 2200125977 2200125960 2200125975 2200125973 2200125963 2200125963 2200125963 2200125964 2200125966	11/29/2022 11/29/2022 11/29/2022 11/29/2022 11/29/2022 11/29/2022 11/29/2022 11/29/2022 11/29/2022 11/29/2022 11/29/2022 11/29/2022 11/29/2022 11/29/2022 11/29/2022 11/29/2022	USD	8,249.33 1,134.70 2,465.59 375.30 4,496.00 5,137.47 1,351.32 942.99 1,183.41 790.00 20,850.00 30,000.00 1,488.00 25.94	BANK OF AMERICA, N.A. CHARLOTTE NC BURRIEC WASTE INDUSTRIES INC FONTANA CA CAL FIRE - STATE OF CALIFORNIAWEST SACRAMENTO CA CINTAS CORPORATION- LOC#150 PHOENIX AZ CINTAS FIRST AID & SAFETY LOCCINCINNATI OH CONCENTRA MEDICAL CENTERS RANCHO CUCAMONCA CA CUMMINS SALES AND SERIVCE COLUMBUS IN FRONTIER COMMUNICATIONS CORP CINCINNATI OH GUY L WARDEN & SONS CERRITOS CA CNITARIO MUNICIPAL UTILITIES COCNTARIO CA POWERHOUSE COMBUSTION AND MECHSANTA ANA CA PROJECT PARTNERS INC LAGUNA HILLS CA SAN BERNARDINO COUNTY SAN BERNARDINO CA STAFFING NETWORK LLC CAROL STREAM IL THOMAS SCIENTIFIC PITTSBURGH PA VERIZON WIRELESS DALLAS TX WORLDWIDE EXPRESS PASADENA CA	12/01/202: 12/12/202: 12/06/202: 12/06/202: 12/07/202: 12/05/202: 12/05/202: 12/12/202: 12/05/202: 12/05/202: 12/12/202: 12/06/202: 12/06/202: 12/08/202:
Payment method Check		1	USD	581,830.65		12/02/2022

Total of all entries

Check Register CBB Disbursement Account -November 22

12/19/2022 / 09:26:28

CCAMPBEL

		_				rage.	*
Check number from to	Payment	Pmnt date	Crcy	Amount paid (FC)	Recipient/void reason code		Enca./void
**			USD	581,830.65			

Attachment 2B

Workers' Comp Checks

Inland Empire Util.Agency Chino, CA Company code 1000

Check Register CBB Workers Compensation Account-Nov '22

User: Page:

12/19/2022 / 09:27:17

CCAMPBEL

Bank Bank Key

Acct number

CBB 122234149

WCCM2

CITIZENS BUSINESS BANK

231159290

ONTARIO CA 917610000

Check number from to	Payment	Pmnt date	Crcy	Amount paid (FC)	Recipient/void reason code	Enca./void
100238	2200126506	11/02/2022	USD	452.52	YORK RISK SERVICES GROUP INC MEMPHIS IN	
100239		11/02/2022			YORK RISK SERVICES GROUP INC MEMPHIS IN	
100240	2200126508	11/02/2022	USD		YORK RISK SERVICES GROUP INC MEMPHIS IN	
100241	2200126509	11/02/2022	USD		YORK RISK SERVICES GROUP INC MEMPHIS IN	
100242	2200126510	11/02/2022	USD		YORK RISK SERVICES GROUP INC MEMPHIS TN	
100243		11/02/2022			YORK RISK SERVICES GROUP INC MEMPHIS IN	1
100244	2200126512	11/02/2022	USD		YORK RISK SERVICES GROUP INC MEMPHIS IN	
100245		11/02/2022		i	YORK RISK SERVICES GROUP INC MEMPHIS IN	
100246	2200126514	11/02/2022	USD	I	YORK RISK SERVICES GROUP INC MEMPHIS IN	
100247	2200126515	11/09/2022	USD		YORK RISK SERVICES GROUP INC MEMPHIS IN	1
100248		11/09/2022		630.00	YORK RISK SERVICES GROUP INC MEMPHIS IN	
100249	2200126517	11/09/2022	USD	78.00	YORK RISK SERVICES GROUP INC MEMPHIS IN	
100250	2200126518	11/09/2022	USD		YORK RISK SERVICES GROUP INC MEMPHIS IN	
100251		11/09/2022			YORK RISK SERVICES GROUP INC MEMPHIS IN	
100252	2200126520	11/09/2022	USD	140.37	YORK RISK SERVICES GROUP INC MEMPHIS IN	
100253		11/09/2022		165.18	YORK RISK SERVICES GROUP INC MEMPHIS IN	
100254	2200126522	11/09/2022	USD	55.50	YORK RISK SERVICES GROUP INC MEMPHIS IN	
100255	2200126523	11/09/2022	USD	80.00	YORK RISK SERVICES GROUP INC MEMPHIS IN	1
100256	2200126524	11/16/2022	USD	1,133.00	YORK RISK SERVICES GROUP INC MEMPHIS IN	
100257	2200126525	11/16/2022	USD	1,959.56	YORK RISK SERVICES GROUP INC MEMPHIS IN	
100258	2200126526	11/16/2022	USD		YORK RISK SERVICES GROUP INC MEMPHIS IN	
100259	2200126527	11/16/2022	USD	1	YORK RISK SERVICES GROUP INC MEMPHIS IN	
100260	2200126528	11/16/2022	USD	í	YORK RISK SERVICES GROUP INC MEMPHIS IN	
100261	2200126529	11/16/2022	USD		YORK RISK SERVICES GROUP INC MEMPHIS 'IN	
100262		11/16/2022			YORK RISK SERVICES GROUP INC MEMPHIS IN	
100263		11/16/2022			YORK RISK SERVICES GROUP INC MEMPHIS IN	
100264		11/16/2022			YORK RISK SERVICES GROUP INC MEMPHIS IN	
100265	2200126533	11/16/2022	USD		YORK RISK SERVICES GROUP INC MEMPHIS IN	
100266	2200126534	11/16/2022	USD		YORK RISK SERVICES GROUP INC MEMPHIS IN	
100267		11/16/2022			YORK RISK SERVICES GROUP INC MEMPHIS TIN	
100268		11/16/2022		2,530.00	YORK RISK SERVICES GROUP INC MEMPHIS IN	
100269	2200126537	11/23/2022	USD		YORK RISK SERVICES GROUP INC MEMPHIS TIN	
100270	2200126538	11/23/2022	USD		YORK RISK SERVICES GROUP INC MEMPHIS IN	
100271	2200126539	11/23/2022	USD	1.035.00	YORK RISK SERVICES CROUP INC MEMPHIS IN	
100272		11/23/2022		637.36	YORK RISK SERVICES GROUP INC MEMPHIS IN	
100273		11/23/2022			YORK RISK SERVICES GROUP INC MEMPHIS IN	
100274		11/23/2022			YORK RISK SERVICES GROUP INC MEMPHIS IN	
100275	2200126543	11/23/2022	USD	178.03	YORK RISK SERVICES GROUP INC MEMPHIS IN	
100276	2200126544	11/23/2022	USD	459.40	YORK RISK SERVICES GROUP INC MEMPHIS IN	
100277	2200126545	11/23/2022	USD		YORK RISK SERVICES GROUP INC MEMPHIS IN	
100278	2200126546	11/23/2022	USD	69.88	YORK RISK SERVICES GROUP INC MEMPHIS IN	
100279	2200126547	11/30/2022	USD	835.61	YORK RISK SERVICES GROUP INC MEMPHIS IN	
100280		11/30/2022		155.91	YORK RISK SERVICES GROUP INC MEMPHIS IN	
100281		11/30/2022	4		YORK RISK SERVICES GROUP INC MEMPHIS IN	

Inland Empire Util.Agency Chino, CA Company code 1000

Check Register
CBB Workers Compensation Account-Nov '22

12/19/2022 / 09:27:17 User:

CCAMPBEL

Company code 1000						Page:	2
Bank CBB Bank Key 122234149		CITIZENS BUSINESS BANK					917610000
Acct number	WCOM2	231159290					
Checks created manual	lly						
. Check number from to	o Paymen	Pmnt date	Crcy	Amount paid (FC)	Recipient/void reason code		Enca./void
100282	220012	550 11/30/2022	USD	18.50	YORK RISK SERVICES GROUP INC MEMPHIS IN		
* Payment method Check	ks created manu	lly	USD	27,087.62			

Total of all entries

Check Register CBB Workers Compensation Account-Nov '22

12/19/2022 / 09:27:17 User:

CCAMPBEL

Page:

Check number from to	Payment	Pmnt date	Crcy	Amount paid (FC)	Recipient/void reason code	Enca./void
常安		USD	27,087.62			

Attachment 2C

Vendor ACHs

	: ZFIR_TREASURER /01/2022 ~ 11/30/202		ies Agency	Page 1 Date 12/19/2022
Check	Payee / Description			Amount
ACH	ROYAL INDUSTRIAL SO Pressure Switch Labor Powerflex Fan	LUTIONS ROYAL INDUSTRIAL SOL	6441-1042475 6441-1063643 6441-1058790 UTIONS \$	2,465.03 750.00 4,517.01 7,732.04
ACH	AGILENT TECHNOLOGIE Base, Neutral Extra Custom Inorganic St Screw Caps Antimony, Boron, Sele Metyhl Isobutl Keto DB-5, Liner, Tuning M	ctables Std andard nium,Thallium	123711502 123936489 123911379 123858714 123858302 123850744	558.15 711.96 66.21 143.41 30.49 2,859.39
ACH	PALM AUTO DETAIL IN 9/22 Carwash Svcs f	C /Agency Fleet Vehicle PALM AUTO DETAIL INC		3,516.00 3,516.00
ACH	CASC ENGINEERING AN EN21057-6/22 Prof S RW15003.6-9/22 Prof	D CONSULTIN VCS	0046715 0047394	3,151.65 6,154.20 9,305.85
ACH	PARSONS WATER & INFI EN19001/EN19006-7/3	RASTRUCTURE	2209A163	289,615.23
		PARSONS WATER & INFRA	ASTRUCTURE\$	289,615.23
ACH	ROBERT HALF MANAGEM Soto, A-WE 9/02/22 Reyes, G-WE 10/21/22 Reyes, G-WE 9/9/22 Brown, K-WE 10/21/22 Brown, K-WE 10/14/22 Brown, K-WE 9/9/22 Bassinger, M-WE 10/22 Soto, A-WE 10/7/22 Reyes, G-WE 10/7/22 Brown, K-WE 10/7/22 Soto, A-WE 9/23/22 Soto, A-WE 9/9/22 Soto, A-WE 8/19/22 Soto, A-WE 8/26/22		60681260 60946778 60715942 60937757 60917424 60699832 60945746 60875426 60877529 60883965 60784116 60704481 60582717 60623530	2,266.25 3,600.00 2,700.00 1,580.00 2,712.86 2,370.00 3,598.00 1,942.50 3,600.00 2,370.00 2,590.00 1,942.50 2,619.14 2,598.74
		ROBERT HALF MANAGEMEN	NT RESOURC\$	36,489.99
ACH	GK & ASSOCIATES 4600002849-9/22 Prof	f Svcs	22-084	28,696.00
		GK & ASSOCIATES	\$	28,696.00
ACH	DAVID WHEELER'S PEST HQA&B-8/8 Rodent Cor		63030	738.00

	: ZFIR_TREASURER Inland Empire Utilit ./01/2022 ~ 11/30/2022 Treasurer Report	ies Agency	Page 2 Date 12/19/2022
Check	Payee / Description		Amount
	ALL-9/28 Svcs HQA&B-8/17 Rodent Control Svcs CCWRF-8/17 Rat Control Svcs CCWRF-8/8 Squirrel Control Svcs RP2-8/8 Rodent Control Svcs	63266 63099 63034 63033 63031	524.00 1,565.00 1,032.00 1,130.00 248.00
	DAVID WHEELER'S PEST	CONTROL I\$	5,237.00
ACH	ROGER BRYENTON & ASSOCIATES Inflatable Rubber Dam Insp.Asses and Rep	2022-002	1,460.00
	ROGER BRYENTON & ASS	OCIATES \$	1,460.00
ACH	EVOQUA WATER TECHNOLOGIES LLC Pillow Block, Gaskets, Seal-Pipe	905464062	4,031.93
	EVOQUA WATER TECHNOL	OGIES LLC \$	4,031.93
ACH	MANAGED MOBILE INC Repair Parts/Labor F/Veh 1822 BIT Safety Inspection f/Veh 1900	IN00-0248144 IN00-0246806	608.75 309.90
	MANAGED MOBILE INC	\$	918.65
ACH	KEARNS & WEST 9/1-9/30 Prof Svcs	021829	14,981.01
	KEARNS & WEST	\$	14,981.01
ACH	DENALI WATER SOLUTIONS LLC RP2-8/22 Biosolids Hauling to IERCF RP1-5/22 Biosolids Hauling to IERCF RP1-7/22 Biosolids Hauling to IERCF RP2-7/22 Biosolids Hauling to IERCF	INV345172 INV323631 INV336949 INV336944	24,274.61 30,790.12 26,372.81 21,565.72
	DENALI WATER SOLUTION	NS LLC \$	103,003.26
ACH	THE GATE GUY Installation of Gate Operator	353	1,500.00
	THE GATE GUY	\$	1,500.00
ACH	PEAK SCIENTIFIC INC Genius XE35 120V	40025563	15,566.92
	PEAK SCIENTIFIC INC	\$	15,566.92
ACH	SO CALIF EDISON MntclSpltBx-9/16-10/17 11294 Roswell Ave RP2MntLnchRm-9/16-10/17 16400 El Prado R 1630EPmpStn-9/16-10/17 7420 1/2 East MWDCB14/20-9/16-10/17 5752 East Ave/475 SBLfStn-9/15-10/16 13707 San Bernardino VctrBsn-9/19-10/18 13650 Victoria St	8001015118 10 8000414223 10 0478658163 10	66.15 4,736.67 49,538.72 81.52 2,608.29 49.45
	SO CALIF EDISON	\$	57,080.80
ACH	BENEFIT COORDINATORS CORPORATI 10/22 LTD, Agency Pd Life, Employee Pd Lif	11719	16,379.37

Report For 11	: ZFIR TREASURER ./01/2022 ~ 11/30/202	Inland Empire Utilit 2 Treasurer Report	ies Agency	Page 3 Date 12/19/2022
Check	Payee / Description			Amount
		BENEFIT COORDINATORS	CORPORATI\$	16,379.37
ACH	WESTERN DENTAL PLAN 10/22 Agency Dental	Plan	10/22	1,942.79
		WESTERN DENTAL PLAN	\$	1,942.79
ACH	WEX HEALTH INC September 2022 Admin	ı Fees	0001600568-IN	237.50
		WEX HEALTH INC	\$	237.50
ACH	LEGALSHIELD 9/22 Employee Prepa	id Legal Services	9/22	179.40
		LEGALSHIELD	\$	179.40
ACH	AQUA BEN CORPORATION RP5-11,500 Lbs Hydro RP1-18,400 Lbs Hydro RP5-11,500 Lbs Hydro RP1-4600 Lbs Hydrof	ofloc 748E ofloc 748E ofloc 748E	44797 44965 44847 44864	16,232.54 27,359.88 16,232.54 6,493.02
		AQUA BEN CORPORATION	\$	66,317.98
ACH	HARRINGTON INDUSTRIA Nipples, Couplings, PV Actuator		012M0964 012M0863	382.14 1,480.74
		HARRINGTON INDUSTRIAL	L PLASTICS\$	1,862.88
ACH	HOME DEPOT CREDIT SE RP2 MM HEAVY DUTY PI RP-1 MM Ceiling Tile GWR 4" PIVOT PERSONA WHSE LINCOLN STEEL E WHSE NITRILE LEVEL 4	STOL GRIP GREASE GUN LAIR CIRCULATOR BRUSH	3587488 4872077 974189 6903823 5636605	79.97 162.72 64.60 21.46 810.65
		HOME DEPOT CREDIT SER	RVICES \$	1,139.40
ACH	ROYAL INDUSTRIAL SOL Snap Action Switches Power Supplies, Micro Power Supply Post Base, Anchor, Nut Coil, Elbows, Battery Output Connectors Elbow Valve	Switch Switch S, Washers, Bushing, St	6441-1070740 6441-1070548 6441-1070194 6441-1070509 6441-1066903 6441-1071091 6441-1071089	301.81 181.02 3,959.81 6,785.55 3,423.38 3,298.23 109.91
		ROYAL INDUSTRIAL SOLU	JTIONS \$	18,059.71
ACH	SANTA ANA WATERSHED July 2022 Truck Disc July 2022 Service August 2022 Truck Di August 2022 Service	•	10134 10141 10149 10155	26,150.53 80,465.68 16,913.41 81,830.48
		SANTA ANA WATERSHED	\$	205,360.10

Report	: ZFIR_TREASURER	Inland Empire Utilit	ies Agency	y 1	Page 4
	/01/2022 ~ 11/30/202]	Date 12/19/2022
Check	Payee / Description				Amount
ACH	UNIVAR SOLUTIONS US RP5-11,540 Lbs Sodi TP1-11,875 Lbs Sodi CCWRP-12,235 Lbs So	um Bisulfite um Bisulfite	50654625 50659626 50654627		7,852.29 8,080.24 8,325.20
		UNIVAR SOLUTIONS USA	INC	\$	24,257.73
ACH	WAXIE SANITARY SUPP. Towels,Nail Brush,D Trash Bags	LY egreaser,Kitchen Towe	81257991 81257871		1,608.93 293.08
		WAXIE SANITARY SUPPLY	Y	\$	1,902.01
ACH	CDM SMITH INC EN24002 7/3-8/27 Pro EN19024/EN19028-7/2 EN19024-9/4-10/8 Pro	-9/3 Prof Svcs	90159853 90159986 90162276		7,204.06 62,297.72 15,546.79
		CDM SMITH INC		\$	85,048.57
ACH	CHINO BASIN WATERMA 50% Cost Sharing-Mod 67% Cost Sharing-Sa 50% Cost Sharing-PB	del Mtgs,Tech Review linity Mgmt Plan WEI	2022-08-A 2022-08-C 2022-08-E	•	1,007.75 1,653.68 21,322.50
		CHINO BASIN WATERMAST	TER	\$	23,983.93
	GENESIS CONSTRUCTION Task A&B Brooks Bas:		22-632-11	.0	34,450.00
		GENESIS CONSTRUCTION		\$	34,450.00
	AGILENT TECHNOLOGIES Acrolein & Acrylonit		124354369		46.19
		AGILENT TECHNOLOGIES		\$	46.19
	RED WING SHOE STORE Emp Safety Shoe Purc	chase(s)	192-1-131	631	151.69
		RED WING SHOE STORE		\$	151.69
	PALM AUTO DETAIL INC 10/22 Carwash Svcs f	C E/Agency Fleet Vehicl	221099		4,228.96
		PALM AUTO DETAIL INC		\$	4,228.96
	BUTIER ENGINEERING 1 8/22 Prof Svcs	INC	IEUA 002		12,126.00
		BUTIER ENGINEERING IN	rc	\$	12,126.00
	JPR SYSTEMS INC Extension Module,Srg	protection Device,A	31588		725.70
		JPR SYSTEMS INC		\$	725.70
ACH	SCHNEIDER ELECTRIC S	SYSTEMS USA			

For 11	: ZFIR TREASURER /01/2022 ~ 11/30/202	Inland Empire Utilit 22 Treasurer Report	res waerică	Page 5 Date 12/19/20
Check	Payee / Description	1		Amou
	RP2 DCS Foxboro Upd	date 2nd Milestone Pmt	94663243	110,071.7
		SCHNEIDER ELECTRIC S	YSTEMS USA\$	110,071.7
ACH	KENNEDY/JENKS CONSU EN22053.07 7/29-10/		158489	E 455 0
	ENZ2053.07 7/29-10/	KENNEDY/JENKS CONSUL		5,455.00 5,455.00
7.071	DODEDT HATE MANAGEM	<u> </u>	TANIS INC 9	5,455.00
ACH	ROBERT HALF MANAGEM Reyes, G-WE 9/23/22 Brown, K-WE 9/23/22 Soto, A-WE 8/12/22	ENT RESOURC	60784072 60796563 60541569	3,600.00 2,370.00 2,837.38
		ROBERT HALF MANAGEME	NT RESOURC\$	8,807.3
ACH	STANTEC CONSULTING EN22020-7/22-9/22 P		1986425	35,392.70
		STANTEC CONSULTING I	NC \$	35,392.7
ACH	NATIONAL CONSTRUCTI 10/12-11/8 Holding 10/20-11/16 Holding	Tank Rental	6742038 6752683	290.78 290.78
		NATIONAL CONSTRUCTION	n rentals \$	581.5
ACH	RSD Ball Valves, Valve M Cooler Pump, Float V	ounting Kit alves,Gripbelts,Pads	55377575-00 55377061-00	149.43 1,950.23
		RSD	\$	2,099.6
ACH	DETECTION INSTRUMEN Calibration	TS CORP	3310-53312	131.0
		DETECTION INSTRUMENT:	S CORP \$	131.0
ACH	PEST OPTIONS INC Professional Service	es Oct. 22	410646	4,302.93
		PEST OPTIONS INC	\$	4,302.93
ACH	ENDRESS & HAUSER INC Transmitter/Convers: Wipers Piston Time-based Commission Piston Wiper, Motor, Coupling	ion Kit oning Svc	6002372334 6002353721 6002369908 6002335228 6002369909 6002366140	4,366.35 593.98 470.15 1,600.00 480.67 2,740.36
		ENDRESS & HAUSER INC	\$	10,251.51
ACH	GEI CONSULTANTS INC PL20003/PL20005- 7/2		3117556	18,763.70
		GEI CONSULTANTS INC	\$	18,763.70

	: ZFIR_TREASURER Inland Empire Utilit /01/2022 ~ 11/30/2022 Treasurer Report	ies Agency	Page 6 Date 12/19/2022
Check	Payee / Description		Amount
	CCWRP-4,874 Gals Sodium Hypochlorite HQ-4,778 Gals Sodium Hypochlorite RP4-4,920 Gals. Sodium Hypochlorite RP4-4,806 Gals Sodium Hypochlorite 4,900 Gals Sodium Hypochlorite RP1-4,924 Gals Sodium Hypochlorite RP1-4,864 Gals Sodium Hypochlorite TP1-4,880 Gals Sodium Hypochlorite	900197446 900197447 900194692 900195580 900195160 900194948 900194485 900193659	8,085.74 8,404.28 8,162.05 7,972.93 8,128.87 8,168.69 8,069.15 8,095.69
	OLIN CORP	\$	65,087.40
ACH	MEYERS NAVE 9/22 PFAS Issues	198936	12,107.50
	MEYERS NAVE	\$	12,107.50
ACH	IT VIZION INC CIPO V2 FY2023	INV-9369	26,381.00
1	IT VIZION INC	\$	26,381.00
ACH	KAMBRIAN CORPORATION Production Support Subscription VMware	KINV12452	3,804.27
	KAMBRIAN CORPORATION	\$	3,804.27
ACH	SIEMENS INDUSTRY INC RP1 Influent Flow Meter	5607531714	2,987.91
	SIEMENS INDUSTRY INC	\$	2,987.91
ACH	DAVID WHEELER'S PEST CONTROL I HQA&B-9/12 Squirrel Control Svcs CCWRF-9/12 Squirrel Control Svcs CCWRF-9/12 Rat Control Svcs HQA&B-9/12 Rodent Control Svcs RP2-9/12 Rodent Control Svcs RP5-8/17 Monthly Rodent Refills ALL-9/28 Inspections	63545 63549 63550 63546 63547 62962 63297	585.00 1,130.00 1,032.00 738.00 248.00 536.00 524.00
	DAVID WHEELER'S PEST	CONTROL I\$	4,793.00
ACH		380-0020473 380-0007064	13,330.27
	GHD INC	\$	17,217.27
	CONSERV CONSTRUCTION INC WR21006-10/31/22 Prof Svcs - Lrg Lndscp WR22019/WR21019-10/31/22 Prof Svcs-Smll WR21025-10/31/22 Prof Svcs-Tune-up Progr	1982 1983 1984	23,443.56 45,158.40 52,042.90
	CONSERV CONSTRUCTION	INC \$	120,644.86
	ELECTRO-CHEMICAL DEVICES INC Sensor FC80	74603	6,694.86
	ELECTRO-CHEMICAL DEVI	CES INC \$	6,694.86

Report	: ZFIR TREASURER Inland Empire Ut:	ilities Agency	Page 7
For 11	/01/2022 ~ 11/30/2022 Treasurer Repor	rt - 1	Date 12/19/2022
Check	Payee / Description		Amount
ACH	ATKINSON, ANDELSON, LOYA, 9/22 General Labor Advice 8/22 General Labor Advice ATKINSON, ANDELSO	663414 660318 DN, LOYA, \$	19,838.50 11,746.76 31,585.26
ACH	ENVIRONMENTAL SCIENCE ASSOCIAT D202000275.03-9/22 Prof Svcs ENVIRONMENTAL SCI	178832 ENCE ASSOCIATS	1,425.26 1,425.26
ACH	CALIFORNIA WATER TECHNOLOGIES RP2-18,990.40 Lbs Ferric Chloride CCWRP-19,311.60 Lbs Ferric Chloride CALIFORNIA WATER	42753 42475	9,071.01 9,224.42 18,295.43
ACH	SKILLSOFT CORPORATION Percipio Business Expert 2.0 SKILLSOFT CORPORA	0000243060 ATION \$	41,436.46 41,436.46
ACH	MANAGED MOBILE INC Repair Parts/Labor f/Veh 1917 Repair Parts/Labor f/Veh 0613 Repair Parts/Labor f/Veh 1912 Repair Parts/Labor f/Veh 1913 Repair Parts/Labor f/Veh 1813 PM Level B f/Veh 1801 PM Level B f/Veh 1804 PM Level B f/Veh 1909 Repair Parts/Labor f/Veh 0801 Repair Parts/Labor f/Veh 0801 Repair Parts/Labor f/Veh 0801 Repair Parts/Labor f/Veh 1805 Repair Parts/Labor f/Veh 1807 Repair Parts/Labor f/Veh 0807 Repair Parts/Labor f/Veh 0807 Repair Parts/Labor f/Veh 0809 Repair Parts/Labor f/Veh 0809 Repair Parts/Labor f/Veh 0715 Repair Parts/Labor f/Veh 1815 Repair Parts/Labor f/Veh 1820 BIT Safety Inspection f/Veh 2001 Repair Parts/Labor f/Veh 9902 BIT Safety Inspection f/Veh 1900 BIT Safety Inspection f/Veh 1810 Repair Parts/Labor f/Veh 1706 Repair Parts/Labor f/Veh 1817 Repair Parts/Labor f/Veh 0810 Repair Parts/Labor f/Veh 0714 Repair Parts/Labor f/Veh 1707 PM Level B f/Veh 1809 Repair Parts/Labor f/Veh 1203 MANAGED MOBILE IN	IN00-0252681 IN00-0252828 IN00-0252826 IN00-0252825 IN00-0252823 IN00-0252677 IN00-0252677 IN00-0252879 IN00-0252831 IN00-0252831 IN00-0252811 IN00-0252812 IN00-0252814 IN00-0252814 IN00-0252815 IN00-0252678 IN00-0252678 IN00-0252678 IN00-0252678 IN00-025271 IN00-025271 IN00-025271 IN00-025271 IN00-0252905 IN00-0252907 IN00-0252907 IN00-0252908 IN00-0252908 IN00-0252969	430.40
ACH	JC LAW FIRM 9/22 General Legal 9/22 Watermaster	1175 1170	25,292.50 14,252.50

For 11	: ZFIR TREASURER /01/2022 ~ 11/30/202	Inland Empire Utilit 22 Treasurer Report		Page 8 Date 12/19/202
Check	Payee / Description	ı		Amoun
	9/22 Regional Contr 9/22 Kaiser vs CBWC 9/22 Walker vs IEUX 9/22 Ortiz vs IEUA 9/22 City of Rancho 9/22 RCA Legal 9/22 Ontario vs IEU	CD (Ely Basin) A o Cucamonga vs IEUA JA (CBP)	1169 1171 1174 1173 1167 1168 1172	11,262.50 1,741.50 210.00 175.00 747.50 2,697.50 12,602.50
		JC LAW FIRM	\$	68,981.50
ACH	FLOW N CONTROL INC Replace Pump		205860	3,487.87
		FLOW N CONTROL INC	\$	3,487.87
ACH	YORKE ENGINEERING I Air Quality, Enviro	LC onmental, & Safety Ser	30909	5,373.04
		YORKE ENGINEERING LL	C \$	5,373.04
ACH	THE SOLIS GROUP RW15003.05-9/22 Pro EN17043/EN17110-9/2		9497 9614	1,484.00 1,500.00
		THE SOLIS GROUP	\$	2,984.00
ACH	RBC RESOURCES Professional Service	es 08/22	46	3,332.00
		RBC RESOURCES	\$	3,332.00
ACH	US ENVIRONMENTAL PR WIFIA Loan N20111CA WIFIA Loan 18124CA-	OTECTION AG -FEE02 Servicing Fee- FEE02 Servicing Fee-2	N20111CA-FEE0 N18124CA-FEE0	17,300.00 17,300.00
		US ENVIRONMENTAL PROT	rection ag\$	34,600.00
ACH	STAPLES CONTRACT & Keyboards Seat Cushion Seat Cushion Desk Pad Sparkling Water Pencils, Lead, Expo M	COMMERCIAL arkers,Planners,Noteb	3521089125 3521089126 3521089127 3521089129 3521089132 3521089133	71.09 42.55 42.55 54.37 193.12 296.68
		STAPLES CONTRACT & CO	OMMERCIAL \$	700.36
ACH	INLAND EMPIRE WINDU Pressure Regulators Flexhoses		042636 02 042746 01	4,715.94 68.25
		INLAND EMPIRE WINDUST	TRIAL CO \$	4,784.19
ACH	DIGITAL ASSURANCE C Annual Deficiency R		60568	2,500.00
		DIGITAL ASSURANCE CER	RTIFICATIO\$	2,500.00

Report For 11	: ZFIR TREASURER ./01/2022 ~ 11/30/202	Inland Empire Utilit 22 Treasurer Report	ies Agency	Page 9 Date 12/19/2022
Check	Payee / Description	1		Amount
	Pump Operator Train	ning	5339	19,362.78
		FLOWSERVE US INC	\$	19,362.78
ACH	INFINITE CONTROL SY October 2022 Monthl	STEMS INC Ly Maintenance Service	5260	2,960.00
		INFINITE CONTROL SYS	TEMS INC \$	2,960.00
ACH	SKILL SURVEY INC Reference check Pr	re-Hire	2022-37197	7,000.00
		SKILL SURVEY INC	\$	7,000.00
ACH	BIG O FLOORING 9/7 Epoxy Installat	ion Svcs	20221012	40,660.00
		BIG O FLOORING	\$	40,660.00
ACH	KINGDOM CALIBRATION OXYGEN REPLACEMENT		1249	850.48
		KINGDOM CALIBRATIONS	INC \$	850.48
ACH	SHELL ENERGY NORTH RP1/RP2/RP5/CCWRP-9	AMERICA LP /1-9/30 Power Usage	202209	433,137.61
		SHELL ENERGY NORTH A	MERICA LP \$	433,137.61
ACH	IEUA EMPLOYEES' ASS P/R 22 11/4/22 Empl		HR 0109200	177.00
		IEUA EMPLOYEES' ASSO	CIATION \$	177.00
ACH	IEUA SUPERVISORS UN P/R 22 11/4/22 Empl		HR 0109200	345.00
		IEUA SUPERVISORS UNIC	ON ASSOCIA\$	345.00
ACH	IEUA GENERAL EMPLOY P/R 22 11/4/22 Empl		HR 0109200	969.10
		IEUA GENERAL EMPLOYE	ES ASSOCIA\$	969.10
ACH	INLAND EMPIRE UNITE P/R 22 11/4/22 Empl		HR 0109200	21.00
		INLAND EMPIRE UNITED	WAY \$	21.00
ACH	IEUA PROFESSIONAL E P/R 22 11/4/22 Empl		HR 0109200	648.00
		IEUA PROFESSIONAL EM	PLOYEES AS\$	648.00
ACH	WEX HEALTH INC P/R 22 11/4/22 Cafe	teria Plan	HR 0109200	4,358.95
		WEX HEALTH INC	\$	4,358.95

Report For 11	: ZFIR_TREASURER /01/2022 ~ 11/30/202	Inland Empire Utilit 2 Treasurer Report	ies Agency	Page 10 Date 12/19/2022
Check	Payee / Description	l		Amount
ACH	CITY EMPLOYEES ASSO P/R 22 11/4/22 Empl	oyee Ded		
		CITY EMPLOYEES ASSOC	TATES \$	352.50
ACH	GARCIA, CHRISTOPHER Garcia, C-ExpRet-10/	4-10/6 WSI22 Conferen	10/4-6 WSI22	457.84
		GARCIA, CHRISTOPHER	\$	457.84
ACH	CHARLES P CROWLEY C Gas Mastrrr Non-Vac	O uum Liquid Feed	30190	16,013.14
		CHARLES P CROWLEY CO	\$	16,013.14
ACH	COUNTY SANITATION D 22/23-4th QTR Wstwt	ISTRICTS OF r Trtmnt Surchg Adjus	1881662 22/23	173,645.79
		COUNTY SANITATION DI	STRICTS OF\$	173,645.79
ACH	HOME DEPOT CREDIT S CCWRF Ops Fiskars 2 GWR door stop CCWRF Ops 10x10 can CCWRF Ops Fiskars 2 CCWRF Ops 10x10 can	9" Bypass lopper opy 9" Bypass lopper	9112145 7900279 1903489 7900082 7902938	24.76- 7.69- 48.46- 24.76 187.46
		HOME DEPOT CREDIT SE	RVICES \$	131.31
ACH	Absorb Boom Flanges, Wshld Clnr	n - Inv#9484594412 Return - Inv#9424801 er Boot,Ear Muffs,Plu	9475032745 9444634290	74.61- 377.84 1,155.99- 2,522.98
		GRAINGER INC	\$	1,670.22
ACH	FLUID COMPONENTS IN Flowmeter Inspection		1148176	2,282.26
		FLUID COMPONENTS INT	ERNATIONAL\$	2,282.26
ACH	KONICA MINOLTA 8/22 Lease Copiers		40529167	258.61
		KONICA MINOLTA	\$	258.61
ACH	TRI STATE ENVIRONMENT UST Inspection China		14721	150.00
		TRI STATE ENVIRONMENT	ral \$	150.00
ACH	CAROLLO ENGINEERS EN17043/EN17110/EN19 EN17043/EN17110/EN19 EN22044-9/22 Prof Sv	9010-8/22 Prof Svcs	FB26518 FB27355 FB28875	18,589.58 24,393.60 288,539.19
		CAROLLO ENGINEERS	\$	331,522.37

Dames			Dane 44
For 11	: ZFIR TREASURER Inland Empire Utili /01/2022 ~ 11/30/2022 Treasurer Report	cies agency	Page 11 Date 12/19/2022
Check	Payee / Description		Amount
ACH	POWER SYSTEMS SERVICES INC CDA 12 KV Switchgear Preventative Maint POWER SYSTEMS SERVI		5,680.00 5,680.00
ACH	RESOURCE TRENDS INC GM Conference on Climate Change - Phase	688	2,500.00
	RESOURCE TRENDS INC	\$	2,500.00
ACH	SCHNEIDER ELECTRIC SYSTEMS USA Repair FMB04 SCHNEIDER ELECTRIC	94527030	2,522.76 2,522.76
7 (1)		DIDIEMO COAD	2,522.76
ACH	INLAND EMPIRE REGIONAL RP1-9/22 Biosolids Transport TO IERCA	90032658	209,221.08
	INLAND EMPIRE REGIO	NAL \$	209,221.08
ACH	SHI INTERNATIONAL CORP 12/22-12/23 Tennable Scanner Subscripti	o B15976624	35,039.88
	SHI INTERNATIONAL C	ORP \$	35,039.88
ACH	GOVERNMENTJOBS.COM INC 8/22-8/23 Subscription Fee	INV-21138	9,444.92
	GOVERNMENTJOBS.COM	INC \$	9,444.92
ACH	ROGERS, PETER J 9/1/22 Policy Cmmtt Fee-Rogers,P 10/6/22 Policy Cmmtt Fee-Rogers,P	RPC-9/1/22 RPC-10/6/22	100.00 100.00
	ROGERS, PETER J	\$	200.00
ACH	REED, RANDALL J 11/3/22 Policy Cmmtt Fee-Reed,R 10/6/22 Policy Cmmtt Fee-Reed,R 9/1/22 Policy Cmmtt Fee-Reed,R	RPC-11/3/22 RPC-10/6/22 RPC-9/1/22	100.00 100.00 100.00
	REED, RANDALL J	\$	300.00
ACH	ULLOA, EUNICE M 11/3/22 Policy Cmmtt Fee-Ulloa,E 10/6/22 Policy Cmmtt Fee-Ulloa,E 9/1/22 Policy Cmmtt Fee-Ulloa,E	RPC-11/3/22 RPC-10/6/22 RPC-9/1/22	100.00 100.00 100.00
	ULLOA, EUNICE M	\$	300.00
ACH	DORST-PORADA, DEBRA 11/3/22 Policy Cmmtt Fee-Dorst-Porada,D 9/1/22 Policy Cmmtt Fee-Dorst-Porada,D 10/6/22 Policy Cmmtt Fee-Dorst-Porada,D	RPC-11/3/22 RPC-9/1/22 RPC-10/6/22	100.00 100.00 100.00
	DORST-PORADA, DEBRA	\$	300.00
ACH	BENNETT, ARTHUR E 11/3/22 Policy Cmmtt Fee-Bennett,A	RPC-11/3/22	100.00

Check	Payee / Description	1		Amou
		BENNETT, ARTHUR E	\$	100.0
7.011		TOTAL A GOOGTAM		
ACH	ENVIRONMENTAL SCIEN D202000275.10- 9/22		178663	2,055.8
		ENVIRONMENTAL SCIEN	CE ASSOCIAT\$	2,055.8
ACH	CALIFORNIA WATER TE	CHNOLOGIES		
	PhilLS-18,663.12 Lk		42529	8,914.6
	PhilLS-17,437.68 Lb		42748	8,329.3
	PhilLS-18,212.48 Lk		42683	8,699.4
	PhilLS-17,077.72 Lb		42601	8,157.3
	PhilLS-18,816.96 Lb	s Ferric Chloride	42565	8,988.1
	PhilLS-17,346.00 Lb		42479	5,846.4
	PhilLS-18,072.88 Lb		42390	
				6,091.4
	PhilLS-17,304.00 Lb		42543	8,265.4
	PhilLS-19010.64 Lbs	Ferric Chloride	42644	9,080.6
		CALIFORNIA WATER TEC	CHNOLOGIES \$	72,373.0
ACH	SCP SCIENCE			
	DigiTUBEs 15ml		IN0000333559	209.7
		SCP SCIENCE	\$	209.7
ACH	U S BANK - PAYMENT	DITIC		
1011	107432 PMC ENGINEER		2200124765	5,287.0
	105213 BAVCO	11.0 111.0	2200121703	496.7
	107432 PMC ENGINEER	TNC IIC	2200123103	2,557.8
	105213 BAVCO	ING DEC	2200124870	2,309.4
	104896 WESTERN WATE	D MODIZO CLIDDI V CO	2200124070	
				3,852.1
	100951 POLYDYNE INC		2200125101	40,812.2
	107522 LINDSAY ENGI		2200125104	495.4
	100319 MISSION REPR	OGRAPHICS	2200124869	405.6
		U S BANK - PAYMENT F	PLUS \$	56,216.6
\CH	DORGAN LEGAL SERVIC			
	7/22 & 8/22 General	Labor Advice	651	13,838.58
	7/22 & 8/22 General	Labor Advice	644	15,854.93
		האספיים ביים ביים ביים ביים ביים ביים ביים	ל מוד מי	20 (02 4
		DORGAN LEGAL SERVICE	S LLP \$	29,693.49
.CH	GARRATT CALLAHAN COL		1010570	E06 04
	RP2-9/22 Water Trea		1212570	506.00
	RP1-9/22 Water Trea	cment program	1212782	605.13
		GARRATT CALLAHAN COM	IPANY \$	1,111.13
CH	COTHRAN JR, PHILLIP			
	11/3/22 Policy Cmmt	t Fee-Cothran,P	RPC-11/3/22	100.00
	10/6/22 Policy Cmmt	t Fee-Cothran,P	RPC-10/6/22	100.00
	9/1/22 Policy Cmmtt		RPC-9/1/22	100.00
		COTHRAN JR, PHILLIP	WAYNE \$	300.00
.CH	WOOD ENVIRONMENT & :	TATED A COMOTICAT		

Report For 11	: ZFIR TREASURER Inland Empire Utilit /01/2022 ~ 11/30/2022 Treasurer Report	ies Agency	Page 13 Date 12/19/202
Check	Payee / Description		Amoun
	WOOD ENVIRONMENT & I	NFRASTRUCT\$	20,286.00
ACH	STAPLES CONTRACT & COMMERCIAL Mice	3520608793	126.05
	STAPLES CONTRACT & C	OMMERCIAL \$	126.05
ACH	FLEETISTICS 10/22 Geotab Solar Asset Tracker	102469	2,873.46
	FLEETISTICS	\$	2,873.46
ACH	CONSTRUCTION TESTING AND RW15003.06-7/22 Soil Technician RW15003.05-7/22 Concrete Field Technicia RW15003.05-8/22 Reinforced Concrete Insp RW15003.06-8/22 Soil Technician EN11039-9/22 Concrete Field Technician RW15003.06-9/22 Soil Technician EN22054.01-8/22 Soil Technician EN11039-8/22 Soil Technician		6,247.00 1,309.00 900.00 3,440.00 2,542.00 6,950.00 2,980.00 3,640.00
	CONSTRUCTION TESTING	AND \$	28,008.00
ACH	CASAMAR GROUP LLC EN19001/EN19006-9/22 Prof Svcs	13225	13,250.46
	CASAMAR GROUP LLC	\$	13,250.46
ACH	DUTREY, JAVIER J 9/1/22 Policy Cmmtt Fee-Dutrey,J 11/3/22 Policy Cmmtt Fee-Dutrey,J	RPC-9/1/22 RPC-11/3/22	100.00
	DUTREY, JAVIER J	\$	200.00
ACH	VELTO, BILL 11/3/22 Policy Cmmtt Fee-Velto,B 9/1/22 Policy Cmmtt Fee-Velto,B 10/6/22 Policy Cmmtt Fee-Velto,B	RPC-11/3/22 RPC-9/1/22 RPC-10/6/22	100.00 100.00 100.00
	VELTO, BILL	\$	300.00
ACH	CONTINENTAL DISC CORPORATION I Disc Inserts	CD10018793	3,593.25
	CONTINENTAL DISC COR	PORATION I\$	3,593.25
	SO CALIF EDISON Trnr3&4-9/28-10/27 916 Archibald Ave SnSvnRW-9/23-10/24 6000 Cherry Ave 930RsvrPrjct-9/22-10/23 2950 Galloping H 8thStBsn-9/27-10/26 1180 8th St CCWRP/TP/RWPS-9/27-10/26 14950 Telephone 1630WPmpStn-9/27-10/26 1530 6th St	8000035339 10	135.86
	SO CALIF EDISON	\$	90,476.96
ACH	LONG, ROCKWELL DEE		

Report	: ZFIR_TREASURER ./01/2022 ~ 11/30/202	Inland Empire Utilit	ies Agency	Page 14 Date 12/19/2022
	Payee / Description			Amount
	Reim-Conseco Fair F	 und File # 3-11578-Re	CONSECO 3-115	50.00
		LONG, ROCKWELL DEE	\$	50.00
ACH	HOBBS, GARY B	HONG, NOCKWELL DEL	۲	30.00
ACI		und File # 3-11578-Re	CONSECO 3-115	50.00
		HOBBS, GARY B	\$	50.00
ACH	WESTERN DENTAL PLAN			
	11/22 Agency Dental		11/22	2,037.08
		WESTERN DENTAL PLAN	\$	2,037.08
ACH	COLONIAL LIFE & ACC 11/22 Disability, Ca	IDENT INSUR ncer,Universal/Term L	7274194110182	229.57
		COLONIAL LIFE & ACCI	DENT INSUR\$	229.57
ACH	BENEFIT COORDINATOR 11/22 Agency Dental		в073Н0	20,286.00
		BENEFIT COORDINATORS	CORPORATI\$	20,286.00
ACH	LEGALSHIELD 10/22 Employee Prepa	aid Legal Services	10/22	179.40
		LEGALSHIELD	\$	179.40
ACH	LEE, SYLVIE Reim-CBP Work Group	Lunch-Luna Grill 11/	LUNAGRILL CBP	123.54
		LEE, SYLVIE	\$	123.54
ACH	FLORIO, JONATHAN D Reim-New Hire Lunch	-JF,MC,TP	REIM LUCILLE	72.52
		FLORIO, JONATHAN D	\$	72.52
ACH	HOLGUIN, GABRIEL Reim-Water f/Staff 1	Prfrmng Scndry Clrfr	REIM RLPH 231	14.48
		HOLGUIN, GABRIEL	\$	14.48
ACH	RITZINGER, BRENT Reim-Home Depot Purc	chase Inv# 1033096	REIM HD 10330	54.88
		RITZINGER, BRENT	\$	54.88
ACH	NANGIA, SAPNA Reim-Internal Audit	Awareness Month & Wo	REIM CKREQ# 2	153.53
		NANGIA, SAPNA	\$	153.53
ACH	MUNOZ, HENRY EdReim-Frshmn Cmpst,	Rcl/Ethnc Grps	ENGL101/HIST1	322.00
		MUNOZ, HENRY	\$	322.00

Report For 11	: ZFIR_TREASURER Inland Empire Utilit /01/2022 ~ 11/30/2022 Treasurer Report	cies Agency	Page 15 Date 12/19/2022
Check	Payee / Description		Amount
ACH	HARRINGTON INDUSTRIAL PLASTICS Pipe, Adapter, Cap Seal Kit, Screen, Lock Nut, Strainer Ball Valve, Coupling RP1-Gaskets Gauges Union, Bushing, Tube, Bushing Adapter, Bushing, Union, Elbow	012M1177 012M1175 012M1176 012M1011 012M1133 012M1134 012M1136	738.91 330.23 2,041.99 74.88 554.56 1,629.94 159.80
	HARRINGTON INDUSTRIA	L PLASTICS\$	5,530.31
ACH	HOME DEPOT CREDIT SERVICES Tools for E&I Tech GWR door stop CCWRF Ops 10x10 canopy RP-2 MM Materials RP-1 E&I Fish Tape RP-1 Ops Pond Pump CCWRF MM Canopy CCWRF MM Squeegee CCWRF MM Refrigerato CCWRF MM Lockng Wand CCWRF MM Pool Shock CCWRF MM Materials WHSE Bucket w/Lid WHSE Bug Spray WHSE Pnt Lubricant	3624372 7970882 7902941 8613866 5090287 1286711 7901806 6900174 3904542 1160215 2184576 2905192 2158946 3904941 3311921	1,804.42 7.69 139.00- 431.34 91.56 416.99 139.00 150.69 321.10 83.85 38.08 366.88 51.50 182.53 77.32
	HOME DEPOT CREDIT SE	RVICES \$	4,023.95
ACH	ROYAL INDUSTRIAL SOLUTIONS Fuse Controller Relay, Analog, Cables, Switch Conduit Body Padlock, Heater, 2P TGL Man Connector Emergency Light Fan	6441-1071910 6441-1068468 6441-1071298 6441-1069950 6441-1067419 6441-1071334 6441-1055313	528.21 225.91 1,176.48 473.29 1,493.92 149.77
	ROYAL INDUSTRIAL SOL	UTIONS \$	5,370.21
ACH	PETE'S ROAD SERVICE Replaced Tires f/Veh 2001 Replaced Tires f/Vehs 1804 & 1807 Replaced Tires f/Veh 1817 PETE'S ROAD SERVICE	628510-00 628513-00 626396-00	1,471.39 232.09 1,263.55 2,967.03
		¥	2,307.03
	GRAINGER INC Valves, Lubricant, Paint Roller Covers, Pai Sunscreens Adapters, Couplings, Crew Pins Garden Hoses Extension Cords Grease Gun, Windshield Wash, Ear Muffs, Gar Rubber Boot, Cable Tie, Leather Gloves, Pre Pallets Slip Hooks	9340624742 9494191639 9484594420 9483989480 9484594412	901.24 79.60 465.44 343.13 35.82 1,585.01 812.18 1,004.99 49.43

Report For 11	: ZFIR_TREASURER ./01/2022 ~ 11/30/202	Inland Empire Utilit 2 Treasurer Report	ies Agency	Page 16 Date 12/19/2022
Check	Payee / Description			Amount
	Danger Tag Industrial Air Clea Spray Bottle,Adapte	ner r,Door Sealant,Eltrcl	9484407136 9490264067 9489204306	507.29 6,423.17 678.33
		GRAINGER INC	\$	12,885.63
ACH	TG SCIENTIFIC GLASS Glass Rods	FABRICATIO	19950	166.15
		TG SCIENTIFIC GLASS	FABRICATIO\$	166.15
ACH	MARCAB COMPANY INC Iron Sponge Glass To	ube	9191	200.94
		MARCAB COMPANY INC	\$	200.94
ACH	DELL MARKETING L P Quad Port Interface	Cards, Dual Port Adap	10620724677	1,311.32
		DELL MARKETING L P	\$	1,311.32
ACH	O RINGS & THINGS O-Rings, Tees Parker Super Lube RP1-Wiper, Buna, Pisto	on Seal O RINGS & THINGS	129558 129521 129442	86.52 357.35 63.97 507.84
ACH	ACCUSTANDARD INC	O KIIIGO & IIIIIGO	٣	307.01
ACII		e/Neutral Mix,Benzidi	966336	1,155.39
		ACCUSTANDARD INC	\$	1,155.39
ACH	CAROLLO ENGINEERS EN11039-9/22 Prof Sv	7CS	FB28819	22,766.00
		CAROLLO ENGINEERS	\$	22,766.00
ACH	Power Connector Sock Tubing, Pipe Fittings V-Belts Ceiling Lights, Cable	656745 C,Gloves,Bowl,Shim Sects S,Stud Anchor,Screws es,Adapters ak,Connector,Screw,Wa	74810341 74746687 87174964 87193288	81.78- 530.93 74.67 121.52- 938.01 275.18 389.26 65.99 264.69 1,034.00 520.29
		MCMASTER-CARR SUPPLY	co \$	3,889.72
ACH	RED WING SHOE STORE Emp Safety Shoe Purc Emp Safety Shoe Purc Emp Safety Shoe Purc Emp Safety Shoe Purc	:hase(s) :hase(s) :hase(s)	133-1-177171 192-1-132777 192-1-131631 314-1-16903 133-1-176390	225.00 151.69 218.18

For 11	:: ZFIR_TREASURER _/01/2022 ~ 11/30/202:	Inland Empire Utilit 2 Treasurer Report		Page 1 Date 12/1	
Check	Payee / Description				Amoun
	Emp Safety Shoe Pure Emp Safety Shoe Pure	chase(s) chase(s)	133-2-64838 133-2-64839		L98.79 208.49
		RED WING SHOE STORE	\$	1,4	152.15
ACH	TELEDYNE ISCO Pump Tubing & Assemb	oly	S020562800	3,5	52.20
		TELEDYNE ISCO	\$	3,5	52.20
ACH	TOM DODSON & ASSOCIA 4600002931 9/22 Prof 4600002931 8/22 Prof 460002931 9/22 Prof	f Svcs 5 Svcs	IE353 22-8 IE-361-3 IE-363-1	2,3	157.50 368.13
		TOM DODSON & ASSOCIA	res \$	3,6	25.63
ACH	ASSOC SAN BERNARDING 10/17 Membership Mtg 10/17 Membership Mtg	g-Garzaro,Denise	10/17 MTG - D 10/17 MTG - J		35.00 35.00
		ASSOC SAN BERNARDINO	CNTY SPEC\$		70.00
ACH	JPR SYSTEMS INC Antenna, Cable, Mounti	ng Plate	31607	9	90.02
		JPR SYSTEMS INC	\$	9	90.02
ACH	CASC ENGINEERING AND RW15003.6-8/22 Prof EN21057-9/22 Prof Sv	Svcs	0047172 0047336		11.45 12.50
		CASC ENGINEERING AND	CONSULTINS	18,3	23.95
ACH	PONTON INDUSTRIES IN Dwyer Pressure Switch		25219-47916	3	89.34
		PONTON INDUSTRIES INC	C \$	3	89.34
ACH	INLAND EMPIRE REGION RP2-9/22 Biosolids T	AL 'ransport TO IERCA	90032659	143,8	00.70
		INLAND EMPIRE REGIONA	AL \$	143,8	00.70
ACH	PARSONS WATER & INFR EN19001/EN19006-8/27		2210A319	379,0	51.69
		PARSONS WATER & INFRA	ASTRUCTURE\$	379,0	51.69
ACH	TRUSSELL TECHNOLOGIE Trichloropropane Inv Trichloropropane Inv Trichloropropane Inv	estigation 9/22	0000008699 0000008627 0000008584	2,4	65.00 00.00 43.75
		TRUSSELL TECHNOLOGIES	S INC \$	8,8	08.75
ACH	SHI INTERNATIONAL CO SMARTnet Extended Se		B16011927	24,6	65.54

For 11	: ZFIR TREASURER Inland Empire Utilit /01/2022 ~ 11/30/2022 Treasurer Report	ragericy	Page 18 Date 12/19/202
Check	Payee / Description		Amoun
	SHI INTERNATIONAL CO	DRP \$	24,665.54
ACH	STANTEC CONSULTING INC EN21045-8/29-9/23 Prof Svcs STANTEC CONSULTING I	1995097	19,832.75 19,832.75
ACH	GOVERNMENTJOBS.COM INC Insight subscription 8/4/22-8/3/23	INV-27973	10,802.92
	GOVERNMENTJOBS.COM I	INC \$	10,802.92
ACH	RSD Relay Kit, Capacitor, Heat Shrink Tubing, C Fuses, Compressor Leads Temperature Control Remote RSD	55378371-00 55377818-00 55377819-00	98.11 56.11 609.03 763.25
ACH	OLIN CORP RP5-4,828 Gals Sodium Hypochlorite TP1-4,768 Gals Sodium Hypochlorite TP1-4,884 Gals Sodium Hypochlorite TP1-4,758 Gals Sodium Hypochlorite CCWRP-4,958 Sodium Hypochlorite TP1-4,892 Gals Sodium Hypochlorite RP5-4,834 Gals Sodium Hypochlorite TP1-4,936 Gals Sodium Hypochlorite CCWRP-4,914 Gals Sodium Hypochlorite TP1-4,784 Gals Sodium Hypochlorite RP5-4,864 Gals Sodium Hypochlorite RP5-4,652 Gals Sodium Hypochlorite TP1-4,712 Gals Sodium Hypochlorite TP1-4,712 Gals Sodium Hypochlorite RP5-4,838 Gals Sodium Hypochlorite RP5-4,838 Gals Sodium Hypochlorite CCWRP-4,778 Gals Sodium Hypochlorite CCWRP-4,584 Gals Sodium Hypochlorite TP1-4,798 Gals Sodium Hypochlorite TP1-4,900 Gals Sodium Hypochlorite TP1-4,962 Gals Sodium Hypochlorite TP1-4,962 Gals Sodium Hypochlorite TP1-4,962 Gals Sodium Hypochlorite TP1-4,963 Gals Sodium Hypochlorite TP1-4,964 Gals Sodium Hypochlorite TP1-4,900 Gals Sodium Hypochlorite TP1-4,848 Gals Sodium Hypochlorite TP1-4,848 Gals Sodium Hypochlorite TP1-4,848 Gals Sodium Hypochlorite TP1-4,744 Gals Sodium Hypochlorite TP1-4,744 Gals Sodium Hypochlorite TP1-4,744 Gals Sodium Hypochlorite TP1-4,744 Gals Sodium Hypochlorite TP1-4,864 Gals Sodium Hypochlorite	900191559 3000153862 900197639 3000153861 3000129405 3000153657 3000154171 3000147311 900192460 3000154172 900192461 3000153417 3000153417 3000154703 3000154703 3000154703 3000152249 3000131959 3000118877 3000157295 900196137 3000156776 3000156327 900195377 900195377 900195378 3000152862 3000153416	8,009.43 8,386.69 8,102.33 8,369.10 4,556.17 8,115.60 8,019.38 4,535.95 8,152.09 8,414.83 8,069.15 8,182.65 8,006.11 8,288.19 4,445.89 8,026.01 4,672.66 4,482.94 4,673.25 8,178.64 8,231.73 8,376.13 8,376.13 8,128.87 8,012.74 8,042.61 8,344.48 8,069.15
ACH	INDUSTRIAL RUBBER & SUPPLY INC Green PVC Suction Hose	55428	484.70
	INDUSTRIAL RUBBER &	SUPPLY INC\$	484.70
ACH	ALTA FOODCRAFT RP1-Coffee, Sweetener, Sugar, Tea, Stirrers	12250899	429.42
	ALTA FOODCRAFT	\$	429.42

Report For 11	: ZFIR TREASURER Inland Empire Utilit ./01/2022 ~ 11/30/2022 Treasurer Report	ies Agency	Page 19 Date 12/19/2022
Check	Payee / Description		Amount
ACH	KIM'S MASTER AUTO REPAIR Service install step Replace Transducer KIM'S MASTER AUTO RE	043442 043443 PAIR \$	416.99 169.38 586.37
ACH	Watchdog Dessicant Breathers	P64139 P64118 P64117 209335 P64135 P64134	35.00 490.00 175.00 736.21 175.00 84.00
	TRICO CORPORATION	\$	1,695.21
ACH	CCWRP-17,235.26 Lbs Ferric Chloride RP2-18,210.20 Lbs Ferric Chloride	42780 42879 42869 42831 42832	8,319.76 8,691.47 8,232.64 8,698.33 8,219.59
	CALIFORNIA WATER TEC	HNOLOGIES \$	42,161.79
ACH	V3IT CONSULTING INC SAP Basis Support for October 2022		
	V3IT CONSULTING INC	\$	6,184.00
ACH	TECHNICAL SYSTEMS INC EN18006-9/18-10/15 Prof Svcs	7954-001	2,550.00
	TECHNICAL SYSTEMS INC	C \$	2,550.00
ACH	JUAN F ZAMORA WU23009-10/1/22 Irrigation Sys & Wtr Cap WU23009-10/1/22 The Basics Landscape Cla WU23009-9/17/22 The Basics Landscape Cla	10/01/22	550.00 550.00 550.00
	JUAN F ZAMORA	\$	1,650.00
ACH	MANAGED MOBILE INC BIT Safety Inspection f/Veh 9216 Repair Parts/Labor f/Veh 0710 Repair Parts/Labor f/Veh 1708 Repair Parts/Labor f/Veh 1918 Repair Parts/Labor f/Veh 1501 Repair Parts/Labor f/Veh 0713 Repair Parts/Labor f/Veh 0501 Repair Parts/Labor f/Veh 1819 Repair Parts/Labor f/Veh 1916 Repair Parts/Labor f/Veh 1916 Repair Parts/Labor f/Veh 1814 Repair Parts/Labor f/Veh 1816 Repair Parts/Labor f/Veh 1601 Repair Parts/Labor f/Veh 1911 Repair Parts/Labor f/Veh 1911 Repair Parts/Labor f/Veh 1914 Repair Parts/Labor f/Veh 1910	IN00-0253115 IN00-0253488 IN00-0253489 IN00-0253494 IN00-0253496 IN00-0253373 IN00-0253585 IN00-0253375 IN00-0253608 IN00-0253607 IN00-0253607 IN00-0253606 IN00-0253604 IN00-0253512	565.54 639.10 608.46 437.68 472.05 659.81 483.38 778.62 480.10 646.57 534.02 449.77

Report For 11	: ZFIR TREASURER /01/2022 ~ 11/30/2022	Inland Empire Utilit Treasurer Report	ies Agency	Page Date	20 12/19/2022
	Payee / Description	-			Amount
	Repair Parts/Labor f Repair Parts/Labor f	/Veh 0419 /Veh 1709 /Veh 0606 /Veh 1907 /Veh 0713 /Veh 9902 /Veh 0205 /Veh 1505 /Veh 1818 /Veh 0811 n f/Veh 0700	IN00-0253513 IN00-0253508 IN00-0253506 IN00-0253503 IN00-0253501 IN00-0253420 IN00-0253586 IN00-0253588 IN00-0253589 IN00-0253590 IN00-0253419 IN00-0253114 IN00-0253116		450.56 445.63 479.23 580.76 440.08 215.40 397.56 546.04 414.17 629.56 215.40 862.90 790.56
		MANAGED MOBILE INC	\$		14,971.71
ACH	SCP SCIENCE Digitubes		IN0000334583		155.53
		SCP SCIENCE	\$		155.53
ACH	YORKE ENGINEERING LLO Air Quality, Environme	ental & Safety Servi			597.50
		YORKE ENGINEERING LLO	\$ 		597.50
ACH	AMAZON BUSINESS Backpack Whiteboards Flask Mug Return-Invi	#RFH-PK7J-V9VW k Mugs AMAZON BUSINESS	1VDY-L4QV-GG4 1J3Y-CVVL-KKP 16PL-NTL4-J16 1RFH-PK7J-V9V		56.13 943.50 17.26- 47.38 1,029.75
ACH	TRANSENE COMPANY INC				
	Buffer Solution		211527		485.82
		TRANSENE COMPANY INC	\$		485.82
ACH	PRO-CRAFT CONSTRUCTION Professional Services Professional Services Professional Services	s 09/30 FIX SINK CL s 08/17/22 Plumbin	22097-2		338.24 1,483.84 1,509.25
	I	PRO-CRAFT CONSTRUCTIO	ON INC \$		3,331.33
ACH	MEANS CONSULTING LLC PL19002-10/2022 Prof	Svcs	IE-5651		1,755.00
	Ŋ	MEANS CONSULTING LLC	\$		1,755.00
	LONE STAR BLOWER INC Aeration Blower Repai	ir	PS-INV106719		10,514.77
	I	LONE STAR BLOWER INC	\$		10,514.77
ACH	TRAJAN SCIENTIFIC AME Syringe		10077577		216.55

	: ZFIR_TREASURER /01/2022 ~ 11/30/202		ties Agency	Page 21 Date 12/19/202:
Check	Payee / Description			Amoun
		TRAJAN SCIENTIFIC A	MERICAS INC\$	216.55
ACH	QUINCY COMPRESSOR L RP1-Replaced 3 Hose		683545 LC \$	2,913.02 2,913.02
ACH	WOOD ENVIRONMENT & EE&CM-7/30/22-8/26/	INFRASTRUCT 22 Project/Admin Sta	f S49835675	22,080.00
		WOOD ENVIRONMENT & :	INFRASTRUCT\$	22,080.00
ACH	STAPLES CONTRACT & Batteries, Index Care Pens Binders Foot Rest Binders Binders, Notebooks, Ta	ds,Plates,Cups	3521783364 3519548943 3521783368 3521783370 3521783366 3521783353	235.79 159.79 433.12 63.56 539.92 260.93
		STAPLES CONTRACT & C	COMMERCIAL \$	1,693.11
ACH	INLAND EMPIRE WINDU Bushings,Nipples Nipples,Plugs	STRIAL CO INLAND EMPIRE WINDUS	042987 01 042309 01 STRIAL CO \$	651.12 639.14 1,290.26
ACH	LIBERTY LANDSCAPING Repair Broken Main I Replace Vale		112019 112095	434.07 1,338.43
		LIBERTY LANDSCAPING	INC \$	1,772.50
ACH	RADAR ENVIRONMENTAL October 2022 Monthly		1855	210.00
		RADAR ENVIRONMENTAL	INC \$	210.00
ACH	HILLMANN CONSULTING FM22002 Hillman Cons		96929	1,960.00
		HILLMANN CONSULTING	LLC \$	1,960.00
ACH	ESKER INC 12/1/22-5/31/23 Mont	thly Fee	460229713	11,934.00
		ESKER INC	\$	11,934.00
ACH	IEUA EMPLOYEES' ASSO P/R DIR 11 11/10/22		HR 0109300	12.00
		IEUA EMPLOYEES' ASSO	CIATION \$	12.00
ACH	CAMPBELL, CONNIE Campbell,C CkReq# 28	395 7/10 Office Suppl	CKREQ# 2895 7	146.98
		CAMPBELL, CONNIE	\$	146.98

c1- 1	A_ B	2 Treasurer Report		12/19/202
Check	Payee / Description	l 		 Amoun
ACH	WONG, RAELEN Wong,R 11/1-11/3 Ca	lpers Forum 2022	WONG,R 11/8/2	 113.64
		WONG, RAELEN	\$	113.64
ACH	HOME DEPOT CREDIT S GWR HEAVY DUTY UTIL Carbide universal f GWR TWISTED MAISON GWR 7" STR JAW LKNG GWR PEAK AMP JUMP S HQ Order Home Depot Misc Too	ITY BLADES it extr LINE PLR W/RUB GRP	4024784 3080511 1025095 523640 5530062 8973892 4613244	 88.82 50.33 14.45 34.38 342.65 895.70 88.23
ACH	GRAINGER INC		7	 1,511.50
АСП		e Nozzles,Batteries	9442367729	 450.46
		GRAINGER INC	\$	450.46
ACH	AMERICAN COMPRESSOR Separators	co	220866-P	530.93
		AMERICAN COMPRESSOR	co \$	 530.93
ACH	KVAC ENVIRONMENTAL Vacuum Tankers	SERVICES IN	KV2205536	1,492.80
		KVAC ENVIRONMENTAL S	ERVICES IN\$	 1,492.80
ACH	GOVERNMENTJOBS.COM HRBnfs-8/22-8/23 Ne	INC w Hire Export,Onboard	INV-23954	9,885.19
		GOVERNMENTJOBS.COM I	NC \$	 9,885.19
ACH	ALLIANT INSURANCE S 7/1/21-7/1/22 Exces	ERVICES INC s Workers Compensatio	2091128	42.00
		ALLIANT INSURANCE SE	RVICES INC\$	 42.00
ACH	CARRIER CORPORATION 2 Year Pm Agreement	for 7 Locations	90220327	13,700.00
		CARRIER CORPORATION	\$	 13,700.00
ACH	DAVID WHEELER'S PES' HQA&B-10/13 Squirre HQ-10/13 Monthly Rod CCWRF-10/22 Rodent (CCWRF-10/22 Rodent (HQ-10/13 Monthly Rod	l Control Svcs dent Refill Control Svcs Control Svcs	64040 64041 64044 64045 64111	585.00 738.00 1,130.00 1,032.00 1,565.00
		DAVID WHEELER'S PEST	CONTROL I\$	 5,050.00
ACH	D & H WATER SYSTEMS Pumps	INC	12022-1320	7,780.01
		D & H WATER SYSTEMS	INC \$	 7,780.01

Report	Report: ZFIR TREASURER Inland Empire Utilities Agency For 11/01/2022 ~ 11/30/2022 Treasurer Report				
-	Payee / Description	-		Date 12/19/202 Amoun	
ACH	MANAGED MOBILE INC Repair Parts/Labor Repair Parts/Labor Repair Parts/Labor Repair Parts/Labor Repair Parts/Labor Repair Parts/Labor Repair Parts/Labor Repair Parts/Labor	F/Veh 1802 F/Veh 1800 F/Veh 0417 F/Veh 1821 F/Veh 1811 f/Veh 1812 f/Veh 1806	IN00-0253603 IN00-0253602 IN00-0253601 IN00-0253600 IN00-0253597 IN00-0253596 IN00-0253595	453.23 479.14 479.86 568.76 453.23 413.55 429.06 479.10	
		MANAGED MOBILE INC	\$	3,755.93	
ACH	MWH CONSTRUCTORS IN 4600002851-9/1-9/31	Prof Svcs	2022-30505777		
		MWH CONSTRUCTORS INC	\$	20,676.30	
ACH	GILLIS + PANICHAPAN EN13016.05-9/22 Pro: FM21005.02-7/1-9/30 FM21005.01-9/22 Pro:	f Svcs Prof Svcs	108348J 108347J 108346J	2,805.00 3,340.00 1,920.00	
		GILLIS + PANICHAPAN	ARCHITECTS\$	8,065.00	
ACH	WOOD ENVIRONMENT & DEE&CM-7/30-8/26 Pro	INFRASTRUCT ject/Admin Staff Svcs WOOD ENVIRONMENT & II		9,078.00 9,078.00	
ACH	PrdDchlStn-9/29-10/3 PrdLS-9/29-10/30 34	978 Phila hila St 34 Phila 0/31 16400 El Prado R 30 34 Johnson-Pine	8000932049 10 8000032094 10	103.79 248,177.11 24.77 263.84 703.21	
		SO CALIF EDISON	\$	263,360.67	
ACH	SO CALIF GAS RP1-10/1-11/1 2450 I RP1-10/1-11/1 2450 I		5300510 10/22 11336197 10/2	42.60 50.00	
		SO CALIF GAS	\$	92.60	
ACH	FISHER SCIENTIFIC Hydrogen Peroxide Test Strips Syringe, Nitrogen, Epp Sodium Salicylate Cr Boric Acid, Buffers, S Lab-Sulfuric Acid Bottle 250ml Supco Pen, Potassium Nitrile, Filters, Hand Sulfuric Acid	Sodium Hydroxide Dichloroacetate	6478898 7429187 6054727 7387350 7306194 6770689 7265738 7181877 7059694 6899770	449.91 282.92 3,005.45 526.23 3,197.03 131.46 791.97 121.96 3,727.91 144.59	

	227D 2222 222	and the second s	1	
Report For 11	: ZFIR TREASURER _/01/2022 ~ 11/30/202	Inland Empire Utilit 22 Treasurer Report	cies Agency	Page 24 Date 12/19/2022
Check	Payee / Description	1		Amount
	Ascorbic Acid, Nitri Nutrient Solution	te,Nexion,APHA Color,	7140168 7471526	2,502.94 101.53
		FISHER SCIENTIFIC	\$	14,983.90
ACH	HARRINGTON INDUSTRI Valve Balls Gauge Guards,Elbows Manual Back Wash Va Valve Air Release	· · · · · · · · · · · · · · · · · · ·	012M1249 012M01229 012M1205 012M1295	4,431.82 1,040.52 167.52 648.19
ACH	HASCO OIL COMPANY,			
ACH	Diesel Engine Oil		0250123-IN	2,372.39
		HASCO OIL COMPANY, I	INC. \$	2,372.39
ACH	HOME DEPOT CREDIT S RP-1 E&I Prism Glaz WHSE Shovel		4972332 2902534	70.33 161.50
		HOME DEPOT CREDIT SE	RVICES \$	231.83
ACH	WAXIE SANITARY SUPP Cups,Cup Sleeves	LY	81291640	850.85
		WAXIE SANITARY SUPPL	Y \$	850.85
ACH	AIRGAS USA LLC RP1-Sensor H2S/CO R RP1-Tripod Umbrella CBM-Sensors RP1-Umbrella Canvas	S	9131322227 9131616462 9131720144 9131616461 \$	586.51 1,422.82 1,277.20 1,842.65
ACH	EMEDCO INC			
	Exit Signs 80 High Voltage Keep	p Out Signs	9351345691 9351274014	
		EMEDCO INC	\$	2,160.01
ACH	ONTARIO FIRE EXTING Replace Parking Bral	UISHER CO ke Assembly	4451	1,984.91
		ONTARIO FIRE EXTINGU	ISHER CO \$	1,984.91
ACH	HDR ENGINEERING INC 4600003056-5/22-8/5	Prof Svcs	1200473133	1,921.00
		HDR ENGINEERING INC	\$	1,921.00
ACH	FORD HALL COMPANY II RP1-Contract Materia		5596	34,613.09
		FORD HALL COMPANY IN	C \$	34,613.09
ACH	KONICA MINOLTA			

					25 12/19/2022
Check	Payee / Description	ı			Amount
	11/22 Lease Copiers	5	41113636		2,180.43
		KONICA MINOLTA	\$		2,180.43
ACH	GENESIS CONSTRUCTION EN22054.01-10/22 Pa		PE 3-EN22054.		46,003.61
		GENESIS CONSTRUCTION	N \$		46,003.61
ACH	KONICA MINOLTA BUSI 9/27-10/26 Maintena 9/27-10/26 Maintena	ance Agreement ance Agreement	9008937185 9008938563		231.63 2,747.34
7 CIT	TAIDLIGHT TAI GITTELL A	KONICA MINOLTA BUSI	NESS SOLUTIS		2,978.97
ACH	INDUSTRIAL SUPPLY C RP-1 MM Materials	30	7345		18.85
		INDUSTRIAL SUPPLY CO	S \$		18.85
ACH	TELEDYNE ISCO Pump Tubing, Pump As Service Agreement 1	sembly Year	S020550531 P020098118		2,709.91 5,462.00
		TELEDYNE ISCO	\$		8,171.91
ACH	TOM DODSON & ASSOCI 4600002503 July 202	ATES 2 Prof Svcs	IE305 22-5		254.80
		TOM DODSON & ASSOCIA	ATES \$		254.80
ACH	SIERRA INSTRUMENTS Flow Meter,Industri	INC al Calibration	212353		2,418.85
		SIERRA INSTRUMENTS I	INC \$		2,418.85
ACH	ALFA LAVAL INC Washboxes Belts		282059038 282065344		1,817.27 6,609.35
		ALFA LAVAL INC	\$		8,426.62
ACH	SCHNEIDER ELECTRIC Support Services &		94675381		22,833.26
		SCHNEIDER ELECTRIC S	SYSTEMS USA\$		22,833.26
ACH	HACH COMPANY Bulk Dispenser Pole Mount Kit		13321284 13317409		216.21 686.43
		HACH COMPANY	\$		902.64
ACH	W M LYLES COMPANY EN19006-10/22 Pay E EN19001-10/22 Pay E	st 24 st 24	PE 24-EN19006 PE 24-EN19001		52,109.69 81,836.75
		W M LYLES COMPANY	\$	7,1	33,946.44

	: ZFIR TREASURER /01/2022 ~ 11/30/2022	Inland Empire Utilit Treasurer Report	ies Agenc	Y 	Page 26 Date 12/19/2022
Check	Payee / Description				Amount
ACH	IN-SITU INC RP1-Quick-Cal 4-Pak	IN-SITU INC	00156523	\$	109.20 109.20
ACH	STANTEC CONSULTING I EN22020-9/22 Prof Sv		1999947 NC	\$	37,766.75 37,766.75
ACH	NATIONAL CONSTRUCTION 11/3/22-11/30/22 Town 10/6/22-11/2/22 Town 10/28/22-11/24/22 Po 9/8/22-10/5/22 Town 10/28/22-10/5/22 Town 10/28/22-10/5/20 Town 10/28/22-10/5/20 Town 10/28/20-10/5/20 Town 10/28/20 Tow	N RENTALS able Potty Rental ble Potty Rental tty/Handicap Potty/S le Potty Rental	6771169 6736169 6762372 6701329		210.78 210.78 572.70 210.78
		NATIONAL CONSTRUCTION	N RENTALS	\$	1,205.04
ACH	GEI CONSULTANTS INC PL19005-8/27-9/30 Pro PL20003/PL20005-8/28		3119242 3119505		55,347.63 3,580.00
		GEI CONSULTANTS INC		\$	58,927.63
ACH	PATTEN SYSTEMS INC Propeller Meter Sensor		I2211-003 I2211-001		2,798.40 399.90
		PATTEN SYSTEMS INC		\$	3,198.30
ACH	ALTA FOODCRAFT HQA-Coffee, Filters, St RP5-Coffee, Filters	tirrers,Tea,Cocoa	12250893 12250927		307.66
	I and a second	ALTA FOODCRAFT		\$	380.08
ACH	DAVID WHEELER'S PEST CCWRF-10/13 Rodent Co HQ-10/13 Monthly Rode RP1-10/24 Rodent Cont RP2-10/13 Monthly Rode ALL-10/22 Svcs RP5-10/22 Rodent Cont ALL-10/26 Inspections HQ-10/13 Monthly Rode RP4-10/24 Monthly Rode	ontrol Svcs ent Refill trol ent Refill trol s ent Refill	63860 64002 64014 64042 63794 63976 63829 64009 63834		634.00 632.00 585.00 248.00 524.00 536.00 524.00 928.00 1,075.00
	I	DAVID WHEELER'S PEST	CONTROL I	\$	5,686.00
ACH	BIG SKY ELECTRIC INC EN22042-10/22 Pay Est	t 4	PE 4-EN22	2042	12,350.44
	I	BIG SKY ELECTRIC INC		\$	12,350.44
ACH	KIM'S MASTER AUTO REP Unit 0811 Service Service Unit 0713	PAIR	043500 043486		3,843.75 1,253.48
	I	KIM'S MASTER AUTO REF	PAIR	\$	5,097.23

Report For 11	:: ZFIR TREASURER L/01/2022 ~ 11/30/202	Inland Empire Utili 22 Treasurer Report	ties Agency	Page 27 Date 12/19/2022
Check	Payee / Description	1		Amount
ACH	GHD INC TO #08-7/22 Prof St	vcs GHD INC	380-0017957 \$	1,453.25 1,453.25
ACH	MNR CONSTRUCTION IN RW15003.06-10/22 Pa	NC ny Est 15	PE 15-RW15003	812,400.23
ACH	EVOQUA WATER TECHNO 8/1-10/31 PM Contra	MNR CONSTRUCTION INCOLOGIES LLC	905470340	2,139.70
		EVOQUA WATER TECHNOI	LOGIES LLC \$	2,139.70
ACH	ARCADIS US INC EN19001/EN19006-9/2 WRC-9/22 Prof Svcs	22 Prof Svcs	34327908 34326456	320,439.88 53,131.45
		ARCADIS US INC	\$	373,571.33
ACH	FERREIRA COASTAL CO EN19025-10/22 Pay E		PE 7-EN19025	56,590.55
		FERREIRA COASTAL CON	ISTRUCTION \$	56,590.55
ACH	TECHNICAL SYSTEMS I EN23124 9/1-10/28 P		8148-001	10,650.00
		TECHNICAL SYSTEMS IN	IC \$	10,650.00
ACH	SUPERIOR ELECTRIC M U.S. 100HP Motor,17		129402	2,578.86
		SUPERIOR ELECTRIC MC	TOR SERVIC\$	2,578.86
ACH	MANAGED MOBILE INC Repair Parts/Labor	f/Veh 1203	IN00-0253694	1,763.17
		MANAGED MOBILE INC	\$	1,763.17
ACH	FIREHAWK FIRE & SAF RP1-Fire Suppression Fire Suppression Sy	n System Service/Test	E221020944 E221020945	1,156.57 761.99
		FIREHAWK FIRE & SAFE	TY \$	1,918.56
ACH	GILLIS + PANICHAPAN FM21005.01-10/22 Pro		108363J	3,995.00
		GILLIS + PANICHAPAN	ARCHITECTS\$	3,995.00
ACH	AMAZON BUSINESS Block Heater for Did Gallon Food Storage Kitchen Rugs and Mar Rotary Paper Trimme: Measuring Spoons, Zij	Bags ts r	13V7-41DK-3WY 1T77-WN9R-GCG 1YGT-73M6-CP3 1JFP-VJJR-CFX 1CVY-HXKT-3Y6	23.68 35.55 641.11

Report: ZFIR TREASURER Inland Empire Utilities Agency For 11/01/2022 ~ 11/30/2022 Treasurer Report					28 12/19/2022
Check	Payee / Description	ı			Amount
	Poly Bags Thermo-Hygrometer		1XWY-QCPJ-61F 1LDG-FPT4-9LW		81.68 85.49
		AMAZON BUSINESS	\$		1,033.43
ACH	SHAW HR CONSULTING Professional Servic	INC es 09/27-10/27/22	005924		560.00
		SHAW HR CONSULTING I	NC \$		560.00
ACH	BEST CONTRACTING SE FM21005.01-10/22 Pa		PE 3-FM21005.		43,922.19
		BEST CONTRACTING SERV	VICES INC \$		43,922.19
ACH	GARRATT CALLAHAN CO RP2-10/22 Water Tre RP1-10/22 Water Tre	atment Program	1218099 1218298		506.00 605.13
		GARRATT CALLAHAN COM	PANY \$		1,111.13
ACH	RBC RESOURCES HCP/Integrated Mode	1	47		2,618.00
		RBC RESOURCES	\$		2,618.00
ACH	DECALS BY DESIGN IN Install Decal Graph		16935		684.25
		DECALS BY DESIGN INC	\$		684.25
ACH	LUTZ JESCO AMERICA (Metering Pump	CORPORATION	15027765		9,958.23
		LUTZ JESCO AMERICA CO	ORPORATION\$		9,958.23
ACH	AMERICAN PRINTING & Notebooks	PROMOTIONS	10676		854.55
		AMERICAN PRINTING & F	PROMOTIONS\$		854.55
ACH	FOODJA RP1 Ops-8/10 Lunch HQB Ops- 8/17 Lunch	Meeting	1459235 1459242		558.00 558.00
		FOODJA	\$		1,116.00
ACH	STAPLES CONTRACT & O Pens, Toner, Cartridge Invisible Tape Battery Pack Wall Hanger	e,Wrist Rests,Erase	3522572187 3522572190 3522572191 3522572189		531.36 13.38 61.41 17.86
3.07-	TATE AND THE PARTY OF THE PARTY	STAPLES CONTRACT & CO	NAMERCIAL S		624.01
ACH	INLAND EMPIRE WINDUS Nipples, Couplings Coupling Nipples, Bushings	STRIAL CO	043124 01 043263 01 043208 01		66.59 22.24 164.10

Report For 11	: ZFIR TREASURER 1/01/2022 ~ 11/30/202	Inland Empire Utilit 2 Treasurer Report	cies Agency	Page 29 Date 12/19/2022
Check	Payee / Description	l		Amount
		INLAND EMPIRE WINDUS	STRIAL CO \$	252.93
ACH	LIBERTY LANDSCAPING Pump Repair and Se	al	112253	2,745.17
		LIBERTY LANDSCAPING	INC \$	2,745.17
ACH	FLEETISTICS 11/22 Geotab Solar	Asset Tracker	102988	2,873.46
		FLEETISTICS	\$	2,873.46
ACH	FRESNO FIRST BANK EN19006-10/22 Pay E EN19001-10/22 Pay E	st 24 st 24	PE 24-EN19006 PE 24-EN19001	
		FRESNO FIRST BANK	\$	375,470.87
ACH	INNOVATIVE CONSTRUC EN11039-10/22 Pay E		PE 4-EN11039	220,409.50
		INNOVATIVE CONSTRUCT	ION SOLUTI\$	220,409.50
ACH	METRO BUILDERS & EN RW15003.05-10/22 Pag		PE 13-RW15003	33,392.50
		METRO BUILDERS & ENG	INEERS GRP\$	33,392.50
ACH	THE GATE GUY Refrectors, Coaxial	Extender,Service Cal	372	1,458.00
		THE GATE GUY	\$	1,458.00
ACH	BANNER BANK RW15003.06-10/22 Pag	y Est 15	PE 15-RW15003	42,757.91
		BANNER BANK	\$	42,757.91
ACH	INFINITE CONTROL SYN November 2022 Month	STEMS INC ly Maintenance Servic	5285	2,960.00
		INFINITE CONTROL SYS	TEMS INC \$	2,960.00
ACH	CARPI & CLAY INC 10/22 Fed Gov Advoca	acy Svcs	22-10-IEU	7,000.00
		CARPI & CLAY INC	\$	7,000.00
ACH	ESKER INC 10/22 Prof Svcs		460231702	20,000.00
		ESKER INC	\$	20,000.00
ACH	ZnRsvr-10/5-11/3 127	sn/TrnrBsn1-9/29-10/3	8002740158 10	73.11

Report For 11	: ZFIR TREASURER Inland Empire Utilit /01/2022 ~ 11/30/2022 Treasurer Report	ies Agency	Page 30 Date 12/19/2022
Check	Payee / Description		Amount
	RP4-10/5-11/3 12811 6th St OntLS-10/4-11/2 2525 Riverside Dr	8000598564 10 8001610323 10	378.03 34.28
	SO CALIF EDISON	\$	168,264.49
ACH	SHELL ENERGY NORTH AMERICA LP 10/22 Gas Cmmdty-Core,8/22 Adj	1100002880510	2,073.93
	SHELL ENERGY NORTH A	MERICA LP \$	2,073.93
ACH	IEUA EMPLOYEES' ASSOCIATION P/R 23 11/18/22 Employee Ded	HR 0109400	177.00
	IEUA EMPLOYEES' ASSO	CIATION \$	177.00
ACH	IEUA SUPERVISORS UNION ASSOCIA P/R 23 11/18/22 Employee Ded	HR 0109400	345.00
	IEUA SUPERVISORS UNI	ON ASSOCIA\$	345.00
ACH	IEUA GENERAL EMPLOYEES ASSOCIA P/R 23 11/18/22 Employee Ded	HR 0109400	969.10
	IEUA GENERAL EMPLOYE	ES ASSOCIA\$	969.10
ACH	INLAND EMPIRE UNITED WAY P/R 23 11/18/22 Employee Ded	HR 0109400	21.00
	INLAND EMPIRE UNITED	WAY \$	21.00
ACH	IEUA PROFESSIONAL EMPLOYEES AS P/R 23 11/18/22 Employee Ded	HR 0109400	648.00
	IEUA PROFESSIONAL EM	PLOYEES AS\$	648.00
ACH	WEX HEALTH INC P/R 23 11/18/22 Cafeteria Plan	HR 0109400	4,358.95
	WEX HEALTH INC	\$	4,358.95
ACH	CITY EMPLOYEES ASSOCIATES P/R 23 11/18/22 Employee Ded	HR 0109400	352.50
	CITY EMPLOYEES ASSOC	IATES \$	352.50
	FISHER SCIENTIFIC Sulfuric Acid Potassium Hydrogen Phthalate Potassium Hydrogen Phthalate Nitrile Gloves Nitric Acid Pipet Ster 10ml Chloroform, Cyl Glass, Sodium Sul Acs Rack, Chlorate Vial, Drierite, Carbon, Cyanide, Thiosulfate Poly-Cubitainer Hexanes Pesticide Lab-Arsenic, Ammonia, Zinc, Ionpac	6899769 6858661 6858659 4646841 4687201 4772930 5228669 6222213 6098212 6136872 5228667 6136871	137.71 29.24 29.24 758.41 468.97 82.72 3,265.07 149.78 479.68 212.65 1,119.72 4,811.22

Report For 11	: ZFIR TREASURER /01/2022 ~ 11/30/202	Inland Empire Utilit 2 Treasurer Report	ies Agency	Page 31 Date 12/19/2022
Check	Payee / Description	l		Amount
		FISHER SCIENTIFIC	\$	11,544.41
ACH	J R FILANC CONSRUCT RP1Primary Clarifie	ION CO INC r Scum Pipe Rehab J R FILANC CONSRUCTI		64,000.00
ACH	SOUTHWEST ALARM SER Monitoring 11/22 Monitoring Security	VICE System for October 2 SOUTHWEST ALARM SERV		50.00 4,852.00 4,902.00
ACH	Laser Distance Mete Putty Knife Filter	Pull Strap,Eyewash S rew	9492596193 9488839888 9493695937 9494189914 9494191647 9493695945	210.12 51.88 2,037.58 556.07 17.11 178.01 250.07 31.50 378.53
		GRAINGER INC	\$	3,710.87
ACH	WATEREUSE ASSOCIATION Agency Mbrshp Rnwl		D47263	15,015.00 15,015.00
ACH	DELL MARKETING L P Quad Ports,PowderEd	ge Module,Dual Ports, DELL MARKETING L P	10620724706 \$	58,628.07
ACH	FORD HALL COMPANY II Algae Scrubbers Repi		5611 C \$	36,686.48 36,686.48
				1,361.79 2,799.26 954.15
		AGILENT TECHNOLOGIES	\$	5,115.20
	CAROLLO ENGINEERS RW15003/15004-9/22 P		FB28492	22,498.20
		CAROLLO ENGINEERS	\$	22,498.20
	TOM DODSON & ASSOCIA 4600002931 8/22 Prof 4600002931 7/22 Prof	Svcs	IE355 22-1 IE-360-1	764.84 1,000.00
		TOM DODSON & ASSOCIAT	res \$	1,764.84

Report For 11	:: ZFIR TREASURER ./01/2022 ~ 11/30/202	Inland Empire Utili 22 Treasurer Report	ties Agency	Page 32 Date 12/19/2022
Check	Payee / Description	ı		Amount
ACH	BUTIER ENGINEERING Prof Svcs 9/1-9/30	INC BUTIER ENGINEERING	IEUA 003	23,091.00 23,091.00
ACH	SCHNEIDER ELECTRIC Temp Comp Input	·	94673375	1,868.01
ACH	KVAC ENVIRONMENTAL RP2 Vaccum Rentals		KV2209153	3,776.66 3,776.66
ACH	CS-AMSCO RP1-10/4 Installati DeZURIK Plug New Valve and Actua DeZURIK Port Plug	·	18096 18144 18155 18122	1,350.00 8,371.84 6,571.34 3,229.85
ACH	STANTEC CONSULTING EN21042 9/22 Prof S		1984252	4,989.50 4,989.50
ACH	PFM ASSET MANAGEMEN 10/1-10/31 Investme	T LLC nt Portfolio Mgmt PFM ASSET MANAGEMENT		7,529.03 7,529.03
ACH	CALIFORNIA STRATEGI 10/22 Prof Svcs	ES LLC CALIFORNIA STRATEGIE	102226 ES LLC \$	7,500.00 7,500.00
ACH	MEYERS NAVE 10/22 PFAS Issues	MEYERS NAVE	199866	1,430.00 1,430.00
ACH	BIOTAGE LLC Atlantic C-18 Disks Replacement Nozzle	BIOTAGE LLC	166848 166027 \$	1,454.26 342.13 1,796.39
ACH	CARRIER CORPORATION RP5-10/31 7 Wall Pa 7/26 - Repair & Mai: RP1-6/8 Chiller Rep HQ-Replace Unit RP1-7/15 Repair & M	ck Units PM Svc nt Svc air	90220328 90218055 90209695 90209697 90220650	791.00 1,225.00 5,211.82 1,175.00 1,168.59
		CARRIER CORPORATION	\$	9,571.41
ACH	YORK RISK SERVICES	GROUP INC		

		nd Empire Utili easurer Report	ities Agency	Page 33 Date 12/19/2022
	Payee / Description			Amount
	10/22-12/22 W/C Adm Fee 7/22-9/22 W/C Adm Fee -		400000105780 400000100330	6,437.50 6,437.50
		RISK SERVICES		12,875.00
ACH	UPS PROTECTION INC Battery Replacement		2210010	669.66
	UPS 1	PROTECTION INC	\$	669.66
ACH	GHD INC 11181240-8/27-10/1 Prof 8 4600002557-7/14-9/17 Prof 8 4600002557-9/27-10/1 Prof 8 EN24020-4/20-10/29 Prof 8 EN23124 9/5-10/17 Prof 8 EN19025-10/2-10/29 Prof 8 EN23124-10/19-10/29 Prof 7 EN23124-10/19-10/29 Prof 7 EN23124-10/19-10/17 Prof 8 EN19025-8/23-10/1 Prof 8 EN19025-8/23-10/1 Prof 8 EN17042-9/22 Prof Svcs EN20034.03-8/29-9/30 Prof	E Svcs E Svcs Svcs Vcs Svcs Vcs Vcs	380-0020740 380-0020774 380-0021370 380-0022219 380-0021228 380-0022255 380-0021774 380-0021928 380-0020034 380-0021088 380-0020486	6,982.12 14,152.08 1,459.88 59,148.38 14,227.20 2,821.00 6,064.58 4,065.51 17,353.64 12,342.25 12,098.85
	GHD]	INC	\$	150,715.49
ACH	RELIABILITYWEB.COM 3 days CRL workshop RELIA	ABILITYWEB.COM	220242	27,365.00 27,365.00
ACH	STATEWIDE TRAFFIC SAFETY 08/12 Traffic Control Ser 9/16/21 Traffice Control	rvice.	3428132318 3428133227 AFETY AND S\$	1,650.00 1,650.00 3,300.00
ACH	CONSOLIDATED ELECTRICAL I 8/29 Troubleshoot Svcs		5440-1013244	
ACH	TECHNICAL SYSTEMS INC IS21005 9/12-10/14 Prof S	lvcs	8142-001	5,060.00
	TECHN	IICAL SYSTEMS II	NC \$	5,060.00
ACH	PACIFIC COURIERS INC October 2022 Courier Serv Sept 2022 Courier Service	:	22-10-2007 22-09-2008	2,557.50 2,465.38
ACH	SCP SCIENCE	'IC COURIERS IN	<u>-</u>	5,022.88
	Custom ICP/MS Standard	CTUNICE	IN0000341996	329.29
λCU		CIENCE	\$	329.29
ACH	JC LAW FIRM 9/22 City of Rancho Cucam	onga vs IEUA	1167 BAL	1,036.50

Report For 11	: ZFIR_TREASURER /01/2022 ~ 11/30/202	Inland Empire Utili 2 Treasurer Report	ties Agency	Page Date	34 12/19/2022
Check	Payee / Description				Amount
	10/22 RCA Legal 10/22 Ortiz vs IEUA 10/22 Watermaster 10/22 Walker vs IEU 10/22 City of Ranch 10/22 Ontario vs IE 10/22 Regional Cont 10/22 General Legal	A o Cucamonga vs IEUA UA (CBP) ract	1180 1184 1182 1185 1179 1183 1181	:	520.00 770.00 10,675.00 455.00 845.00 2,925.00 14,982.50 28,752.50
		JC LAW FIRM	\$		50,961.50
ACH	MWH CONSTRUCTORS IN 4600002851-6/1-6/30		2022-30505777		12,534.00 12,534.00
ACH	WATER SYSTEMS CONSU		φ		.2,534.00
ACH	EN22041-9/22 Prof S		7234		6,455.00
		WATER SYSTEMS CONSU	LTING INC \$		6,455.00
ACH	CAPO PROJECTS GROUP 4600002731-9/22 Pro		6149	3	37,272.60
		CAPO PROJECTS GROUP	LLC \$	3	37,272.60
ACH	FOODJA 8/31 Mu Swot Meeting 9/8 VVWD Meeting Lu 9/15 CRL Workshop Lu	nch	1478700 1483598 1489164		218.75 344.88 503.47
		FOODJA	\$		1,067.10
ACH	INLAND EMPIRE WINDUS In Bound Freight Flanges, Piping, Bolts Freight		041906 03 041657 01 041669 02		18.53 937.46 18.75
		INLAND EMPIRE WINDU	STRIAL CO \$		974.74
ACH	ADAM'S FALCONRY SERV 10/22 Bird Control St 8/22 Bird Control St 7/22 Bird Control St 8/22 Bird Control St 7/22 Bird Control St 9/22 Bird Control St 10/22 Bird Control St	Svcs /cs ervices /cs /cs /cs	17271 17106 17022 17146 17066 17193 17311		2,340.00 1,560.00 1,820.00 1,820.00 1,820.00 1,820.00
		ADAM'S FALCONRY SERV	VICE LLC \$	1	3,000.00
ACH	CPI INTERNATIONAL IN NexION Ni Skimmer Co		20057182		404.59
		CPI INTERNATIONAL I	NC \$		404.59
ACH	SO CALIF EDISON MntclLS-10/11-11/8 3 PhilLS-10/6-11/6 181	34 Palmetto-Phila 8 Phila St	8000031789 10 8000031143 10		1,337.86 8,713.88

Report: ZFIR_TR For 11/01/2022		Inland Empire Utilit: 2 Treasurer Report	ies Agency	Page 35 Date 12/19/2022
Check Payee /	Description			Amount
JrpBsn-1 BnaBsn-1	10/6-11/6 134 10/6-11/6 140	3400 Whittram Ave 450 Jurupa 017 Whittram Ped /3 12811 6th St	8000257085 10 8000401711 10 8004504662 10 8000036690 10	
		SO CALIF EDISON	\$	245,306.47
ACH LEVEL 3 11/22 99	COMMUNICATIO	ONS LLC	993-1600 11/2	1,820.73
		LEVEL 3 COMMUNICATION	NS LLC \$	1,820.73
	COORDINATORS D,Agency Pd	S CORPORATI Life,Employee Pd Lif	11842	16,739.47
		BENEFIT COORDINATORS	CORPORATI\$	16,739.47
ACH WEX HEAI October	TH INC 2022 Admin B	rees	0001617750-IN	237.50
		WEX HEALTH INC	\$	237.50
ACH SO CALIF ElyBsn-1	EDISON .0/6-11/6 166	55 Phila Ave	8000057558 10	84.18
		SO CALIF EDISON	\$	84.18
ACH POMPA, J Refund 2		FSA Contributions	2022 FSA REFU	160.00
		POMPA, JESSE	\$	160.00
RP1-13,8	CORPORATION 00 Lbs Hydro 00 Lbs Hydro	ofloc 750A	44967 44966	20,519.91 6,493.02
		AQUA BEN CORPORATION	\$	27,012.93
	CIENTIFIC Gloves,Bottl	es,Carbon Std	7884125	1,700.42
		FISHER SCIENTIFIC	\$	1,700.42
	MER HEALTH S ller,Spectro		5305031456	25,203.00
		PERKINELMER HEALTH SC	CIENCES IN\$	25,203.00
	DUSTRIAL SOI ect Support	10/24/22-10/23/23	6441-1072384 6441-1070774 6441-1069884	143,510.00 512.10 886.21
		ROYAL INDUSTRIAL SOLU	TIONS \$	144,908.31
	LEY MOSQUIT ctor Control		2804	1,526.64
		WEST VALLEY MOSQUITO	AND \$	1,526.64

Report For 11	: ZFIR_TREASURER /01/2022 ~ 11/30/202	Inland Empire Utilit 2 Treasurer Report	ies Agency	Page 36 Date 12/19/2022
Check	Payee / Description	L		Amount
ACH	APPLEONE EMPLOYMENT Espinoza, K/Stevenso Stevenson, B-WE 11/1 Espinoza, K/Stevenso	n,B-WE 10/15/22 2/22 n,B-WE 10/22/22	01-6456228 01-6485100 01-6465682	4,146.64 2,780.80 4,146.64
	·	APPLEONE EMPLOYMENT	SERVICES \$	11,074.08
ACH	CDM SMITH INC EN19006/EN19006/EN2 EN24002-8/28-10/1 P	4001/EN24002-10/22 Pr rof Svcs	90164158 90162979	8,313.53 2,485.70
		CDM SMITH INC	\$	10,799.23
ACH	AMETEK BROOKFIELD RP1-X631 Calibration	n Svcs AMETEK BROOKFIELD	814594 \$	854.00 854.00
ACH	CHINO BASIN WATER C		455	205.00
		CHINO BASIN WATER CO	NSERVATION\$	205.00
ACH	CAROLLO ENGINEERS EN17043/EN17110/EN1: RW15003/RW15004-10/:		FB28749 FB29281	13,305.60 11,680.65
		CAROLLO ENGINEERS	\$	24,986.25
ACH	RED WING SHOE STORE Emp Safety Shoe Pure	chase(s)	314-1-17337	225.00
		RED WING SHOE STORE	\$	225.00
ACH	CITY TOOL WORKS INC Round Bar Shafts Transfer Pump		020712 020616	3,498.00 460.00
		CITY TOOL WORKS INC	\$	3,958.00
ACH	BABCOCK LABORATORIES Trichloropropane Total Solids, PFAS by		CH20483-2045 CI21906-2045 , INC \$	231.52 520.00 751.52
ACH	ROBERT HALF MANAGEME Soto, A-WE 11/11/22 Bassinger, M-WE 11/04 Soto, A-WE 10/14/22 Reyes, G-WE 10/28/22 Bassinger, M-WE 10/28 Soto, A-WE 10/28/22 Reyes, G-WE 11/11/22 Reyes, G-WE 11/04/22 Bassinger, M-WE 11/11 Soto, A-WE 11/04/22	1/22 3/22	61060492 61018835 60924384 60986272 60986369 60999244 61081489 61040776 61067974 61018559	2,590.00 3,598.00 2,331.00 3,600.00 3,598.00 2,590.00 3,600.00 3,600.00 3,598.00 2,590.00

Report For 11	: ZFIR_TREASURER /01/2022 ~ 11/30/202	Inland Empire Utilit 2 Treasurer Report	ies Agency	Page 37 Date 12/19/2022
Check	Payee / Description			Amount
		ROBERT HALF MANAGEME	NT RESOURC\$	31,695.00
ACH	DC FROST ASSOCIATES Neoprene Bulbs	INC	43349	10,660.87
		DC FROST ASSOCIATES	INC \$	10,660.87
ACH	INSIDE PLANTS INC FcltyMgt/Lab-11/22	Indoor Plant Care	91798	706.50
		INSIDE PLANTS INC	\$	706.50
ACH	MONTE VISTA WATER D Agncy Spnsrshp 22/2	ISTRICT 3 WEWAC Prgrms	WEWAC-22/23	1,500.00
		MONTE VISTA WATER DI	STRICT \$	1,500.00
ACH	RSD Direct Coupled Actual Duct Sealant, Paint 1	ator Brush,Coil Brush,Scra	55377900-00 55374159-00	393.68 67.30
		RSD	\$	460.98
ACH	GRAPHIC DETAILS INC ExtAffs-Signs		9898	641.88
		GRAPHIC DETAILS INC	\$	641.88
ACH	JB'S POOLS & PONDS : 11/22 Pond Maint Sv		2266761100	1,194.85
		JB'S POOLS & PONDS I	NC \$	1,194.85
ACH	GHD INC 4600002557-7/5-10/1	Prof Svcs	380-0021086	1,792.45
		GHD INC	\$	1,792.45
ACH	EUROFINS EATON ANALY GWR-Era Trussell 10/18/22 Water Sampl GWR-Era Trussell 5/3/22 Water Sample 10/24/22 Water Sample 7/19/22 Water Sample	le Analysis Analysis Le Analysis	3800010408 3800009632 3800010409 3800005191 3800009378 3800009633	1,500.00 400.00 1,500.00 275.00 535.00 400.00
		EUROFINS EATON ANALY	FICAL LLC \$	4,610.00
ACH	AUTOZONE PARTS INC Gloves		5618775663	4,244.62
		AUTOZONE PARTS INC	\$	4,244.62
ACH	D & H WATER SYSTEMS Tube Assemblies RP1-Spare Membrane (I2022-1385 I2022-1381	664.60 2,137.05
		D & H WATER SYSTEMS	INC \$	2,801.65

Report For 11	: ZFIR_TREASURER /01/2022 ~ 11/30/202	Inland Empire Uti 2 Treasurer Repor	lities Agency t	Page 38 Date 12/19/2022
Check	Payee / Description			Amount
ACH	THERMO ELECTRON NOR Ion Pac AS19	TH AMERICA THERMO ELECTRON N	9021233220 ORTH AMERICA \$	1,660.60 1,660.60
ACH	EVOQUA WATER TECHNO 10/1-12/31 DI Renta 7/1-9/30 Di Tank Re 5/1-7/31 PM Contrac	l ntal	905554684 905475652 905352304 NOLOGIES LLC \$	151.45 151.45 2,139.70
ACH	MWH CONSTRUCTORS IN 4600002851-9/22 Pro		22-30505777.1	28,885.00
ACH	GILLIS + PANICHAPAN EN13016.05-10/22 Pro	ARCHITECTS	108364J	28,885.00 4,940.00
ACH	AMAZON BUSINESS Frames, Bib, Car Charg	ger AMAZON BUSINESS	1FV4-1TNJ-6HG \$	207.92 207.92
ACH	SHAW HR CONSULTING I File Report	INC SHAW HR CONSULTIN	005925 G INC \$	80.00 80.00
ACH	COMPLETE PAPERLESS S CPS Prof Svcs Grant			5,600.00 5,600.00
ACH	THE SOLIS GROUP 7/1/2022-7/31/2022 EN18006-9/22 Prof St	rcs THE SOLIS GROUP	9192 9496 \$	2,967.00 1,893.00 4,860.00
ACH	CAPO PROJECTS GROUP RW15003.6-9/22 Prof RW15003.06-9/22 Prof EN11039-9/22 Prof Sv	LLC Svcs Svcs vcs	6186 6183 6184	334.00 334.00 334.00
ACH	BUCKNAM INFRASTRUCTU PA22003-9/22 Prof Sv		358-04.09	9,905.68 9,905.68
ACH	STAPLES CONTRACT & C Boxes Business Cards		3521783362 3521089128	332.38 29.30

	: ZFIR TREASURER Inland Empire Utilities Agency ./01/2022 ~ 11/30/2022 Treasurer Report	Page 39 Date 12/19/2022
Check	Payee / Description	Amount
	STAPLES CONTRACT & COMMERCIAL \$	361.68
ACH	LIBERTY LANDSCAPING INC November Monthly Maintenance 112375	19,088.00
	LIBERTY LANDSCAPING INC \$	19,088.00
ACH	CASAMAR GROUP LLC EN19001/EN19006-10/22 Prof Svcs 13257	14,220.24
	CASAMAR GROUP LLC \$	14,220.24
ACH	PILLSBURY WINTHROP SHAW PITTMA Sep/22 Professional Services 8499288	4,300.00
	PILLSBURY WINTHROP SHAW PITTMA\$	4,300.00
ACH	DENALI WATER SOLUTIONS LLC RP1-8/22 Biosolids Hauling to IERCF INV345174 RP1 9/22 Biosolids Hauling to IERCF INV355465 RP2-9/22 Biosolids Hauling to IERCF INV355491 RP1-8/22 Biosolids Hauling to IERCF INV355462	28,317.31 26,978.66 22,716.17 181.11
	DENALI WATER SOLUTIONS LLC \$	78,193.25
ACH	BELZONA COATING SERVICES Coating Repairs at CCWRP 1027	1,000.00
	BELZONA COATING SERVICES \$	1,000.00
ACH	ALLFASTENERS USA LLC Installation Labor Safety Catwalk INV6141	22,526.04
	ALLFASTENERS USA LLC \$	22,526.04
ACH	SO CALIF EDISON BrksRWTrnOt-9/15-10/16 4349 Orchard St 8002166155 1 MntclBsn-10/14-11/14 4700 San Jose 8000092569 1 BrksStBsn-10/14-11/14 10661 Silicon Ped 8000094378 1 BrksRWTrnOt-10/17-11/15 4349 Orchard St 8002166155 1 SBLfStn-10/17-11/15 13707 San Bernardino 8003058251 1 MWDTrnt15T-10/17-11/15 12100 Banyan St 8004147332 1 MWDCB14/20-10/18-11/16 5752 East Ave/475 0478658163 1 MWDTrnt18-10/18-11/16 13400 Betsy Ross C 8000136547 1 1630EPmpStn-10/18-11/16 7420 1/2 East 8000414223 1 MntclSpltBx-10/18-11/16 11294 Roswell Av 8000629815 1 RP2MntLnchRm-10/18-11/16 16400 El Prado 8001015118 1 MWDTrnt15T-9/15-10/16 12100 Banyan St 8004147332 1 MWDTrnt18-9/16-10/17 13400 Betsy Ross Ct 8000136547 1	.0 74.90 .0 59.60 .1 25.38 .1 2,253.71 .1 29.33 .1 152.18 .1 34.56 .1 36,764.75 .1 90.57 .1 3,751.45 .0 22.03- .0 17.42-
	SO CALIF EDISON \$	43,172.04
ACH	ALMASRI, ADHAM Almasri, A-ExpRpt-Water Reuse Conference Almasri, A-ExpRpt-DBIA 2022 Almasri, A-ExpRpt-WEFTEC 2022 4/7-8WTRRUSE 9/24-26 DBIA 10/8-12 WEFT	2 612.48
	ALMASRI, ADHAM \$	1,555.64

Report: ZFIR TREASURER Inland Empire Utilities Agency For 11/01/2022 ~ 11/30/2022 Treasurer Report					40 12/19/2022
Check	Payee / Description	l e			Amount
ACH	ELIE, STEVE Elie,S-ExpRpt-Sacra	mento Trip 11-2022			676.59
		ELIE, STEVE	\$ 		676.59
ACH	HALL, JASMIN Hall,J-ExpRpt-WEFTE	C 2022	10/8-12 WEFTE		2,065.76
		HALL, JASMIN	\$		2,065.76
ACH	BIESIADA, JOSH Biesiada, J-ExpRpt-C	MAA 2022	10/9-11 CMAA2		112.50
		BIESIADA, JOSH	\$		112.50
ACH	MONFORE, KENNETH Monfore,K-ExpRpt-Tr	i-State Seminar	8/9-10 TRISTS		28.48
		MONFORE, KENNETH	\$		28.48
ACH	GARCIA, CHRISTOPHER Garcia,C-ExpRpt-CA	Data Collaborative Su	8/17-18CADATA		127.09
		GARCIA, CHRISTOPHER	\$		127.09
ACH	REDDY, SUSHMITHA Reddy,S-ExpRpt-CA-N	V AWWA Annual Confere	10/24-29AWWAC		1,668.36
		REDDY, SUSHMITHA	\$		1,668.36
ACH	WILSON, BRIAN Wilson, B-ExpRpt-DBI Wilson, B-ExpRpt-CMA		8/24-26 DBIA2 10/9-11 CMAA2		414.60 754.30
		WILSON, BRIAN	\$		1,168.90
ACH	BREIG, ANNA Reim Monthly Health	Prem	HEALTH PREM		153.53
		BREIG, ANNA	\$		153.53
ACH	ESTRADA, JIMMIE J Reim Monthly Health	Prem	HEALTH PREM		456.06
		ESTRADA, JIMMIE J	\$		456.06
	HORNE, WILLIAM Reim Monthly Health	Prem	HEALTH PREM		456.06
		HORNE, WILLIAM	\$		456.06
	LICHTI, ALICE Reim Monthly Health	Prem	HEALTH PREM		153.53
		LICHTI, ALICE	\$		153.53
	NOWAK, THEO T Reim Monthly Health	Prem	HEALTH PREM		442.04

		2 Treasurer Report		Date 12/19/202
Check	Payee / Description	·		Amour
		NOWAK, THEO T	\$	442.04
ACH	DYKSTRA, BETTY Reim Monthly Health	Prem	HEALTH PREM	153.53
		DYKSTRA, BETTY	\$	153.53
ACH	MUELLER, CAROLYN Reim Monthly Health	Prem	HEALTH PREM	153.53
		MUELLER, CAROLYN	\$	153.53
ACH	CANADA, ANGELA Reim Monthly Health	Prem	HEALTH PREM	153.53
		CANADA, ANGELA	\$	153.53
ACH	CUPERSMITH, LEIZAR Reim Monthly Health	Prem	HEALTH PREM	153.53
		CUPERSMITH, LEIZAR	\$	153.53
ACH	DELGADO-ORAMAS JR, Reim Monthly Health		HEALTH PREM	302.53
		DELGADO-ORAMAS JR, J	OSE \$	302.53
ACH	GRANGER, BRANDON Reim Monthly Health	Prem	HEALTH PREM	147.76
		GRANGER, BRANDON	\$	147.76
ACH	GADDY, CHARLES L Reim Monthly Health	Prem	HEALTH PREM	147.76
		GADDY, CHARLES L	\$	147.76
ACH	WEBB, DANNY C Reim Monthly Health	Prem	HEALTH PREM	149.00
		WEBB, DANNY C	\$	149.00
ACH	HUMPHREYS, DEBORAH I Reim Monthly Health		HEALTH PREM	151.27
		HUMPHREYS, DEBORAH E	\$	151.27
ACH	MOUAT, FREDERICK W Reim Monthly Health	Prem	HEALTH PREM	151.27
		MOUAT, FREDERICK W	\$	151.27
	MORGAN, GARTH W Reim Monthly Health	Prem	HEALTH PREM	149.00
		MORGAN, GARTH W	\$	149.00
	ALLINGHAM, JACK Reim Monthly Health	Drem	HEALTH PREM	2.27

Report For 11	: ZFIR TREASURER /01/2022 ~ 11/30/202	Inland Empire Utili 2 Treasurer Report	ities Agency	Page 42 Date 12/19/202
Check	Payee / Description			Amoun
		ALLINGHAM, JACK	\$	2.27
ACH	MAZUR, JOHN Reim Monthly Health	Prem	HEALTH PREM	511.16
		MAZUR, JOHN	\$	511.16
ACH	HAMILTON, MARIA Reim Monthly Health	Prem	HEALTH PREM	149.00
		HAMILTON, MARIA	\$	149.00
ACH	RAMOS, CAROL Reim Monthly Health	Prem	HEALTH PREM	2.27
		RAMOS, CAROL	\$	2.27
ACH	FISHER, JAY Reim Monthly Health	Prem	HEALTH PREM	149.00
		FISHER, JAY	\$	149.00
ACH	KING, PATRICK Reim Monthly Health	Prem	HEALTH PREM	2.27
		KING, PATRICK	\$	2.27
ACH	DIETZ, JUDY Reim Monthly Health	Prem	HEALTH PREM	149.00
		DIETZ, JUDY	\$	149.00
	MONZAVI, TAGHI Reim Monthly Health	Prem	HEALTH PREM	2.27
		MONZAVI, TAGHI	\$	2.27
	PETERSEN, KENNETH Reim Monthly Health	Prem	HEALTH PREM	153.53
		PETERSEN, KENNETH	\$	153.53
	TRAUTERMAN, HELEN Reim Monthly Health	Prem	HEALTH PREM	153.53
		TRAUTERMAN, HELEN	\$	153.53
	TIEGS, KATHLEEN Reim Monthly Health	Prem	HEALTH PREM	456.06
		TIEGS, KATHLEEN	\$	456.06
ACH	DIGGS, GEORGE Reim Monthly Health	Prem	HEALTH PREM	449.05
		DIGGS, GEORGE	\$	449.05
ACH	HAYES, KENNETH			

	: ZFIR TREASURER /01/2022 ~ 11/30/202		ies Agency	Page 43 Date 12/19/2022
Check	Payee / Description			Amount
	Reim Monthly Health	Prem	HEALTH PREM	456.06
		HAYES, KENNETH	\$	456.06
ACH	RODRIGUEZ, LOUIS Reim Monthly Health	Prem	HEALTH PREM	151.27
		RODRIGUEZ, LOUIS	\$	151.27
ACH	VARBEL, VAN Reim Monthly Health	Prem	HEALTH PREM	302.53
		VARBEL, VAN	\$	302.53
ACH	CLIFTON, NEIL Reim Monthly Health	Prem	HEALTH PREM	302.53
		CLIFTON, NEIL	\$	302.53
ACH	WELLMAN, JOHN THOMAS Reim Monthly Health		HEALTH PREM	302.53
		WELLMAN, JOHN THOMAS	\$	302.53
ACH	TROXEL, WYATT Reim Monthly Health	Prem	HEALTH PREM	153.53
		TROXEL, WYATT	\$	153.53
	CORLEY, WILLIAM Reim Monthly Health	Prem	HEALTH PREM	302.53
		CORLEY, WILLIAM	\$	302.53
ACH	LESNIAKOWSKI, NORBER Reim Monthly Health		HEALTH PREM	146.52
		LESNIAKOWSKI, NORBER	г \$	146.52
	VER STEEG, ALLEN J Reim Monthly Health	Prem	HEALTH PREM	147.76
		VER STEEG, ALLEN J	\$	147.76
	HACKNEY, GARY Reim Monthly Health	Prem	HEALTH PREM	511.16
		HACKNEY, GARY	\$	511.16
	TOL, HAROLD Reim Monthly Health	Prem	HEALTH PREM	153.53
		TOL, HAROLD	\$	153.53
	BANKSTON, GARY Reim Monthly Health	Prem	HEALTH PREM	153.53
		BANKSTON, GARY	\$	153.53

For 11	:: ZFIR TREASURER ./01/2022 ~ 11/30/202	Inland Empire Utilit 2 Treasurer Report	Lies Agency	Page 44 Date 12/19/2022
Check	Payee / Description			Amount
ACH	ATWATER, RICHARD Reim Monthly Health	Prem ATWATER, RICHARD	HEALTH PREM	149.00 149.00
ACH	FIESTA, PATRICIA Reim Monthly Health	Prem	HEAL/TH PREM	302.53
		FIESTA, PATRICIA	\$ 	302.53
ACH	CARAZA, TERESA Reim Monthly Health		HEALTH PREM	2.27
		CARAZA, TERESA	\$	2.27
ACH	ANDERSON, JOHN L Reim Monthly Health	Prem	HEALTH PREM	456.06
		ANDERSON, JOHN L	\$	456.06
ACH	SANTA CRUZ, JACQUEL Reim Monthly Health		HEALTH PREM	727.09
		SANTA CRUZ, JACQUELY	TN \$	727.09
ACH	HECK, ROSELYN Reim Monthly Health	Prem	HEALTH PREM	2.27
		HECK, ROSELYN	\$	2.27
ACH	SOPICKI, LEO Reim Monthly Health	Prem	HEALTH PREM	295.52
		SOPICKI, LEO	\$	295.52
ACH	GOSE, ROSEMARY Reim Monthly Health	Prem	HEALTH PREM	149.00
		GOSE, ROSEMARY	\$	149.00
ACH	KEHL, BARRETT Reim Monthly Health	Prem	HEALTH PREM	149.00
		KEHL, BARRETT	\$	149.00
ACH	RITCHIE, JANN Reim Monthly Health	Prem	HEALTH PREM	149.00
		RITCHIE, JANN	\$	149.00
ACH	LONG, ROCKWELL DEE Reim Monthly Health	Prem	HEALTH PREM	362.16
		LONG, ROCKWELL DEE	\$	362.16
ACH	FATTAHI, MIR Reim Monthly Health	Prem	HEALTH PREM	149.00
		FATTAHI, MIR	\$	149.00

Report For 11	: ZFIR TREASURER /01/2022 ~ 11/30/202	Inland Empire Utilit 2 Treasurer Report	ies Agency	Page 45 Date 12/19/2022
Check	Payee / Description			Amount
ACH	VERGARA, FLORENTINO Reim Monthly Health		HEALTH PREM	302.53 302.53
ACH	WALL, DAVID Reim Monthly Health	Prem WALL, DAVID	HEALTH PREM	151.27 151.27
ACH	CHUNG, MICHAEL Reim Monthly Health	Prem CHUNG, MICHAEL	HEALTH PREM	151.27 151.27
ACH	ADAMS, PAMELA Reim Monthly Health	Prem ADAMS, PAMELA	HEALTH PREM	2.27
ACH	BLASINGAME, MARY Reim Monthly Health	Prem BLASINGAME, MARY	HEALTH PREM	153.53 153.53
ACH	ANDERSON, KENNETH Reim Monthly Health	Prem ANDERSON, KENNETH	HEALTH PREM	151.27 151.27
ACH	MOE, JAMES Reim Monthly Health	Prem MOE, JAMES	HEALTH PREM	2.27 2.27
ACH	POLACEK, KEVIN Reim Monthly Health	Prem POLACEK, KEVIN	HEALTH PREM	719.78 719.78
ACH	ELROD, SONDRA Reim Monthly Health	Prem ELROD, SONDRA	HEALTH PREM	151.27 151.27
ACH	FRAZIER, JACK Reim Monthly Health	Prem FRAZIER, JACK	HEALTH PREM	2.27 2.27
	HOAK, JAMES Reim Monthly Health	Prem HOAK, JAMES	HEALTH PREM	149.00 149.00
	DEZHAM, PARIVASH Reim Monthly Health	Prem	HEALTH PREM	2.27

	: ZFIR_TREASURER /01/2022 ~ 11/30/202		ies Agency	Page 46 Date 12/19/2022
Check	Payee / Description			Amount
		DEZHAM, PARIVASH	\$	2.27
ACH	FOLEY III, DANIEL J Reim Monthly Health		HEALTH PREM	2.27
		FOLEY III, DANIEL J.	\$	2.27
ACH	CLEVELAND, JAMES Reim Monthly Health	Prem	HEALTH PREM	149.00
		CLEVELAND, JAMES	\$	149.00
ACH	LANGNER, CAMERON Reim Monthly Health	Prem	HEALTH PREM	430.80
		LANGNER, CAMERON	\$	430.80
ACH	HAMILTON, LEANNE Reim Monthly Health	Prem	HEALTH PREM	2.27
		HAMILTON, LEANNE	\$	2.27
ACH	HOOSHMAND, RAY Reim Monthly Health	Prem	HEALTH PREM	149.00
		HOOSHMAND, RAY	\$	149.00
ACH	SCHLAPKOHL, JACK Reim Monthly Health	Prem	HEALTH PREM	149.00
		SCHLAPKOHL, JACK	\$	149.00
ACH	POOLE, PHILLIP Reim Monthly Health	Prem	HEALTH PREM	210.89
		POOLE, PHILLIP	\$	210.89
ACH	ADAMS, BARBARA Reim Monthly Health	Prem	HEALTH PREM	147.76
		ADAMS, BARBARA	\$	147.76
ACH	RUESCH, GENECE Reim Monthly Health	Prem	HEALTH PREM	153.53
		RUESCH, GENECE	\$	153.53
	VANDERPOOL, LARRY Reim Monthly Health	Prem	HEALTH PREM	568.24
		VANDERPOOL, LARRY	\$	568.24
	AMBROSE, JEFFREY Reim Monthly Health	Prem	HEALTH PREM	302.53
		AMBROSE, JEFFREY	\$	302.53
	MERRILL, DIANE Reim Monthly Health	Prem	HEALTH PREM	569.48

For 11	/01/20 2 2 ~ 11/30/202	2 Treasurer Report	ties Agency	Page 47 Date 12/19/20
Check	Payee / Description			Amou
		MERRILL, DIANE	\$	569.4
ACH	HOUSER, ROD Reim Monthly Health	Prem	HEALTH PREM	717.2
		HOUSER, ROD	\$	717.2
ACH	RUSSO, VICKI Reim Monthly Health	Prem	HEALTH PREM	210.8
		RUSSO, VICKI	\$	210.8
ACH	HUSS, KERRY Reim Monthly Health	Prem	HEALTH PREM	989.9
		HUSS, KERRY	\$	989.9
ACH	BINGHAM, GREGG Reim Monthly Health	Prem	HEALTH PREM	153.5
		BINGHAM, GREGG	\$	153.5
ACH	CHARLES, DAVID Reim Monthly Health	Prem	HEALTH PREM	149.0
		CHARLES, DAVID	\$	149.0
ACH	ALVARADO, ROSEMARY Reim Monthly Health	Prem	HEALTH PREM	153.5
		ALVARADO, ROSEMARY	\$	153.53
ACH	BARELA, GEORGE Reim Monthly Health	Prem	HEALTH PREM	149.0
		BARELA, GEORGE	\$	149.00
ACH	FETZER, ROBERT Reim Monthly Health	Prem	HEALTH PREM	719.78
		FETZER, ROBERT	\$	719.78
ACH	SPAETH, ERIC Reim Monthly Health	Prem	HEALTH PREM	2.2
		SPAETH, ERIC	\$	2.2
ACH	DAVIS, MARTHA Reim Monthly Health	Prem	HEALTH PREM	2.27
		DAVIS, MARTHA	\$	2.2
ACH	BRULE, CHRISTOPHER Reim Monthly Health	Prem	HEALTH PREM	210.89
		BRULE, CHRISTOPHER	\$	210.89

Report For 11	: ZFIR TREASURER ./01/2022 ~ 11/30/202	Inland Empire Utili 2 Treasurer Report	ties Agency	Page 48 Date 12/19/2022
Check	Payee / Description			Amount
	Reim Monthly Health	Prem	HEALTH PREM	362.16
		ROOS, JAMES	\$	362.16
ACH	MULLANEY, JOHN	Dacom	HEALTH PREM	250.00
	Reim Monthly Health			359.89 359.89
ACH	VAT ENTERTED A DARFTER	MULLANEY, JOHN	\$	339.65
ACH	VALENZUELA, DANIEL Reim Monthly Health	Prem	HEALTH PREM	570.78
		VALENZUELA, DANIEL	\$	570.78
ACH	PACE, BRIAN	Dream	HEALTH PREM	420.49
	Reim Monthly Health			420.48
7 (11	WING TOGERN	PACE, BRIAN	\$	420.48
ACH	KING, JOSEPH Reim Monthly Health	Prem	HEALTH PREM	149.00
		KING, JOSEPH	\$	149.00
ACH	VILLALOBOS, HECTOR	Draw	TIDAT OUT DOGA	210.00
	Reim Monthly Health		HEALTH PREM	210.89 210.89
7 CIT		VILLALOBOS, HECTOR	\$	210.89
ACH	BAXTER, KATHLEEN Reim Monthly Health	Prem	HEALTH PREM	210.89
		BAXTER, KATHLEEN	\$	210.89
ACH	PENMAN, DAVID Reim Monthly Health	Dram	HEALTH PREM	570.78
	Reim Monthly hearth	PENMAN, DAVID	AEADIN FREM	570.78
A CULT	ANGTED DIGUADD	FEMILAM, DAVID	¥	370.78
ACH	ANGIER, RICHARD Reim Monthly Health	Prem	HEALTH PREM	570.78
		ANGIER, RICHARD	\$	570.78
ACH	MERRILL, DEBORAH Reim Monthly Health	Dram	HEALTH PREM	153.53
	Reim Monthly Hearth	MERRILL, DEBORAH	\$	153.53
7.00	OLDEN VDICTINE	MERRIDI, DEBORAR	-	133.33
ACH	O'DEA, KRISTINE Reim Monthly Health	Prem	HEALTH PREM	151.27
		O'DEA, KRISTINE	\$	151.27
ACH	OAKDEN, LISA	Dram	HEALTH PREM	719.78
	Reim Monthly Health	OAKDEN, LISA	S	719.78
		OUVDEN' TIDY	ب 	119.10

	: ZFIR_TREASURER /01/2022 ~ 11/30/202		ities Agency	Page 49 Date 12/19/2022
Check	Payee / Description			Amount
ACH	LAUGHLIN, JOHN Reim Monthly Health	Prem LAUGHLIN, JOHN	HEALTH PREM	149.00 149.00
ACH	HUGHBANKS, ROGER Reim Monthly Health	Prem HUGHBANKS, ROGER	HEALTH PREM	210.89 210.89
ACH	SPENDLOVE, DANNY Reim Monthly Health	Prem SPENDLOVE, DANNY	HEALTH PREM	151.27 151.27
ACH	HOULIHAN, JESSE Reim Monthly Health	Prem HOULIHAN, JESSE	HEALTH PREM	362.16 362.16
ACH	WARMAN, EVELYN Reim Monthly Health	Prem WARMAN, EVELYN	HEALTH PREM	2.27
ACH	HERNANDEZ, DELIA Reim Monthly Health	Prem HERNANDEZ, DELIA	HEALTH PREM	210.89 210.89
ACH	GUARDIANO, GARY Reim Monthly Health	Prem GUARDIANO, GARY	HEALTH PREM	151.27 151.27
ACH	POMERLEAU, THOMAS Reim Monthly Health	Prem POMERLEAU, THOMAS	HEALTH PREM	2.27
ACH	BARRER, SATURNINO Reim Monthly Health	Prem BARRER, SATURNINO	HEALTH PREM	359.89 359.89
ACH	LACEY, STEVEN Reim Monthly Health	Prem LACEY, STEVEN	HEALTH PREM	786.72 786.72
ACH	MILLS, JOHN Reim Monthly Health	Prem MILLS, JOHN	HEALTH PREM \$	2.27 2.27
ACH	REED, RANDALL Reim Monthly Health	Prem REED, RANDALL	HEALTH PREM	719.78 719.78

Report: ZFIR TREASURER Inland Empire Utilities Agency For 11/01/2022 ~ 11/30/2022 Treasurer Report				Page 50 Date 12/19/2022
Check	Payee / Description			Amount
ACH	RAMIREZ, REBECCA Reim Monthly Health	Prem RAMIREZ, REBECCA	HEALTH PREM	359.89 359.89
ACH	RAZAK, HALLA Reim Monthly Health	Prem RAZAK, HALLA	HEALTH PREM	149.00 149.00
ACH	OSBORN, CINDY L Reim Monthly Health	Prem OSBORN, CINDY L	HEALTH PREM	359.89 359.89
ACH	FESTA, GARY Reim Monthly Health	Prem FESTA, GARY	HEALTH PREM	279.53 279.53
ACH	MENDEZ, DAVID G Reim Monthly Health	Prem MENDEZ, DAVID G	HEALTH PREM	362.16 362.16
ACH	DELGADO, FLOR MARIA Reim Monthly Health		HEALTH PREM	149.00 149.00
ACH	GROENVELD, NELLETJE Reim Monthly Health	Prem GROENVELD, NELLETJE	HEALTH PREM	210.89 210.89
ACH	BATONGMALAQUE, CHARI Reim Monthly Health		HEALTH PREM	362.16 362.16
ACH	BOBBITT, JOHN Reim Monthly Health	Prem BOBBITT, JOHN	HEALTH PREM	149.00 149.00
	NEIGHBORS, CLAUDIA Reim Monthly Health	Prem NEIGHBORS, CLAUDIA	HEALTH PREM	300.27 300.27
	CHENG, TINA Y Reim Monthly Health	Prem CHENG, TINA Y	HEALTH PREM	153.53 153.53
	JACKSON, PATRICIA M Reim Monthly Health	Prem	HEALTH PREM	151.27

	: ZFIR TREASURER /01/2022 ~ 11/30/202		cies Agency	Page 51 Date 12/19/2022
Check	Payee / Description			Amount
		JACKSON, PATRICIA M	\$	151.27
ACH	GIBSON, CONSTANCE A Reim Monthly Health		HEALTH PREM	149.00
		GIBSON, CONSTANCE A	\$	149.00
ACH	GU, JASON Reim Monthly Health	Prem	HEALTH PREM	151.27
		GU, JASON	\$	151.27
ACH	KOPP, LINDA L Reim Monthly Health	Prem	HEALTH PREM	2.27
		KOPP, LINDA L	\$	2.27
ACH	SCHERCK, JOHN Reim Monthly Health	Prem	HEALTH PREM	359.89
		SCHERCK, JOHN	\$	359.89
ACH	WOODRUFF, APRIL F Reim Monthly Health	Prem	HEALTH PREM	2.27
		WOODRUFF, APRIL F	\$	2.27
ACH	BUCHANAN, JAMES S Reim Monthly Health	Prem	HEALTH PREM	149.00
		BUCHANAN, JAMES S	\$	149.00
ACH	LUCAS, LARRY Reim Monthly Health	Prem	HEALTH PREM	149.00
		LUCAS, LARRY	\$	149.00
ACH	LOPEZ, MARK A Reim Monthly Health	Prem	HEALTH PREM	359.89
		LOPEZ, MARK A	\$	359.89
ACH	SANTA CRUZ, VICTOR Reim Monthly Health	Prem	HEALTH PREM	578.09
		SANTA CRUZ, VICTOR	\$	578.09
ACH	TRAUGOTT, JEFFREY P Reim Monthly Health	Prem	HEALTH PREM	151.27
		TRAUGOTT, JEFFREY P	\$	151.27
	RIVERA, VINCENT J Reim Monthly Health	Prem	HEALTH PREM	302.53
		RIVERA, VINCENT J	\$	302.53
	DOAN, KHANH V Reim Monthly Health	Prem	HEALTH PREM	719.78

For 11	: ZFIR TREASURER /01/2022 ~ 11/30/202	Inland Empire Utilit 2 Treasurer Report	les Agency	Page 52 Date 12/19/20
Check	Payee / Description			Amou
		DOAN, KHANH V	\$	719.7
ACH	ARGUELLES, ALEX Reim Monthly Health	Prem	HEALTH PREM	786.7
		ARGUELLES, ALEX	\$	786.7
ACH	PROCTOR, CRAIG Reim Monthly Health	Prem	HEALTH PREM	570.7
		PROCTOR, CRAIG	\$	570.7
ACH	STONE, VICTORIA L Reim Monthly Health	Prem	HEALTH PREM	570.78
		STONE, VICTORIA L	\$	570.7
ACH	KREIMEYER, CARL L Reim Monthly Health	Prem	HEALTH PREM	359.8
		KREIMEYER, CARL L	\$	359.8
ACH	CHAVEZ, NESTOR Reim Monthly Health	Prem	HEALTH PREM	359.8
		CHAVEZ, NESTOR	\$	359.8
ACH	CUNNINGHAM, RICHARD Reim Monthly Health		HEALTH PREM	151.2
		CUNNINGHAM, RICHARD	A \$	151.2
ACH	MCCHRISTY, KAREN Reim Monthly Health	Prem	HEALTH PREM	151.2
		MCCHRISTY, KAREN	\$	151.2
ACH	ROSALES, TIMOTEO P Reim Monthly Health	Prem	HEALTH PREM	719.78
		ROSALES, TIMOTEO P	\$	719.78
ACH	PELLY, GARY Reim Monthly Health	Prem	HEALTH PREM	147.76
		PELLY, GARY	\$	147.76
ACH	GUTIERREZ, MICHAEL (Reim Monthly Health		HEALTH PREM	153.53
		GUTIERREZ, MICHAEL C	\$	153.53
ACH	ROBISON, JOHN Reim Monthly Health	Prem	HEALTH PREM	149.00
		ROBISON, JOHN	\$	149.00

	: ZFIR TREASURER _/01/2022 ~ 11/30/202		ies Agency	Page 53 Date 12/19/2022
Check	Payee / Description	L		Amount
	Reim Monthly Health	Prem	HEALTH PREM	302.53
		DELZER, HARLAN D	\$	302.53
ACH	OAKDEN, SCOTT A Reim Monthly Health	Drom	HEALTH PREM	570.78
	Reim Monchity Hearth	OAKDEN, SCOTT A	\$	570.78
ACH	HEIN, DAVID J	OADEN, SCOIL A	٧	370.76
ACII	Reim Monthly Health	Prem	HEALTH PREM	210.89
		HEIN, DAVID J	\$	210.89
ACH	VALENCIA, CHRISTINA Reim Monthly Health		HEALTH PREM	210.89
	Reim Monenty mearth	VALENCIA, CHRISTINA	\$	210.89
ACH	FRESQUEZ, ADRIAN	VALLEYCLA, CHILDILIVA	٣	210.03
11011	Reim Monthly Health	Prem	HEALTH PREM	359.89
		FRESQUEZ, ADRIAN	\$	359.89
ACH	MALDONADO, ARTHUR Reim Monthly Health	Prem	HEALTH PREM	2.27
	1.02.11.7 1.002.01.1	MALDONADO, ARTHUR	\$	2,27
ACH	SARMIENTO, JESSICA			
	Reim Monthly Health	Prem	HEALTH PREM	210.89
		SARMIENTO, JESSICA	\$	210.89
ACH	VANBREUKELEN, ALBER' Reim Monthly Health	T Prem	HEALTH PREM	149.00
	-	VANBREUKELEN, ALBERT	\$	149.00
ACH	O'BRIEN, MICHELLE			
	Reim Monthly Health	Prem	HEALTH PREM	204.01
		O'BRIEN, MICHELLE	\$	204.01
ACH	AVILA, GLORIA Reim Monthly Health	Prem	HEALTH PREM	210.89
		AVILA, GLORIA	\$	210.89
ACH	HOBBS, GARY B			
	Reim Monthly Health		HEALTH PREM	153.53
		HOBBS, GARY B	\$ 	153.53
ACH	MALKANI, SURESH Reim Monthly Health	Prem	HEALTH PREM	359.89
	_	MALKANI, SURESH	\$	359.89

	: ZFIR_TREASURER /01/2022 ~ 11/30/202		Empire Utilit surer Report	ties Ag	gency	Page Date	54 12/19/2022
Check	Payee / Description	L					Amount
ACH	JONES, ALLAN D Reim Monthly Health	Prem		HEALT	TH PREM		210.89
		JONES,	ALLAN D		\$		210.89
ACH	NORIEGA, MANUAL Reim Monthly Health	Prem		HEALT	H PREM		210.89
		NORIEG	A, MANUAL		\$		210.89
ACH	KLING, WANDA Reim Monthly Health	Prem		HEALT	H PREM		359.89
		KLING,	WANDA		\$		359.89
ACH	RUSSO, EFRAIN Reim Monthly Health	Prem		HEALT	H PREM		2.27
		RUSSO,	EFRAIN		\$		2.27
ACH	U S BANK *4246044555646425	11/22		5564-	6425 11/		97,519.90
		U S BAI	1K		\$		97,519.90
ACH	EMPOWER RETIREMENT P/R 22 11/4/22 Defe	rred Con	mp	HR	0109200		86,155.35
		EMPOWER	R RETIREMENT		\$		86,155.35
ACH	EMPOWER RETIREMENT P/R 23 11/18/22 Def	erred Co	qmo	HR	0109400		86,497.24
		EMPOWER	R RETIREMENT		\$		86,497.24

Grand Total Payment Amount: \$ 16,202,915.49

Attachment 2D

Vendor Wires (excludes Payroll)

	: ZFIR_TREASURER /01/2022 ~ 11/30/202		ities A	gency	Page Date	1 12/19/2022
Check	Payee / Description					Amount
Wire	AUBIN LTD Wire Fee For Inv PF Down Pymt \$769.50 E			K 110-WIR K 110		50.00- 769.50
		AUBIN LTD		\$		719.50
Wire	STATE DISBURSEMENT P/R 22 11/4/22	UNIT	HR	0109200		1,629.68
		STATE DISBURSEMENT	UNIT	\$		1,629.68
Wire	EMPLOYMENT DEVELOPM P/R 22 11/4/22 Taxes P/R 22 11/4/22 Taxes	S	HR HR	0109200 0109200		73,016.29 13,765.09
		EMPLOYMENT DEVELOPM	ENT DE	PARTM\$		86,781.38
Wire	INTERNAL REVENUE SE P/R 22 11/4/22 Taxes		HR	0109200	_ 3	67,983.76
		INTERNAL REVENUE SE	ERVICE	\$	3	67,983.76
Wire	PUBLIC EMPLOYEES RET P/R 22 11/4 PERS Ad P/R 22 11/4/22 PERS		P/R : HR	22 11/4 A 0109200		1,217.85- 11,226.98
		PUBLIC EMPLOYEES RE	TIREME	NT SY\$	2	10,009.13
Wire	EMPLOYMENT DEVELOPMI P/R DIR 11 11/10/22		HR	0109300		406.99
		EMPLOYMENT DEVELOPM	ENT DE	PARTM\$		406.99
Wire	INTERNAL REVENUE SEP P/R DIR 11 11/10/22		HR	0109300		2,618.44
		INTERNAL REVENUE SE	RVICE	\$		2,618.44
Wire	STATE DISBURSEMENT (P/R 23 11/18/22 P/R 23 11/18/22 ADJ	NIT	HR 11182	0109400 22 ADJ		1,629.68 607.50
		STATE DISBURSEMENT	UNIT	\$		2,237.18
Wire	EMPLOYMENT DEVELOPME P/R 23 11/18/22 Taxe P/R 23 11/18/22 Taxe	es	HR HR	0109400 0109400		13,636.05 75,682.21
		EMPLOYMENT DEVELOPM	ENT DE	PARTM\$		89,318.26
Wire	INTERNAL REVENUE SEF P/R 23 11/18/22 Taxe		HR	0109400	3	73,836.11
		INTERNAL REVENUE SE	RVICE	\$	3	73,836.11
Wire	PUBLIC EMPLOYEES RETP/R 23 11/18 PERS ACTION P/R 23 11/18/22 PERS	łj	P/R 2 HR	23 11/18 0109400		1,275.44- 12,928.24

Report For 11	Report: ZFIR TREASURER Inland Empire Utilities Agency For 11/01/2022 ~ 11/30/2022 Treasurer Report		
Check	Payee / Description	Amount	
	PUBLIC EMPLOYEES RETIREMENT SY\$	211,652.80	
Wire	PUBLIC EMPLOYEES' RETIREMENT S 11/22 Health Ins-Board 16971720 11/2 11/22 Health Ins-Retirees, Employees 16971716 11/2		
	PUBLIC EMPLOYEES' RETIREMENT S\$	304,476.78	
Wire	CALPERS CA Employers's Retiree Benefit Trust 111722	4,500,000.00	
	CALPERS \$	4,500,000.00	
Wire	METROPOLITAN WATER DISTRICT September 2022 Water Purchase 10904	3,984,616.70	
	METROPOLITAN WATER DISTRICT \$	3,984,616.70	
Wire	STATE BOARD OF EQUALIZATION 10/22 Sales Tax Deposit 23784561 10/2	13,098.00	
	STATE BOARD OF EQUALIZATION \$	13,098.00	

Grand Total Payment Amount: \$ 10,149,384.71

Attachment 2E

Payroll-Net Pay-Directors

INLAND EMPIRE UTILITIES AGENCY

Ratification of Board of Directors

Payroll for November 11 ,2022 Presented at Board Meeting on January 18, 2023

DIRECTOR NAME	GROSS PAYROLL	NET PAYROLL
Jasmin Hall	\$3,368.71	\$2,103.63
Marco A. Tule	\$2,992.30	\$1,342.12
Michael Camacho	\$4,652.76	\$1,695.10
Steven J. Elie	\$3,497.79	\$1,074.30
Paul Hofer	\$0.00	\$0.00
TOTALS	\$14,511.56	\$6,215.15

	Count	Amount
TOTAL EFTS PROCESSED	4	\$6,215.15
TOTAL CHECKS PROCESSED	0	\$0.00
CHECK NUMBERS USED	N/	/A

DIRECTOR PAYSHEET IEUA/MWD SAWPA (alternate) 1 of 2

MICHAEL CAMACHO EMPLOYEE NO.: 1140

ACCOUNT NO.: 10200-120100-100000-501010

OCTOBER 2022

DATE	TYPE OF MEETING	ATTENDANCE	TOTAL COMPENSATION
10/4/2022	IEUA - Meeting w/GM Deshmukh	Yes (staff)	\$0.00
10/6/2022	IEUA-Southern Coalition/Inland Caucus Mtg Conference Call	Yes	\$260.00
10/10/2022	MWD - Committee Meetings via Zoom	Yes	\$260.00
10/11/2022	MWD - Committee Meetings and Board Meeting Inperson	Yes	\$260.00
10/12/2022	IEUA - CBP Ad Hoc Committee Meeting via MS Teams	Yes	\$260.00
10/19/2022	IEUA – IEUA Board Meeting via MS Teams	Yes	\$260.00
10/24/2022	IEUA- Lunch Meeting & Tour with Stantec	Yes	\$260.00
10/25/2022	MWD - Committee Meetings via Zoom	Yes	\$260.00
10/26/2022	IEUA - Southern California Salinity Coalition One Water Salinity Management Innovation Summit	Yes	\$260.00
10/27/2022	MWD - Director's Meeting w/MWD Staff via Zoom	Yes	\$260.00
10/28/2022	MWD - Meeting w/incoming Chair Adan Ortega, GM Adel Hagekhalil in Fullerton re MWD matters	Yes	\$260.00

TOTAL REIMBURSEMENT

\$2,600.00

TOTAL MEETINGS ATTENDED

11

TOTAL MEETINGS PAID

10

Director's Signature

Michael Camacho, Vice President

Approved by: Shivaji Deshmukh

DIRECTOR PAYSHEET IEUA/MWD SAWPA (alternate) 2 of 2

NOTE:

IEUA/MWD/IERCA

Up to 10 days of service per month per Ordinance No. 107, including MWD meetings at \$260.00 (eff. 07/01/19). IEUA pays both primary and alternate for attendance.

SAWPA

Up to 10 days of service per month per Ordinance No. 107 (i.e., \$20.00 – difference between SAWPA (\$240.00 (eff. 2/2022) and Agency meetings \$260.00 (eff. 7/01/19), including MWD meetings. SAWPA pays both primary and alternate for attendance, including mileage.

DIRECTOR PAYSHEET IEUA/CBWM/CBWB CDA/Regional Policy Cte (alternate) 1 of 2

STEVEN J. ELIE

EMPLOYEE NO.: 1175

ACCOUNT NO.: 10200-120100-100000-501010

OCTOBER 2022

DATE	TYPE OF MEETING	ATTENDANCE	TOTAL COMPENSATION
10/4/2022	IEUA - Meeting w/City of Montclair Mayor and CM and MVWD GM and President	Yes	\$260.00
10/5/2022	IEUA- San Bernardino State of the County	Yes	\$260.00
10/12/2022	IEUA-CBP Ad Hoc Committee Meeting via MS Teams	Yes	\$260.00
10/13/2022	IEUA - Three Valleys Municipal Water District Leadership Breakfast	Yes	\$260.00
10/14/2022	IEUA - SCWC Executive Committee Meeting via Zoom	Yes	\$260.00
10/19/2022	IEUA – IEUA Board Meeting In-Person	Yes	\$260.00
10/27/2022	IEUA – Southern California Water Coalition Annual Meeting & Dinner	Yes	\$260.00

TOTAL REIMBURSEMENT

\$1,820.00

TOTAL MEETINGS ATTENDED

7

TOTAL MEETINGS PAID

7

Director's Signature

Steven J. Elie, President

1. Eln

Approved by: Shivaji Deshmukh

NOTE:

IEUA

Up to 10 days of service per month per Ordinance No. 107, including MWD meetings at \$260.00 (eff. 07/01/19). IEUA pays both primary and alternate for attendance.

CBWM

Up to 10 days of service per month per Ordinance No. 107, including MWD meetings at \$260.00 (eff. 7/01/19). IEUA pays both primary and alternate for attendance. (i.e., \$135.00 - difference between Watermaster \$125.00 and Agency meetings \$260.00 (eff. 7/01/19). Chino Basin Watermaster does not compensate an alternate Director unless the alternate Director is attending on behalf of an absent primary Director. In accordance to Ordinance No. 98, Section 1, (i) Attendance at any meeting provided for under Sections 1.b,c,e, and f, shall also include payment to both the primary representative and the alternate representative to said body if they both attend said meeting. Record full amount on timesheet for attendance by alternates.

DIRECTOR PAYSHEET IEUA/CBWM/CBWB CDA/Regional Policy Cte (alternate) 2 of 2

CDA

Up to 10 days of service per month per Ordinance No. 107, (i.e., \$120.00 - difference between CDA (\$150 and Agency meetings \$260.00 (eff. 7/01/19), including MWD meetings. CDA pays directly to IEUA. Record full amount on timesheet. CDA pays both primary and alternate for attendance.

CBWB

Up to 10 days of service per month per Ordinance No. 107 (i.e., \$160.00 - difference between CBWB (\$100.00 and Agency meetings \$260.00 (eff. 7/01/19)), including MWD meetings. CBWB pays directly to IEUA. Record full amount on timesheet.

Regional Policy Committee

Up to 10 days of service per month per Ordinance No. 107, including MWD meetings at \$260.00 (eff. 07/01/19.) IEUA pays Regional Policy Committee members (total amount of \$260.00, should reflect on timesheet).

*Decline IEUA portion of CBWM

IEUA DIRECTOR PAYSHEET IEUA\IERCA CBWB (alternate) 1 of 2

JASMIN A. HALL EMPLOYEE NO.: 1256

ACCOUNT NO.: 10200-120100-100000-501010

OCTOBER 2022

DATE	TYPE OF MEETING	ATTENDANCE	TOTAL COMPENSATION
10/3/2022	IEUA - SCWC Legislative Task Force Meeting via Zoom	Yes	\$260.00
10/5/2022	IEUA - CWA at 50 - What's Next for California Clean Water Laws? Webinar via Zoom	Yes	\$260.00
10/5/2022	IEUA - Meeting w/IEUA Staff re CARB Fleet Vehicle Regulations	Yes (staff)	\$0.00
10/6/2022	IEUA - SCWC's What Matters Webinar Series - A Collaborative Approach to Colorado River Management	Yes	\$260.00
10/6/2022	IEUA - Right to Breathe Webinar via Zoom	Yes (same day)	\$0.00
10/9/2022	IEUA - WEFTEC 2022 95th Annual Technical Exhibition & Conference	Yes	\$260.00
10/10/2022	IEUA - WEFTEC 2022 95th Annual Technical Exhibition & Conference	Yes	\$260.00
10/11/2022	IEUA - WEFTEC 2022 95th Annual Technical Exhibition & Conference	Yes	\$260.00
10/13/2022	IEUA - Three Valleys Municipal Water District's Leadership Breakfast	Yes	\$260.00
10/13/2022	IEUA - 2022 Mayors Water Council Meeting	Yes (same day)	\$0.00
10/14/2022	IEUA - 2022 Mayors Water Council Meeting	Yes	\$260.00
10/17/2022	IEUA - ASBCSD General Membership Meeting	Yes	\$260.00
10/18/2022	IEUA - WEEA Leadership Roundtable via Zoom	Yes	\$260.00

IEUA DIRECTOR PAYSHEET IEUA\IERCA CBWB (alternate) 2 of 2

10/18/2022	IEUA - Check-in Meeting w/GM Deshmukh	Yes (staff)	\$0.00
10/19/2022	IEUA - IEUA Board Meeting via MS Teams	Yes (10 mtgs max)	\$0.00
10/19/2022	IEUA - Fontana USD Career Technical Education Industry Advisory via MS Teams	Yes (same day)	\$0.00
10/20/2022	IEUA -IEWorks Board Meeting via Zoom	Yes (10 mtgs max)	\$0.00

TOTAL REIMBURSEMENT

\$2,600.00

TOTAL MEETINGS ATTENDED

17

TOTAL MEETINGS PAID

10

Director's Signature

Jasm. a. Hall

Jasmin A. Hall, Director

Approved by: Shivaji Deshmukh, General Manager

NOTE:

IEUA/IERCA

Up to 10 days of service per month per Ordinance No. 107, including MWD meetings at \$260.00 (eff. 07/01/19). IEUA pays both primary and alternate for attendance.

CBWB

Up to 10 days of service per month per Ordinance No. 107 (i.e., \$160.00 - difference between CBWB (\$100.00 and Agency meetings \$260.00 (eff. 7/01/19)), including MWD meetings. CBWB pays directly to IEUA. Record full amount on timesheet.

DIRECTOR PAYSHEET IEUA/IERCA 1 of 1

PAUL HOFER

EMPLOYEE NO.: 1349

ACCOUNT NO.: 10200-120100-100000-501010

OCTOBER 2022

DATE	TYPE OF MEETING	ATTENDANCE	TOTAL COMPENSATION
10/13/2022	IEUA - Meeting w/IEUA Federal Advocates via MS Teams	Yes	\$0.00
10/19/2022	IEUA - IEUA Board Meeting via MS Teams	Yes	\$0.00

TOTAL REIMBURSEMENT \$0.00
TOTAL MEETINGS ATTENDED 2
TOTAL MEETINGS PAID 0

NOTE:

IEUA/IERCA

Up to 10 days of service per month per Ordinance No. 107, including MWD meetings at \$260.00 (eff. 07/01/19). IEUA pays both primary and alternate for attendance.

Director Hofer has waived all stipend payments.

Director's Signature

Paul Hofer, Director

Shings Deshmalk
Approved by:

DIRECTOR PAYSHEET IEUA/CDA/SAWPA/Regional Policy Cte IERCA/CBWM (alternate) 1 of 2

MARCO TULE

EMPLOYEE NO.: 1520

ACCOUNT NO.: 10200-120100-100000-501010

OCTOBER 2022

DATE	TYPE OF MEETING	ATTENDANCE	TOTAL COMPENSATION
10/3/2022	IEUA - Monthly Meeting w/City of Ontario CM Porada, GM Burton, City Mgr Ochoa via Zoom	Yes	\$260.00
10/4/2022	SAWPA - SAWPA Commission Meeting via Zoom	Yes	\$260.00
10/4/2022	IEUA - Meeting w/City of Montclair Mayor and CM and MVWD GM and President	Yes (same day)	\$0.00
10/6/2022	CDA - CDA Board Meeting via Zoom	Yes	\$260.00
10/6/2022	IEUA - Regional Sewerage Program Policy Committee Meeting via MS Teams	Yes (same day)	\$0.00
10/12/2022	IEUA- Meeting w/GM Deshmukh, Jimmy Elrod (SW Carpenters), Slaughter (San Bernardino – Riverside Building Trades Council)s via MS Teams	Yes	\$260.00
10/17/2022	IEUA - SAWPA Meeting Prep w/Senior Policy Advisor Cathleen Pieroni	Yes (staff)	\$0.00
10/18/2022	SAWPA - SAWPA Commission Meeting via Zoom	Yes	\$260.00
10/19/2022	IEUA - IEUA Board Meeting In-person	Yes	\$260.00
10/20/2022	IEUA - IEWorks Board Meeting via Zoom	Yes	\$260.00
10/26/2022	IEUA - Chino Basin Water Bank Board Meeting via RingCentral	Yes	\$260.00
10/27/2022	CBWM - Chino Basin WaterMaster Board Meeting	Yes (decline payment)	\$0.00

\$2,080.00	TOTAL REIMBURSEMENT
12	TOTAL MEETINGS ATTENDED

TOTAL MEETINGS PAID

Marco Tule, Director

Director's Signature

Approved by:

Shivaji Deshmukh, General Manager

DIRECTOR PAYSHEET IEUA/CDA/SAWPA/Regional Policy Cte IERCA/CBWM (alternate) 2 of 2

NOTE:

IEUA/IERCA

Up to 10 days of service per month per Ordinance No. 107, including MWD meetings at \$260.00 (eff. 07/01/19). IEUA pays both primary and alternate for attendance.

Regional Policy Committee

Up to 10 days of service per month per Ordinance No. 107, including MWD meetings at \$260.00 (eff. 07/01/19.) IEUA pays Regional Policy Committee members (total amount of \$260.00, should reflect on timesheet).

CDA

Up to 10 days of service per month per Ordinance No. 107, (i.e., \$120.00 - difference between CDA (\$150 and Agency meetings \$260.00 (eff. 7/01/19), including MWD meetings. CDA pays directly to IEUA. Record full amount on timesheet. CDA pays both primary and alternate for attendance

SAWPA

Up to 10 days of service per month per Ordinance No. 107 (i.e., \$20.00 – difference between SAWPA (\$240.00 (eff. 2/2022) and Agency meetings \$260.00 (eff. 7/01/19), including MWD meetings. SAWPA pays both primary and alternate for attendance, including mileage.

CBWM Up to 10

days of service per month per Ordinance No. 107, including MWD meetings at \$260.00 (eff. 7/01/19). IEUA pays both primary and alternate for attendance. (i.e., \$135.00 - difference between Watermaster \$125.00 and Agency meetings \$260.00 (eff. 7/01/19). Chino Basin Watermaster does not compensate an alternate Director unless the alternate Director is attending on behalf of an absent primary Director. In accordance to Ordinance No. 107, Section 1, (i) Attendance at any meeting provided for under Sections 1.b,c,e, and f, shall also include payment to both the primary respreseantive and the alternate representative to said body if they both attend said meeting. Record full amount on timesheet for attendance by alternates.

Attachment 2F

Payroll-Net Pay-Employees

Non-Board Members	PP 22 Checks	PP 22 EFTs	PP 23 Checks	PP 23 EFTs	November
NET PAY TO EE	\$0.00	\$917,916.88	\$0.00	\$940,109.69	\$1,858,026.57

INLAND EMPIRE UTITLIES AGENCY

Payroll for November 4, 2022

Presented at Board Meeting on January 18, 2023

GROSS PAYROLL COSTS			\$1,613,082.38
DEDUCTIONS			(\$695,165.50)
NET PAYROLL			917,916.88
NET PAYROLL BREAKDOWN	CHECKS	EFT	TOTAL
CHECKS USED			
FRANSACTION PROCESSED	0	401	401
AMOUNT	\$0.00	\$917,916.88	\$917,916.88

INLAND EMPIRE UTITLIES AGENCY

Payroll for November 18, 2022

Presented at Board Meeting on January 18, 2023

GROSS PAYROLL COSTS			\$1,646,514.23
DEDUCTIONS			(\$706,404.54)
NET PAYROLL			940,109.69
NET PAYROLL BREAKDOWN	CHECKS	EFT	TOTAL
CHECKS USED			
TRANSACTION PROCESSED	0	404	404
AMOUNT	\$0.00	\$940,109.69	\$940,109.69





Staff's Recommendation

• Approve the total disbursements for the month of November 2022 in the amount of \$28,825,460.19.

The Report on General Disbursements is consistent with *IEUA's Business Goal under Fiscal Responsibility*, specifically safeguarding the Agency's fiscal health to effectively support short-term and long-term needs, while providing the best value for our customers.

CONSENT ITEM 1C



Date: January 18, 2023

To: The Honorable Board of Directors From: Shivaji Deshmukh, General Manager

Committee: Engineering, Operations & Water Resources 01/11/23

Finance & Administration 01/11/23

Executive Contact: Christiana Daisy, Deputy General Manager

Subject: RP-1 and RP-4 Generator Retrofits Construction Contract Change Order

Executive Summary:

Regional Plant No. 4 is equipped with a 2,000 kW diesel generator. The generator provides emergency power to the plant in case of a power failure. Big Sky Electric is under contract to upgrade the obsolete Emergency Modular Control Panel (EMCP). During a site walk with the contractor, the generator breaker was found in the failed position with no alarms in Supervisory Control and Data Acquisition System (SCADA) to notify Operations. If there was a power failure at this time, the generator would not provide power to the facility. Also, during the site walk the power cables from the generator, which power the facility in an emergency, were found to be compromised and must be replaced.

Staff negotiated a change order with Big Sky Electric for the not-to-exceed amount of \$158,000, to be tracked on time and material. If the entire NTE amount is added to the construction contract, the contract will increase from \$175,840 to \$333,840 (90% increase). The change order includes replacing the generator power cables, testing of the generator breaker, and renting a temporary backup generator system for an additional two weeks during installation and testing. In addition, a task order, in the amount of \$32,000, will be issued to Technical Systems, Inc. (TSI), through IEUA's Programming Master Services Agreements, to provide Operations the generator's status on SCADA. These changes will address the safety concern.

Staff's Recommendation:

- 1. Approve the construction contract change order for the RP-1 and RP-4 Generator Retrofits, Project No. EN22034, to Big Sky Electric, for an additional amount of \$158,000, increasing the contract amount to \$333,100 (90%);
- 2. Approve a total project budget augmentation in the amount of \$200,000 to the RP-1 and RP-4 Generator Retrofits, Project No. EN22034, increasing the budget from \$240,000 to \$440,000 in the Regional Operations and Maintenance (10800) Fund; and
- 3. Authorize the General Manager to execute the change order and total project budget increase, subject to non-substantive changes.

Budget Impact Budgeted (Y/N): N Amendment (Y/N): Y Amount for Requested Approval: \$ 200,000

Account/Project Name:

EN22034 RP-1 and RP-4 Generator Retrofits

Fiscal Impact (explain if not budgeted):

If approved, a total project budget augmentation in the amount of \$200,000 will increase the RP-1 and RP-4 Generator Retrofits, Project No. EN22034, from \$240,000 to \$440,000 in the RO (10800) Fund.

Prior Board Action:

On May 18, 2022, the Board of Directors awarded Construction services for RP-1 RP-4 Generator Retrofits, Project No. EN22034, to Big Sky Electric for the not-to-exceed amount of \$175,100.

Environmental Determination:

Statutory Exemption

CEQA exempts a variety of projects from compliance with the statute. This project qualifies for the Common Sense Exemption as defined in Section 15061(b)(3) of the State CEQA Guidelines.

Business Goal:

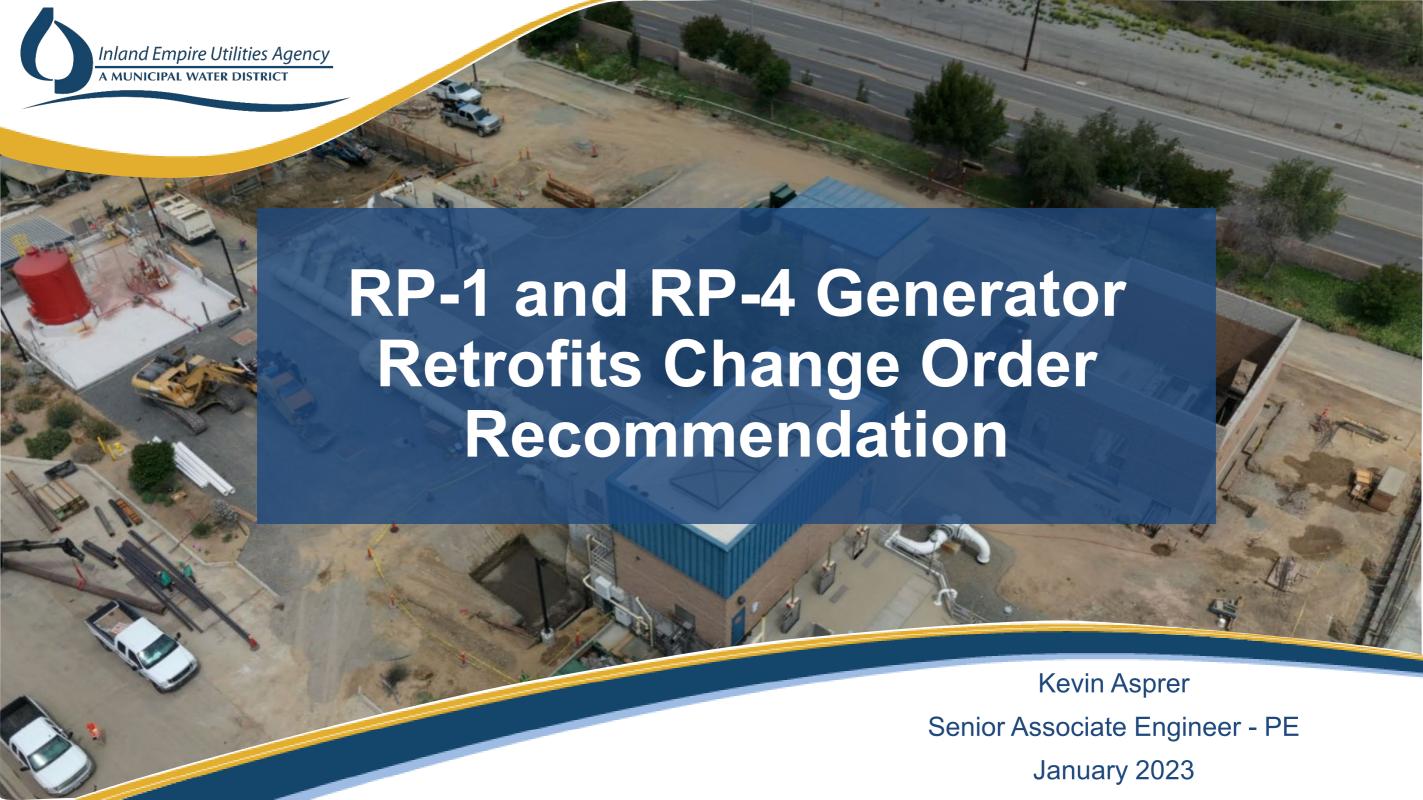
Regional Plant No.1 and Regional Plant No. 4 Generator Retrofits is consistent with IEUA's Business Goal of Wastewater Management specifically the Asset Management objective that IEUA will ensure the treatment facilities are well maintained, upgraded to meet evolving requirements, sustainability managed, and can accommodate changes in regional water use.

Attachments:

Attachment 1 - PowerPoint Presentation

Board-Rec No.: 23014

Attachment 1









Regional Plant No. 4





- Upgrade RP-1 & RP-4 emergency generator Electronic Modular Control Panels (EMCP)
- Installation and testing of rental temporary generator during construction



RP-4 EMCP



RP-4 Emergency Generator






- Breaker tripped no visibility to Operations in SCADA
- Damaged generator power cables feeding RP-4 during a power outage



Tripped RP-4 Generator Breaker



RP-4 Generator Power Cables

Additional Scope



- Generator breaker to be bench tested and cleaned
- Replace 8 sets (32 total) of compromised power and grounding cables
- Clean underground conduits (8 total) of potential debris
- Temporary rental generator for additional two weeks
- SCADA integration of the emergency generator status and alarms





Description	Estimated Cost	Project Milestone	Date
Design	\$30,000	Construction	
IEUA Staff	\$30,000	Construction Contract Award	May 2022
Construction	\$410,000	Initial Construction Completion	January 2023
Big Sky Electric Construction contract	\$175,100	New Construction Completion	March 2023
IEUA Staff	\$26,900		
Contingency (~10%)	\$18,000		
Construction Change Order (this action)	\$158,000		
SCADA Integration Services	\$32,000		
Total Project Cost:	\$440,000		
Current Total Project Budget:	\$240,000		
Total Budget Increase Needed (this action):	\$200,000		

Staff's Recommendation



- Approve the construction contract change order for the RP-1 and RP-4 Generator Retrofits, Project No. EN22034, to Big Sky Electric, for an additional amount of \$158,000, increasing the contract amount to \$333,100 (90%);
- Approve a total project budget augmentation in the amount of \$200,000 to the RP-1 and RP-4 Generator Retrofits, Project No. EN22034, increasing the budget from \$240,000 to \$440,000 in the Regional Operations and Maintenance (10800) Fund; and
- Authorize the General Manager to execute the change order and total project budget increase, subject to non-substantive changes.

The RP-1 and RP-4 Generator Retrofits Project is consistent with *IEUA's business goal of Wastewater Management*, specifically the Asset Management objective that IEUA will ensure the treatment facilities are well maintained, upgraded to meet evolving requirements, sustainability managed, and can accommodate changes in regional water use.

CONSENT ITEM 1D



Date: January 18, 2023

To: The Honorable Board of Directors From: Shivaji Deshmukh, General Manager

Committee: Engineering, Operations & Water Resources 01/11/23

Finance & Administration 01/11/23

Staff Contact: Christiana Daisy, Deputy General Manager

Subject: Preserve Lift Station Improvements Construction Contract Award

Executive Summary:

The Preserve Lift Station was constructed in 2017 by a developer on behalf of the City of Chino to pump wastewater from a new residential tract of homes to the existing Chino Interceptor Sewer in Kimball Avenue. The facility is owned by the City of Chino and operated by Inland Empire Utilities Agency (IEUA) under contract with the City.

The lift station consists of two pumps operated through variable frequency drives (VFDs) and is designed for four pumps at full build-out. Flow rates are anticipated to increase with the construction of proposed developments in the area. This project will install a chopper pump as the station's third pump with a goal of providing increased capacity, redundancy reliability, and reducing rag build-up. The project scope also includes installing a third VFD, programming the existing PLC to accommodate three pumps, and installing air conditioning units for the VFD cabinets.

On November 17, 2022, IEUA received three contractor bids from pre-qualified contractors on the under \$2 million list. Tharsos Inc. was the lowest, responsive, responsible bidder with a bid of \$781,000. The bid was below the engineer's estimate of \$790,000.

Staff's Recommendation:

- 1. Award a construction contract for the Preserve Lift Station Improvements, Project No. EN23066, to Tharsos Inc., for the amount of \$781,000;
- 2. Approve a total project and FY 22/23 project budget augmentation in the amount of \$595,000 to Project No. EN23066 increasing the budget from \$455,000 to \$1,050,000 in the Regional Operations and Maintenance (10800) Fund; and
- 3. Authorize the General Manager to execute the construction contract and budget augmentation, subject to non-substantive changes.

Budget Impact Budgeted (Y/N): Y Amendment (Y/N): Y Amount for Requested Approval: \$ 595,000 Account/Project Name:

EN23066/Preserve Lift Station Improvements

Fiscal Impact (explain if not budgeted):

If approved, a total project and FY 22/23 budget augmentation the amount of \$595,000 will increase the Preserve Lift Station Improvements budget, Project No. EN23066, from \$455,000 to \$1,050,000 in the Regional Operations and Maintenance (10800) Fund.

Prior Board Action:

None.

Environmental Determination:

Statutory Exemption

CEQA exempts a variety of projects from compliance with the statute. This project qualifies for the Common Sense Exemption as defined in Section 15061(b)(3) of the State CEQA Guidelines.

Business Goal:

The Preserve Lift Station Improvements Project is are consistent with the IEUA's Business Goal of Wastewater Management, specifically the Asset Management and Water Quality objectives that IEUA will ensure that systems are well maintained, upgraded to meet evolving requirements, sustainably managed, and accommodate changes in regional water use to protect public health, the environment, and meet anticipated regulatory requirements.

Attachments:

Attachment 1 - PowerPoint

Attachment 2 - Construction Contract

Board-Rec No.: 23011

Attachment 1



Project Location

IEUA Headquarters



Preserve Lift Station City of Chino





Scope

- Install third pump at the lift station
- Install mechanical accessories, electrical and control equipment
- Install a new Variable Frequency Drive
- Remove 3 existing air conditioning units and replace with 4 new units









Contractor Selection

On November 17, 2022, 3 bids were received:

Bidder's Name	Total			
Tharsos, Inc.	\$781,000			
Genesis Construction	\$828,830			
SCW Contracting	\$1,114,000			
Engineer's Estimate	\$790,000			



Project Budget and Schedule

Description	Estimated Cost
Design Services (actual)	\$202,200
Consultant Design Services	\$127,465
IEUA Design Services (actuals)	\$74,735
Construction Services	\$178,566
Engineering Services During Construction	\$100,566
IEUA Construction Services (~10%)	\$78,000
Construction	\$859,000
Construction (this action)	\$781,000
Contingency (~10%)	\$78,000
Total Project Cost*	\$1,239,766
Total Project EN000000066 Budget	\$202,200
Total Project EN23066 Budget	\$455,000
Total Available Budget	\$657,200
Total Project EN23066 Budget Increase (this action)	\$595,000
Total Revised EN23066 Budget	\$1,050,000

Project Milestone	Date			
Construction				
Construction Contract Award	January 2023			
Construction Completion	July 2024			



^{*}Total project cost will be reimbursed by the City of Chino

Staff's Recommendation

- Award a construction contract for the Preserve Lift Station Improvements, Project No. EN23066, to Tharsos Inc., for the amount of \$781,000;
- Approve a total project and FY 22/23 project budget augmentation in the amount of \$595,000 to Project No. EN23066 increasing the budget from \$455,000 to \$1,050,000 in the Regional Operations and Maintenance (10800) Fund; and
- Authorize the General Manager to execute the construction contract and budget augmentation, subject to non-substantive changes.

The Preserve Lift Station Improvements Project is are consistent with the *IEUA's Business Goal of Wastewater Management*, specifically the Asset Management and Water Quality objectives that IEUA will ensure that systems are well maintained, upgraded to meet evolving requirements, sustainably managed, and accommodate changes in regional water use to protect public health, the environment, and meet anticipated regulatory requirements.

Attachment 2

SECTION D - CONTRACT AND RELEVANT DOCUMENTS

<u>1.0</u>	CONTRACT
	THIS CONTRACT, made and entered into thisday of, 20, by and between Tharsos Inc, hereinafter referred to as "CONTRACTOR," and The Inland Empire Utilities Agency,
	a Municipal Water District, located in San Bernardino County, California, hereinafter referred to as "IEUA".
	WITNESSETH:
	That for and in consideration of the promises and agreements hereinafter made and exchanged, IEUA and the CONTRACTOR agree as follows:
	A. CONTRACTOR agrees to perform and complete in a workmanlike manner, all Work required under these Bid Documents FOR Preserve Lift Station Improvements, Project No. EN23066, in accordance with the Bid Documents, and to furnish at their own expense, all labor, materials, equipment, tools, and services necessary, except such materials, equipment, and services as may be stipulated in said Bid Documents to be furnished by IEUA, and to do everything required by this Contract and the said Bid Documents.
	B. For furnishing all said labor, materials, equipment, tools, and services, furnishing and removing all plant, temporary structures, tools and equipment, and doing everything required by this Contract and said Bid Documents; also for all loss and damage arising out of the nature of the Work aforesaid, or from the action of the elements, or from any unforeseen difficulties which may arise during the prosecution of the Work until its acceptance by IEUA, and for all risks of every description connected with the Work; also for all expenses resulting from the suspension or discontinuance of Work, except as in the said Bid Documents are expressly stipulated to be borne by IEUA; and for completing the Work in accordance with the requirements of said Bid Documents, IEUA will pay and said CONTRACTOR shall receive, in full compensation therefore, the price(s) set forth in this Contract.
	C. That IEUA will pay the CONTRACTOR progress payments and the final payment, in accordance with the provisions of the Contract Documents, with warrants drawn on the appropriate fund or funds as required, at the prices bid in the Bidding and Contract Requirements, Section C - Bid Forms and accepted by IEUA, and set forth in this below.
	Total Bid Price \$ Seven hundred eighty-one thousand Dollars.
	and Zero Cents

- **D.** IEUA hereby employs the CONTRACTOR to perform the Work according to the terms of this Contract for the above-mentioned price(s), and agrees to pay the same at the time, in the manner, and upon the conditions stipulated in the said Bid Documents; and the said parties for themselves, their heirs, executors, administrators, successors, and assigns, do hereby agree to the full performance of the covenants herein contained.
- E. The Notice Inviting Bids, Instructions to Bidders, Bid Forms, Information Required of Bidder, Performance Bond, Payment Bond, Contractor's License Declaration, Specifications, Drawings, all General Conditions Special Conditions and all Project Requirements, and all Addenda issued by IEUA with respect to the foregoing prior to the opening of bids, are hereby incorporated in and made part of this Contract, as if fully set forth.
- **F.** The CONTRACTOR agrees to commence Work under this Contract on or before the date to be specified in a written "Notice To Proceed" and to complete said Work to the satisfaction of IEUA <u>five hundred forty-five (545)</u> calendar days after award of the Contract. All Work shall be completed before final payment is made.
- **G.** Time is of the essence on this Contract.
- H. CONTRACTOR agrees that in case the Work is not completed before or upon the expiration of the Contract Time, damage will be sustained by IEUA, and that it is and will be impracticable to determine the actual damage which IEUA will sustain in the event and by reason of such delay, and it is therefore agreed that the CONTRACTOR shall pay to IEUA the amounts as set forth in General Conditions, Section C Changes to the Contract for each day of delay, which shall be the period between the expiration of the Contract Time and the date of final acceptance by IEUA, as liquidated damages and not as a penalty. It is further agreed that the amount stipulated for liquidated damages per day of delay is a reasonable estimate of the damages that would be sustained by IEUA, and the CONTRACTOR agrees to pay such liquidated damages as herein provided. In case the liquidated damages are not paid, the CONTRACTOR agrees that IEUA may deduct the amount thereof from any money due or that may become due to the CONTRACTOR by progress payments or otherwise under the Contract, or if said amount is not sufficient, recover the total amount.
- I. In addition to the liquidated damages, which may be imposed if the CONTRACTOR fails to complete the Work within the time agreed upon, IEUA may also deduct from any sums due or to become due to the CONTRACTOR, penalties and fines for violations of applicable local, state, and federal law.
- **J.** That the CONTRACTOR shall carry Workers' Compensation Insurance and require all subcontractors to carry Workers' Compensation Insurance as required by the California Labor Code.

- K. That the CONTRACTOR shall have furnished, prior to execution of the Contract, two bonds approved by IEUA, one in the amount of one hundred (100) percent of the Contract Price, to guarantee the faithful performance of the Work, and one in the amount of one hundred (100) percent of the Contract Price to guarantee payment of all claims for labor and materials furnished.
- L. The CONTRACTOR hereby agrees to protect, defend, indemnify and hold IEUA and its employees, Engineer, agents, officers, directors, servants and volunteers free and harmless from any and all liability, claims, judgments, costs and demands, including demands arising from injuries or death of persons (including employees of IEUA and the CONTRACTOR) and damage to property, arising directly or indirectly out of the obligation herein undertaken or out of the operations conducted by the CONTRACTOR, its employees agents, representatives or subcontractors under or in connection with this Contract to the fullest extent permitted by law.

The CONTRACTOR further agrees to investigate, handle, respond to, provide defense for and defend any such claims, demands or suit at the sole expense of the CONTRACTOR.

IN WITNESS WHEREOF, The CONTRACTOR and the General Manager of Inland Empire Utilities Agency*, thereunto duly authorized, have caused the names of said parties to be affixed hereto, each in duplicate, the day and year first above written.

M. The CONTRACTOR, by signing the contract does swear under penalty of perjury that no more than one final unappeasable finding of contempt of court by a Federal court has been issued against the CONTRACTOR within the immediately preceding two year period because of the CONTRACTOR's failure to comply with an order of a Federal court which orders the CONTRACTOR to comply with an order of the National Labor Relations Board (Public Contract Code 10296).

Inland Empire Utilities Agency*, San Bernardino County, California.	CONTRACTOR
Ву	Ву
General Manager	
Shivaji Deshmukh	
•	Title

^{*} A Municipal Water District

ACTION ITEM 2A



Date: January 18, 2023

To: The Honorable Board of Directors From: Shivaji Deshmukh, General Manager

Committee: Engineering, Operations & Water Resources 01/11/23

Finance & Administration 01/11/23

Staff Contact: Christiana Daisy, Deputy General Manager

Subject: NSNT Sewer Siphon Replacement Construction Contract Award

Executive Summary:

Due to maintenance issues, the existing siphon located in the North System North Trunk Sewer (NSNT) was experiencing a build-up of solids and odors. The project was launched to relocate the sewer and associated siphon to Hellman Avenue in order to provide a long-term solution to the odor-related issues. The project scope includes installing approximately 3,369 linear feet of 12" sewer pipeline along Hellman Avenue between 5th Street and 8th Street in Rancho Cucamonga. The project will also abandon the siphon while filling it with grout.

On December 1, 2022, Inland Empire Utilities Agency (IEUA) received four bids from pre-qualified general contractors. Ferreira Construction Co. was the lowest, responsive, responsible bidder with a bid of \$2,686,640. The bid was above the Engineer's estimate of \$2,000,000.

During design, a conflict with an existing 2" gas line was identified on Hellman Avenue. To facilitate construction, IEUA decided to relocate the gas line which increased overall project costs. A budget increase in the amount of \$1,387,853 is being requested to account for the total estimated project cost.

Staff's Recommendation:

- 1. Award a construction contract for the NSNT Sewer Siphon Replacement, Project No. EN20064, to Ferreira Construction Co., for the amount of \$2,686,640;
- 2. Approve a total project budget augmentation in the amount of \$1,387,853 to the NSNT Sewer Siphon Replacement, Project No. EN20064, increasing the budget from \$3,112,147 to \$4,500,000 in the Non-Reclaimable Wastewater (10500) Fund; and
- 3. Authorize the General Manager to execute the construction contract and budget augmentation, subject to non-substantive changes.

Budget Impact Budgeted (Y/N): Y Amendment (Y/N): Y Amount for Requested Approval: \$ 1,387,853

Account/Project Name:

EN20064/NSNT Sewer Siphon Replacement

Fiscal Impact (explain if not budgeted):

If approved, a total project budget augmentation the amount of \$1,387,853 will increase the NSNT Sewer Siphon Replacement budget, Project No. EN20064, from \$3,112,147 to \$4,500,000 in the Non-Reclaimable Wastewater (10500) Fund.

Prior Board Action:

On October 21, 2020, the Board of Directors approved the consulting engineering services contract for NSNT Sewer Siphon Replacement, Project No. EN20064, to Michael Baker International in the not-to-exceed amount of \$241,130; and

On October 20, 2021, the Board of Directors approved the collectible work agreement with the So. Cal. Gas Company to relocate an existing 2" gas line in the amount of \$390,156.10.

Environmental Determination:

Statutory Exemption

CEQA exempts a variety of projects from compliance with the statute. This project qualifies for the Common Sense Exemption as defined in Section 15061(b)(3) of the State CEQA Guidelines.

Business Goal:

The NSNT Sewer Siphon Replacement Project is consistent with IEUA's Business Goal of Environmental Stewardship, specifically safeguarding public health and the environment. Staff will control odors at all Agency facilities for the purpose of improving the environment and being a good neighbor to the local community.

Attachments:

Attachment 1 - PowerPoint

Attachment 2 - Construction Contract

Board-Rec No.: 23010

Attachment 1



Location







Scope

- Overcome difficulty in maintaining existing sewer siphon
- Installing 3,369 LF of 12" sewer pipeline to replace siphon
- Existing siphon will be abandoned and filled with grout







Siphon along the Cucamonga Creek Channel to be abandoned



Contractor Selection

On December 1, 2022, four bids were received:

Bidder's Name	Total			
Ferreira Construction Co.	\$2,686,640			
Norstar Plumbing and Engineering, Inc.	\$3,413,013			
W.A. Rasic Construction Company, Inc.	\$3,497,833			
Mladen Buntich Construction Co, Inc.	\$4,850,000			
Engineer's Estimate	\$2,000,000			



Project Budget and Schedule

Description	Estimated Cost		
Design Services (actual)	\$521,179		
Consultant Design Services	\$314,415		
IEUA Design Services	\$206,764		
Gas Line Relocation	\$548,756		
SoCalGas Line Relocation	\$548,756		
Construction Services	\$406,355		
Engineering Services During Construction	\$156,355		
IEUA Construction Services (~10%)	\$250,000		
Construction	\$2,955,240		
Construction (this action)	\$2,686,640		
Contingency (~10%)	\$268,600		
Total Project Cost	\$4,431,530		
Total Project Budget	\$3,112,147		
Total Budget Increase Needed	\$1,387,853		
Revised Total Project Budget	\$4,500,000		

Project Milestone	Date			
Construction				
Construction Contract Award	January 2023			
Construction Completion	March 2024			



Staff's Recommendation

- Award a construction contract for the NSNT Sewer Siphon Replacement, Project No. EN20064, to Ferreira Construction Co., for the amount of \$2,686,640;
- Approve a total project budget augmentation in the amount of \$1,387,853 to Project No. EN20064 increasing the budget from \$3,112,147 to \$4,500,000 in the Non-Reclaimable Wastewater (10500) Fund; and
- Authorize the General Manager to execute the construction contract and budget augmentation, subject to non-substantive changes.

The NSNT Sewer Siphon Replacement Project is consistent with IEUA's **Business Goal of Environmental Stewardship**, specifically safeguarding public health and the environment. Staff will control odors at all Agency facilities for the purpose of improving the environment and being a good neighbor to the local community.



Attachment 2

SECTION D - CONTRACT AND RELEVANT DOCUMENTS

<u>1.0</u>	CONT	RACT			
THIS CONTRACT, made and entered into thisday ofand between Ferreira Construction Co. Inc. dba Ferreira Coastal Construction thereinafter referred to as "CONTRACTOR," and The Inland Empire Utilities a Municipal Water District, located in San Bernardino County, California, hereferred to as "IEUA".					
		WITNESSETH:			
		at for and in consideration of the promises and agreements hereinafter made and changed, IEUA and the CONTRACTOR agree as follows:			
		CONTRACTOR agrees to perform and complete in a workmanlike manner, all Work required under these Bid Documents FOR North System North Trunk (NSNT) Sewer Siphon Replacement, Project No. EN20064, in accordance with the Bid Documents, and to furnish at their own expense, all labor, materials, equipment, tools, and services necessary, except such materials, equipment, and services as may be stipulated in said Bid Documents to be furnished by IEUA, and to do everything required by this Contract and the said Bid Documents.			
		For furnishing all said labor, materials, equipment, tools, and services, furnishing and removing all plant, temporary structures, tools and equipment, and doing everything required by this Contract and said Bid Documents; also for all loss and damage arising out of the nature of the Work aforesaid, or from the action of the elements, or from any unforeseen difficulties which may arise during the prosecution of the Work until its acceptance by IEUA, and for all risks of every description connected with the Work; also for all expenses resulting from the suspension or discontinuance of Work, except as in the said Bid Documents are expressly stipulated to be borne by IEUA; and for completing the Work in accordance with the requirements of said Bid Documents, IEUA will pay and said CONTRACTOR shall receive, in full compensation therefore, the price(s) set forth in this Contract.			
		That IEUA will pay the CONTRACTOR progress payments and the final payment, in accordance with the provisions of the Contract Documents, with warrants drawn on the appropriate fund or funds as required, at the prices bid in the Bidding and Contract Requirements, Section C - Bid Forms and accepted by IEUA, and set forth in this below.			
		Total Bid Price \$Two million six hundred eighty-six thousand six hundred forty Dollars.			

and <u>Zero</u> Cents.

- **D.** IEUA hereby employs the CONTRACTOR to perform the Work according to the terms of this Contract for the above-mentioned price(s), and agrees to pay the same at the time, in the manner, and upon the conditions stipulated in the said Bid Documents; and the said parties for themselves, their heirs, executors, administrators, successors, and assigns, do hereby agree to the full performance of the covenants herein contained.
- E. The Notice Inviting Bids, Instructions to Bidders, Bid Forms, Information Required of Bidder, Performance Bond, Payment Bond, Contractor's License Declaration, Specifications, Drawings, all General Conditions Special Conditions and all Project Requirements, and all Addenda issued by IEUA with respect to the foregoing prior to the opening of bids, are hereby incorporated in and made part of this Contract, as if fully set forth.
- **F.** The CONTRACTOR agrees to commence Work under this Contract on or before the date to be specified in a written "Notice To Proceed" and to complete said Work to the satisfaction of IEUA Four Hundred Twenty-Five (425) calendar days after award of the Contract. All Work shall be completed before final payment is made.
- **G**. Time is of the essence on this Contract.
- H. CONTRACTOR agrees that in case the Work is not completed before or upon the expiration of the Contract Time, damage will be sustained by IEUA, and that it is and will be impracticable to determine the actual damage which IEUA will sustain in the event and by reason of such delay, and it is therefore agreed that the CONTRACTOR shall pay to IEUA the amounts as set forth in General Conditions, Section C Changes to the Contract for each day of delay, which shall be the period between the expiration of the Contract Time and the date of final acceptance by IEUA, as liquidated damages and not as a penalty. It is further agreed that the amount stipulated for liquidated damages per day of delay is a reasonable estimate of the damages that would be sustained by IEUA, and the CONTRACTOR agrees to pay such liquidated damages as herein provided. In case the liquidated damages are not paid, the CONTRACTOR agrees that IEUA may deduct the amount thereof from any money due or that may become due to the CONTRACTOR by progress payments or otherwise under the Contract, or if said amount is not sufficient, recover the total amount.
- I. In addition to the liquidated damages, which may be imposed if the CONTRACTOR fails to complete the Work within the time agreed upon, IEUA may also deduct from any sums due or to become due to the CONTRACTOR, penalties and fines for violations of applicable local, state, and federal law.
- **J.** That the CONTRACTOR shall carry Workers' Compensation Insurance and require all subcontractors to carry Workers' Compensation Insurance as required by the California Labor Code.

- K. That the CONTRACTOR shall have furnished, prior to execution of the Contract, two bonds approved by IEUA, one in the amount of one hundred (100) percent of the Contract Price, to guarantee the faithful performance of the Work, and one in the amount of one hundred (100) percent of the Contract Price to guarantee payment of all claims for labor and materials furnished.
- L. The CONTRACTOR hereby agrees to protect, defend, indemnify and hold IEUA and its employees, Engineer, agents, officers, directors, servants and volunteers free and harmless from any and all liability, claims, judgments, costs and demands, including demands arising from injuries or death of persons (including employees of IEUA and the CONTRACTOR) and damage to property, arising directly or indirectly out of the obligation herein undertaken or out of the operations conducted by the CONTRACTOR, its employees agents, representatives or subcontractors under or in connection with this Contract to the fullest extent permitted by law.

The CONTRACTOR further agrees to investigate, handle, respond to, provide defense for and defend any such claims, demands or suit at the sole expense of the CONTRACTOR.

IN WITNESS WHEREOF, The CONTRACTOR and the General Manager of Inland Empire Utilities Agency*, thereunto duly authorized, have caused the names of said parties to be affixed hereto, each in duplicate, the day and year first above written.

M. The CONTRACTOR, by signing the contract does swear under penalty of perjury that no more than one final unappeasable finding of contempt of court by a Federal court has been issued against the CONTRACTOR within the immediately preceding two year period because of the CONTRACTOR's failure to comply with an order of a Federal court which orders the CONTRACTOR to comply with an order of the National Labor Relations Board (Public Contract Code 10296).

Inland Empire Utilities Agency*, San Bernardino County, California.	CONTRACTOR		
Ву	Ву		
General Manager			
Shivaji Deshmukh			
•	Title		

^{*} A Municipal Water District

INFORMATION ITEM 3A



Date: January 18, 2023

To: The Honorable Board of Directors From: Shivaji Deshmukh, General Manager

Committee: Finance & Administration 01/11/23

Staff Contact: Kristine Day, Assistant General Manager

Subject: Treasurer's Report of Financial Affairs

Executive Summary:

The Treasurer's Report of Financial Affairs for the month ended November 30, 2022 is submitted in a format consistent with the State requirements.

For the month of November 2022, total cash, investments, and restricted deposits of \$467,835,885 reflects a decrease of \$2,593,181 compared to the total of \$470,429,066 reported for October 2022. The decrease can be attributed to construction payments, the annual CalPERS Unfunded Pension Liability contribution, and debt service payment for the 2020A Bond. The average days cash on hand for the month ended November 2022 decreased from 297 days to 289 days.

The unrestricted Agency investment portfolio yield in November 2022 was 2.400 percent, an increase of 0.275 percent compared to the October 2022 yield of 2.125 percent. The change in yield is mainly attributed to market conditions and an increased earnings yield in the Local Agency Investment Fund and the California Asset Management Program (CAMP) accounts.

Staff's Recommendation:

The Treasurer's Report of Financial Affairs for the month ended November 30, 2022 is an information item for the Board of Director's review

Budget Impact Budgeted (Y/N): N Amendment (Y/N): N Amount for Requested Approval: Account/Project Name:

Fiscal Impact (explain if not budgeted):

Interest earned on the Agency's investment portfolio increases the Agency's overall reserves.

Full account coding (internal AP purposes only): - - - Project No.:

Prior Board Action:

On December 21, 2022 the Board of Directors received the Treasurer's Report of Financial Affairs for the month ended October 31, 2022.

Environmental Determination:

Not Applicable

Business Goal:

The Treasurer's Report of Financial Affairs is consistent with the Agency's Business Goal of Fiscal Responsibility in providing financial reporting that accounts for cash and investment activities to fund operating requirements and to optimize investment earnings.

Attachments:

Attachment 1 - Background

Attachment 2 - PowerPoint

Attachment 3 - Treasurer's Report of Financial Affairs

Board-Rec No.: 23003



Background

Subject: Treasurer's Report of Financial Affairs

The Treasurer's Report of Financial Affairs for the month ended November 30, 2022, is submitted in a format consistent with State requirements. The monthly report denotes investment transactions that have been executed in accordance with the Agency's Investment Policy (Resolution No. 2022-4-8).

Agency total cash, investments, and restricted deposits for the month of November 2022 was \$467.8 million, a decrease of \$2.6 million compared to the \$470.4 million reported for the month ended October 2022 as shown in Figure 1. The decrease can be attributed to construction payments, the annual CalPERS Unfunded Pension Liability contribution, and debt service payment for the 2020A Bond.

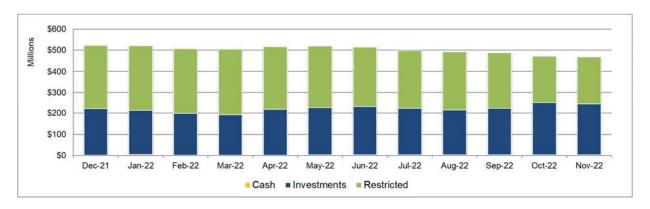


Figure 1: Cash, Investments, and Restricted Deposits

PFM continues to focus on investment discipline and maintaining a neutral duration strategy to ensure current investments align with the Agency's Investment Policy's goals of preservation of capital in the overall portfolio, provide sufficient liquidity to meet to operating requirements, and attain a market rate of return throughout budgetary and economic cycles. The Agency holds Credit Suisse Certificates of Deposits in amount of \$0.75 million maturing on March 2023. Credit Suisse has recently been the subject of negative headlines with its stock price under pressure and credit spreads widening. PFM and Agency staff continue to monitor the situation and remain comfortable continuing holding the existing position in the Agency portfolio.

Table 1 below represents the unrestricted Agency investment portfolio by authorized investment and duration with a total portfolio amount of \$243.5 million. The Agency portfolio excludes cash and restricted deposits in the amount of \$224.3 million held by member agencies and with fiscal agents, including \$74.0 million in capitalized interest and debt proceeds for the RP-5 Expansion Project.

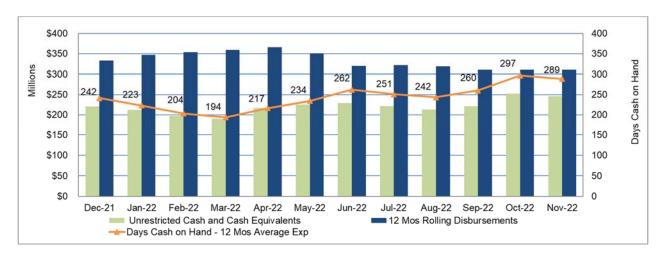
Table 1: Agency Portfolio

Authorized Investments	Allowable Novem			Value as of 30, 2022 lion)	ŗ	Average	Portfolio%
	million or %)	Under 1 Year	1-3 Years	Over 3 Years	Total	Yield %	(Unrestricted)
LAIF*- Unrestricted	\$75	\$22.4	\$0.0	\$0.0	\$22.4	2.007%	9.20%
CAMP** - Unrestricted	n/a	92.3			92.3	3.900%	37.89%
CBB*** - Sweep	40%	14.5			14.5	0.250%	5.95%
Sub-Total Agency Managed		\$129.2	\$0.0	\$0.0	\$129.2	3.162%	53.04%
Brokered Cert. of Deposit	30%	\$1.8	\$1.1	\$0.0	\$2.9	2.526%	1.21%
Medium Term Notes	30%	1.9	8.8	3.7	14.4	1.881%	5.89%
Municipal Bonds	10%	0.2	1.7	0.2	2.1	0.986%	0.88%
Supranational Bonds	20%		1.7		1.7	0.520%	0.69%
US Treasury Notes	n/a	1.9	27.1	37.8	66.8	1.673%	27.44%
US Gov't Securities	n/a	8.9	17.5		26.4	1.015%	10.85%
Sub-Total PFM Managed		\$14.7	\$57.9	\$41.7	\$114.3	1.539%	46.96%
Total		\$143.9	\$57.9	\$41.7	\$243.5	2.400%	100.0%

^{*}LAIF - Local Agency Investment Fund

Average days cash on hand is calculated using the monthly ending balance of unrestricted cash and cash equivalents divided by disbursements associated with operating expenses, debt service costs, and capital expenditures. The average days cash on hand decreased from 297 days to 289 days for the month of November 2022 as shown in Figure 2.

Figure 2: Days Cash on Hand – 12 Month Rolling Average

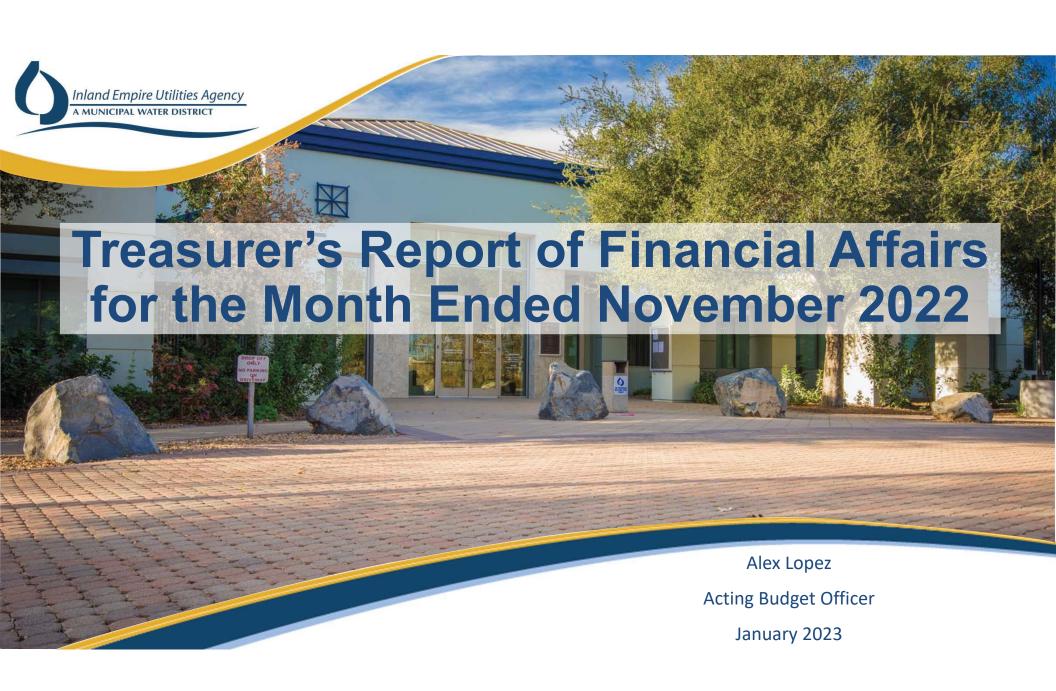


Monthly cash and investment summaries are available on the Agency's website at: https://www.ieua.org/read-our-reports/cash-and-investment/

^{**}CAMP – California Asset Management Program

^{***}CBB - Citizens Business Bank

^{+/-} due to rounding





Agency Liquidity

- Decrease in Cash, Investment, and Restricted deposits due to construction payments, CalPERS
 Unfunded Pension Liability contribution, and debt service payment for the 2020A Bond.
- Increase in Investment Portfolio Yield is primarily due to an increased earnings yield in the Local Agency Investment Fund and the California Asset Management Program (CAMP) accounts.

Description	November \$ Millions	October \$ Millions	Increase / (Decrease) \$ Millions
Investment Portfolio	\$243.5	\$249.2	(\$5.7)
Cash and Restricted Deposits	\$224.3	\$221.2	\$3.1
Total Investments, Cash, and Restricted Deposits	\$467.8	\$470.4	(\$2.6)
Investment Portfolio Yield	2.400%	2.125%	0.275%
Weighted Average Duration (Years)	1.17	1.19	(0.02)
Average Cash on Hand (Days)	289	297	(8)

Monthly cash and investment summaries available at: https://www.ieua.org/read-our-reports/cash-and-investment/

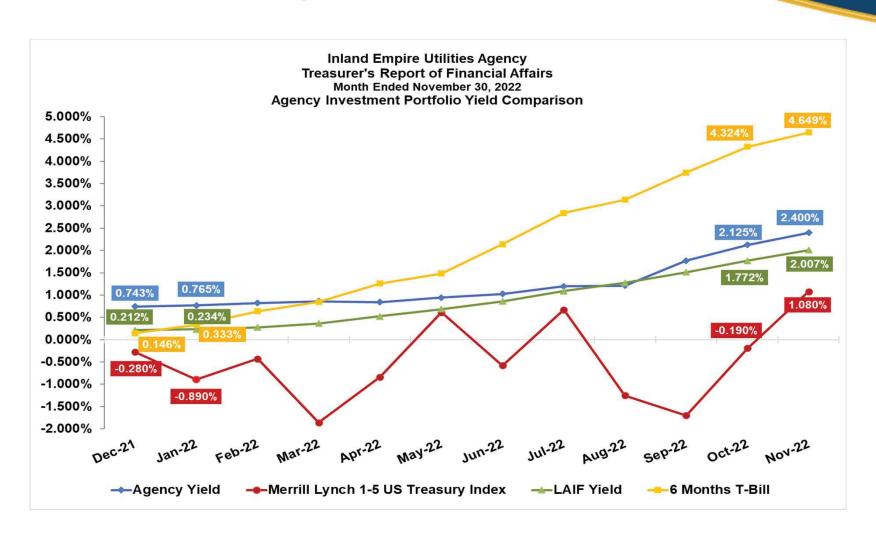


Agency Investment Position

Authorized Investments	Allowable Threshold (\$ million or %)	Under 1 Year	1 – 3 Years	Over 3 Years	Total	Average Yield %	Portfolio % (Unrestricted)
Local Agency Investment Fund	\$75	\$22.4	\$0.0	\$0.0	\$22.4	2.007%	9.20%
California Asset Management Program	n/a	92.3	0.0	0.0	92.3	3.900%	37.89%
Citizens Business Bank – Sweep	40%	14.5	0.0	0.0	14.5	0.250%	5.95%
Sub-Total Agency Managed		\$129.2	\$0.0	\$0.0	\$129.2	3.162%	53.04%
Brokered Certificates of Deposit (CD)	30%	\$1.8	\$1.1	\$0.0	\$2.9	2.526%	1.21%
Medium Term Notes	30%	1.9	8.8	3.7	14.4	1.881%	5.89%
Municipal Bonds	10%	0.2	1.7	0.2	2.1	0.986%	0.88%
Supranational Bonds	20%	0.0	1.7	0.0	1.7	0.520%	0.69%
US Treasury Notes	n/a	1.9	27.1	37.8	66.8	1.673%	27.44%
US Government Securities	n/a	8.9	17.5	0.0	26.4	1.015%	10.85%
Sub-Total PFM Managed		\$14.7	\$57.9	\$41.7	\$114.3	1.539%	46.96%
Total		\$143.9	\$57.9	\$41.7	\$243.5	2.400%	100.0%



Portfolio Yield Comparison



TREASURER'S REPORT OF FINANCIAL AFFAIRS

For the Month Ended November 30, 2022



All investment transactions have been executed in accordance with the criteria stated in the Agency's Investment Policy (Resolution No. 2022-4-8) adopted by the Inland Empire Utilities Agency's Board of Directors during its regular meeting held on April 20, 2022.

The funds anticipated to be available during the next six-month period are expected to be sufficient to meet all foreseen expenditures during the period.

* A Municipal Water District

Cash and Investment Summary Month Ended

	November	October	Variance
Cash, Bank Deposits, and Bank Investment Accounts	\$2,208,473	\$3,396,768	(\$1,188,295)
Investments			_
Agency Managed			
Citizens Business Bank (CBB) Repurchase (Sweep)	\$14,492,950	\$12,463,645	\$2,029,305
Local Agency Investment Fund (LAIF)	22,416,678	22,416,678	-
California Asset Management Program (CAMP)	92,290,575	99,982,067	(7,691,492)
Total Agency Managed Investments	129,200,203	134,862,390	(\$5,662,187)
PFM Managed			
Certificates of Deposit	\$2,935,000	\$2,935,000	\$0
Municipal Bonds	2,140,896	2,140,924	(28)
Supra-National Agency Bonds	1,669,253	1,669,220	33
Medium Term Notes	14,344,618	14,345,627	(1,009)
U.S. Treasury Notes	66,831,320	66,839,673	(8,353)
U.S. Government Sponsored Entities	26,422,221	26,423,111	(890)
Total PFM Managed Investments	114,343,308	114,353,555	(\$10,247)
Total Investments	\$243,543,511	\$249,215,945	(\$5,672,434)
Total Cash and Investments Available to the Agency	\$245,751,984	\$252,612,713	(\$6,860,729)
Restricted Deposits			
CAMP Water Connection Reserve	\$25,193,739	\$24,864,691	\$329,048
LAIF Self Insurance Reserve	6,573,509	6,573,509	-
Bond and Note Accounts	19,700,486	22,477,444	(2,776,958)
2020B Construction Accounts	55,411,171	55,377,057	34,114
Capital Capacity Reimbursement Account (CCRA) Deposits Held by Member Agencies**	85,547,318	80,785,585	4,761,733
California Employers' Retirement Benefit Trust Account - CERBT (Other Post		, ,	
Employment Benefits - OPEB)	20,051,362	18,551,681	1,499,681
Escrow Deposits	9,606,316	9,186,386	419,930
Total Restricted Deposits	\$222,083,901	\$217,816,353	\$4,267,548
Total Cash, Investments, and Restricted Deposits	\$467,835,885	\$470,429,066	(\$2,593,181)
**Tatal non-stad as of Contamber 2022			, , ,

^{**}Total reported as of September 2022

Cash and Investment Summary Month Ended

Γ						%		
	Par	Cost Basis	Term	November	%	% Yield to	Maturity	Market
	Amount	Amount	(Days)	Value	Coupon	Maturity	Date	Value
Cook Book Donosite and Book Investment Assess	nto							
Cash, Bank Deposits, and Bank Investment Accou	<u>nts</u>							
Citizens Business Bank (CBB)								
Demand Account	\$1,598,361	\$1,598,361	N/A	\$1,598,361		N/A	N/A	\$1,598,361
Payroll Checking	0 56,896	0	N/A N/A	0		N/A	N/A N/A	0
Workers' Compensation Account Subtotal CBB Accounts	\$1,655,257	56,896 \$1,655,257	N/A	56,896 \$1,655,257		N/A	N/A	56,896 \$1,655,257
Subtotal CBB Accounts	\$1,055,257	\$1,055,257		\$1,033,237				\$1,000,407
US Bank (USB)								
Custodial Money Market (Investment Mgmt.)	\$172,420	\$172,420	N/A	\$172,420		3.33%	N/A	\$172,420
Custodial Money Market (Debt Service)	378,546	378,546	N/A	378,546		3.33%	N/A	378,546
Subtotal USB Account	\$550,966	\$550,966		\$550,966		3.33%		\$550,966
Petty Cash	\$2,250	\$2,250	N/A	\$2,250		N/A	N/A	\$2,250
Total Cash, Bank Deposits and								
Bank Investment Accounts	\$2,208,473	\$2,208,473	-	\$2,208,473			-	\$2,208,473
Investments								
CBB Daily Repurchase (Sweep) Accounts								
Fannie Mae (FNMA)	\$14,492,950	\$14,492,950	N/A	\$14,492,950		0.25%	N/A	\$14,492,950
Subtotal CBB Repurchase Accounts	\$14,492,950	\$14,492,950		\$14,492,950	•	0.25%		\$14,492,950
•		, ,						
LAIF Accounts Non-Restricted Funds	\$22,416,678	\$22,416,678	N/A	\$22,416,678		2.007%	N/A	\$22,416,678
Subtotal LAIF Accounts	\$22,416,678	\$22,416,678	IN/A	\$22,416,678		2.007%	N/A	\$22,416,678
Subtotal LATE Accounts	\$22,410,076	\$22,410,070		\$22,410,070		2.007 70		\$22,410,070
CAMP Accounts								
Non-Restricted Funds	\$92,290,575	\$92,290,575	N/A	\$92,290,575		3.90%	N/A	\$92,290,575
Subtotal CAMP Accounts	\$92,290,575	\$92,290,575	, <u> </u>	\$92,290,575	•	3.90%	, <u> </u>	\$92,290,575
Subtotal Agency Managed Investment Accounts	\$129,200,204	\$129,200,204	-	\$129,200,204		3.16%	-	\$129,200,204
Purchased Contiferator of Donosit (CD-)			_				_	
Brokered Certificates of Deposit (CDs) Barclays Bank PLC NY	\$1,125,000	\$1,125,000	1153	\$1,125,000	1.05%	1.05%	02/01/23	\$1,117,910
Credit Suisse NY	\$1,125,000 745,000	\$1,125,000 745,000	724	\$1,125,000 745,000	0.59%		02/01/23	\$1,117,910 735,145
Toronto Dominion Bank NY	1,065,000	1,065,000	1312	1,065,000	5.47%		10/25/24	1,064,856
Subtotal Brokered CDs	\$2,935,000	\$2,935,000	1312	\$2,935,000	J.T/70	2.53%	10/23/24	\$2,917,911
Sabtotal B. Shorten GDS	Ψ2,755,500	Ψ2,755,000		Ψ2,755,000		2.0070		Ψω, ΣΙΙ, ΣΙΙ

Cash and Investment Summary Month Ended

Par							%		
Namourt Namo		Par	Cost Basis	Term	November	%	-	Maturity	Market
US Treasury Note		Amount	Amount	(Days)	Value	-		Date	Value
US Treasury Note	Investments (continued)			(-) -)					
US Treasury Note	US Treasury Note								
US Treasury Note	3	\$1.260.000	\$1.196.951	1630	\$1.250.639	1.25%	2.44%	07/31/23	\$1.231.453
US Treasury Note		650,000	667,088	1611	653,214	2.88%	2.25%		640,148
US Treasury Note 2,525,000 2,479,826 1786 2,515,793 2.13% 2.52% 11/30/23 2,459,902 US Treasury Note 990,000 988,608 1044 989,495 0.13% 0.17% 12/15/23 943,903 US Treasury Note 120,000 120,356 1813 120,078 2.63% 2.56% 12/31/23 117,338 US Treasury Note 810,000 866,235 917 808,317 0.13% 0.31% 01/15/24 769,880 US Treasury Note 675,000 709,778 962 691,997 2.38% 0.35% 02/29/24 656,543 US Treasury Note 2,345,000 2,355,534 1792 2,348,033 2.00% 1.90% 04/30/24 2,260,360 US Treasury Note 210,000 208,679 1059 209,338 0.25% 0.47% 05/15/24 197,138 US Treasury Note 575,000 580,930 1824 576,876 2.00% 1.78% 06/30/24 552,629 US Treasury Note 1,000,000 1,016,172 1818 1,005,408 2.13% 1.78% 07/31/24 961,250 US Treasury Note 1,310,000 1,349,146 1824 1,324,358 2.13% 1.50% 09/30/24 1,257,395 US Treasury Note 595,000 614,454 1822 602,474 2.25% 1.57% 10/31/24 571,758 US Treasury Note 1,820,000 1,876,875 1273 1,853,004 1.50% 0.58% 11/30/24 488,405 US Treasury Note 1,820,000 1,876,875 1273 1,853,004 1.50% 0.58% 11/30/24 488,405 US Treasury Note 1,445,000 1,383,588 1319 1,397,769 1.13% 2.73% 01/15/25 1,351,527 US Treasury Note 1,900,000 1,866,230 1440 1,878,613 0.25% 0.60% 05/31/25 308,391 US Treasury Note 1,900,000 1,866,230 1440 1,878,613 0.25% 0.60% 05/31/25 308,391 US Treasury Note 1,900,000 1,866,230 1440 1,878,613 0.25% 0.71% 05/31/25 1,351,527 US Treasury Note 1,900,000 1,866,230 1440 1,878,613 0.25% 0.71% 05/31/25 1,351,527 US Treasury Note 1,900,000 2,027,898 1532 2,035,087 0.25% 0.52% 0.80% 09/30/25 890,536 US Treasury Note 990,000 968,228 1463 974,612 0.25% 0.81% 09/30/25 890,536	US Treasury Note	1,875,000	1,870,898	877	1,873,368	0.25%	0.34%	11/15/23	1,796,484
US Treasury Note 990,000 988,608 1044 989,495 0.13% 0.17% 12/15/23 943,903 US Treasury Note 120,000 120,356 1813 120,078 2.63% 2.56% 12/31/23 117,338 US Treasury Note 810,000 806,235 917 808,317 0.13% 0.31% 01/15/24 769,880 US Treasury Note 675,000 709,778 962 691,997 2.38% 0.35% 02/29/24 656,543 US Treasury Note 2,345,000 2,355,534 1792 2,348,033 2.00% 1.90% 04/30/24 2,260,360 US Treasury Note 210,000 208,679 1059 209,338 0.25% 0.47% 05/15/24 197,138 US Treasury Note 575,000 580,930 1824 576,876 2.00% 1.78% 06/30/24 552,629 US Treasury Note 1,000,000 1,016,172 1818 1,005,408 2.13% 1.78% 07/31/24 961,250 US Treasury Note 1,310,000 1,349,146 1824 1,324,358 2.13% 1.50% 09/30/24 1,257,395 US Treasury Note 595,000 614,454 1822 602,474 2.25% 1.57% 10/31/24 571,758 US Treasury Note 1,820,000 1,876,875 1273 1,853,004 1.50% 0.58% 11/30/24 488,405 US Treasury Note 1,820,000 1,876,875 1273 1,853,004 1.50% 0.58% 11/30/24 488,405 US Treasury Note 1,445,000 1,383,588 1319 1,397,769 1.13% 2.73% 01/15/25 1,351,527 US Treasury Note 1,900,000 1,866,230 1440 1,878,613 0.25% 0.60% 05/31/25 308,391 US Treasury Note 1,900,000 2,027,898 1532 2,035,087 0.25% 0.81% 09/30/25 890,536 US Treasury Note 2,050,000 2,027,898 1532 2,035,087 0.25% 0.81% 09/30/25 890,536	US Treasury Note	3,450,000	3,484,904	1713	3,457,111	2.75%	2.52%	11/15/23	3,384,234
US Treasury Note 120,000 120,356 1813 120,078 2.63% 2.56% 12/31/23 117,338 US Treasury Note 810,000 806,235 917 808,317 0.13% 0.31% 01/15/24 769,880 US Treasury Note 675,000 709,778 962 691,997 2.38% 0.35% 02/29/24 656,543 US Treasury Note 2,345,000 2,355,534 1792 2,348,033 2.00% 1.90% 04/30/24 2,260,360 US Treasury Note 210,000 208,679 1059 209,338 0.25% 0.47% 05/15/24 197,138 US Treasury Note 575,000 580,930 1824 576,876 2.00% 1.78% 06/30/24 552,629 US Treasury Note 1,000,000 1,016,172 1818 1,005,408 2.13% 1.78% 07/31/24 961,250 US Treasury Note 1,310,000 1,349,146 1824 1,324,358 2.13% 1.50% 09/30/24 1,257,395 US Treasury Note 595,000 614,454 1822 602,474 2.25% 1.57% 10/31/24 571,758 US Treasury Note 1,820,000 1,876,875 1273 1,853,004 1.50% 0.58% 11/30/24 488,405 US Treasury Note 1,820,000 1,876,875 1273 1,853,004 1.50% 0.58% 11/30/24 488,405 US Treasury Note 1,445,000 1,383,588 1319 1,397,769 1.13% 2.73% 01/15/25 1,351,527 US Treasury Note 1,900,000 1,866,230 1440 1,878,613 0.25% 0.57% 05/31/25 308,391 US Treasury Note 1,900,000 1,866,230 1440 1,878,613 0.25% 0.52% 0.81% 09/30/25 890,536 US Treasury Note 2,050,000 2,027,898 1532 2,035,087 0.25% 0.81% 09/30/25 890,536	US Treasury Note	2,525,000	2,479,826	1786	2,515,793	2.13%	2.52%	11/30/23	2,459,902
US Treasury Note 810,000 806,235 917 808,317 0.13% 0.31% 01/15/24 769,880 US Treasury Note 675,000 709,778 962 691,997 2.38% 0.35% 02/29/24 656,543 US Treasury Note 2,345,000 2,355,534 1792 2,348,033 2.00% 1.90% 04/30/24 2,260,360 US Treasury Note 210,000 208,679 1059 209,338 0.25% 0.47% 05/15/24 197,138 US Treasury Note 575,000 580,930 1824 576,876 2.00% 1.78% 06/30/24 552,629 US Treasury Note 1,000,000 1,016,172 1818 1,005,408 2.13% 1.78% 07/31/24 961,250 US Treasury Note 1,310,000 1,349,146 1824 1,324,358 2.13% 1.50% 09/30/24 1,257,395 US Treasury Note 595,000 614,454 1822 602,474 2.25% 1.57% 10/31/24 571,758 US Treasury Note 510,000 521,814 1789 514,821 2.13% 1.63% 11/30/24 488,405 US Treasury Note 1,820,000 1,876,875 1273 1,853,004 1.50% 0.58% 11/30/24 488,405 US Treasury Note 1,445,000 1,383,588 1319 1,397,769 1.13% 2.73% 01/15/25 1,351,527 US Treasury Note 340,000 335,232 1475 337,052 0.25% 0.60% 05/31/25 1,351,527 US Treasury Note 1,900,000 1,866,230 1440 1,878,613 0.25% 0.71% 05/31/25 1,723,359 US Treasury Note 2,050,000 2,027,898 1532 2,035,087 0.25% 0.81% 09/30/25 890,536	US Treasury Note	990,000	988,608	1044	989,495	0.13%	0.17%	12/15/23	943,903
US Treasury Note 675,000 709,778 962 691,997 2.38% 0.35% 02/29/24 656,543 US Treasury Note 2,345,000 2,355,534 1792 2,348,033 2.00% 1.90% 04/30/24 2,260,360 US Treasury Note 210,000 208,679 1059 209,338 0.25% 0.47% 05/15/24 197,138 US Treasury Note 575,000 580,930 1824 576,876 2.00% 1.78% 06/30/24 552,629 US Treasury Note 1,000,000 1,016,172 1818 1,005,408 2.13% 1.78% 07/31/24 961,250 US Treasury Note 1,310,000 1,349,146 1824 1,324,358 2.13% 1.50% 09/30/24 1,257,395 US Treasury Note 595,000 614,454 1822 602,474 2.25% 1.57% 10/31/24 571,758 US Treasury Note 1,820,000 1,876,875 1273 1,853,004 1.50% 0.58% 11/30/24 488,405 US Treasury Note 1,445,000 1,383,588 1319 1,397,769 1.13% 2.73% 01/15/25 1,351,527 US Treasury Note 1,900,000 1,866,230 1440 1,878,613 0.25% 0.71% 05/31/25 1,723,359 US Treasury Note 2,050,000 2,027,898 1532 2,035,087 0.25% 0.81% 09/30/25 890,536	US Treasury Note	120,000	120,356	1813	120,078	2.63%	2.56%	12/31/23	117,338
US Treasury Note	US Treasury Note	810,000	806,235	917	808,317	0.13%	0.31%	01/15/24	769,880
US Treasury Note 210,000 208,679 1059 209,338 0.25% 0.47% 05/15/24 197,138 US Treasury Note 575,000 580,930 1824 576,876 2.00% 1.78% 06/30/24 552,629 US Treasury Note 1,000,000 1,016,172 1818 1,005,408 2.13% 1.78% 07/31/24 961,250 US Treasury Note 1,310,000 1,349,146 1824 1,324,358 2.13% 1.50% 09/30/24 1,257,395 US Treasury Note 595,000 614,454 1822 602,474 2.25% 1.57% 10/31/24 571,758 US Treasury Note 510,000 521,814 1789 514,821 2.13% 1.63% 11/30/24 488,405 US Treasury Note 1,820,000 1,876,875 1273 1,853,004 1.50% 0.58% 11/30/24 1,720,469 US Treasury Note 1,445,000 1,383,588 1319 1,397,769 1.13% 2.73% 01/15/25 1,351,527 US Treasury Note 1,900,000 1,866,230 1440 1,878,613 0.25% 0.60% 05/31/25 308,391 US Treasury Note 2,050,000 2,027,898 1532 2,035,087 0.25% 0.52% 08/31/25 1,844,359 US Treasury Note 990,000 968,228 1463 974,612 0.25% 0.81% 09/30/25 890,536	US Treasury Note	675,000	709,778	962	691,997	2.38%	0.35%	02/29/24	656,543
US Treasury Note 1,000,000 1,016,172 1818 1,005,408 2.13% 1.78% 06/30/24 552,629 US Treasury Note 1,000,000 1,016,172 1818 1,005,408 2.13% 1.78% 07/31/24 961,250 US Treasury Note 1,310,000 1,349,146 1824 1,324,358 2.13% 1.50% 09/30/24 1,257,395 US Treasury Note 595,000 614,454 1822 602,474 2.25% 1.57% 10/31/24 571,758 US Treasury Note 510,000 521,814 1789 514,821 2.13% 1.63% 11/30/24 488,405 US Treasury Note 1,820,000 1,876,875 1273 1,853,004 1.50% 0.58% 11/30/24 1,720,469 US Treasury Note 1,445,000 1,383,588 1319 1,397,769 1.13% 2.73% 01/15/25 1,351,527 US Treasury Note 1,900,000 335,232 1475 337,052 0.25% 0.60% 05/31/25 308,391 US Treasury Note 1,900,000 1,866,230 1440 1,878,613 0.25% 0.60% 05/31/25 1,723,359 US Treasury Note 2,050,000 2,027,898 1532 2,035,087 0.25% 0.52% 08/31/25 1,844,359 US Treasury Note 990,000 968,228 1463 974,612 0.25% 0.81% 09/30/25 890,536	US Treasury Note	2,345,000			2,348,033	2.00%	1.90%	04/30/24	2,260,360
US Treasury Note 1,000,000 1,016,172 1818 1,005,408 2.13% 1.78% 07/31/24 961,250 US Treasury Note 1,310,000 1,349,146 1824 1,324,358 2.13% 1.50% 09/30/24 1,257,395 US Treasury Note 595,000 614,454 1822 602,474 2.25% 1.57% 10/31/24 571,758 US Treasury Note 510,000 521,814 1789 514,821 2.13% 1.63% 11/30/24 488,405 US Treasury Note 1,820,000 1,876,875 1273 1,853,004 1.50% 0.58% 11/30/24 1,720,469 US Treasury Note 1,445,000 1,383,588 1319 1,397,769 1.13% 2.73% 01/15/25 1,351,527 US Treasury Note 340,000 335,232 1475 337,052 0.25% 0.60% 05/31/25 308,391 US Treasury Note 1,900,000 1,866,230 1440 1,878,613 0.25% 0.71% 05/31/25 1,723,359 US Treasury Note 990,000 968,228 1463 974,612 0.25% 0.81% 09/30/25 890,536	US Treasury Note	210,000	208,679		209,338	0.25%	0.47%	05/15/24	197,138
US Treasury Note 1,310,000 1,349,146 1824 1,324,358 2.13% 1.50% 09/30/24 1,257,395 US Treasury Note 595,000 614,454 1822 602,474 2.25% 1.57% 10/31/24 571,758 US Treasury Note 510,000 521,814 1789 514,821 2.13% 1.63% 11/30/24 488,405 US Treasury Note 1,820,000 1,876,875 1273 1,853,004 1.50% 0.58% 11/30/24 1,720,469 US Treasury Note 1,445,000 1,383,588 1319 1,397,769 1.13% 2.73% 01/15/25 1,351,527 US Treasury Note 340,000 335,232 1475 337,052 0.25% 0.60% 05/31/25 308,391 US Treasury Note 1,900,000 1,866,230 1440 1,878,613 0.25% 0.71% 05/31/25 1,723,359 US Treasury Note 2,050,000 2,027,898 1532 2,035,087 0.25% 0.81% 09/30/25 890,536	US Treasury Note	575,000	580,930	1824	576,876	2.00%	1.78%	06/30/24	552,629
US Treasury Note 595,000 614,454 1822 602,474 2.25% 1.57% 10/31/24 571,758 US Treasury Note 510,000 521,814 1789 514,821 2.13% 1.63% 11/30/24 488,405 US Treasury Note 1,820,000 1,876,875 1273 1,853,004 1.50% 0.58% 11/30/24 1,720,469 US Treasury Note 1,445,000 1,383,588 1319 1,397,769 1.13% 2.73% 01/15/25 1,351,527 US Treasury Note 340,000 335,232 1475 337,052 0.25% 0.60% 05/31/25 308,391 US Treasury Note 1,900,000 1,866,230 1440 1,878,613 0.25% 0.71% 05/31/25 1,723,359 US Treasury Note 2,050,000 2,027,898 1532 2,035,087 0.25% 0.81% 09/30/25 890,536	US Treasury Note	1,000,000	1,016,172		1,005,408	2.13%	1.78%	07/31/24	961,250
US Treasury Note 510,000 521,814 1789 514,821 2.13% 1.63% 11/30/24 488,405 US Treasury Note 1,820,000 1,876,875 1273 1,853,004 1.50% 0.58% 11/30/24 1,720,469 US Treasury Note 1,445,000 1,383,588 1319 1,397,769 1.13% 2.73% 01/15/25 1,351,527 US Treasury Note 340,000 335,232 1475 337,052 0.25% 0.60% 05/31/25 308,391 US Treasury Note 1,900,000 1,866,230 1440 1,878,613 0.25% 0.71% 05/31/25 1,723,359 US Treasury Note 2,050,000 2,027,898 1532 2,035,087 0.25% 0.81% 09/30/25 890,536	US Treasury Note	1,310,000	1,349,146	1824	1,324,358	2.13%	1.50%	09/30/24	1,257,395
US Treasury Note 1,820,000 1,876,875 1273 1,853,004 1.50% 0.58% 11/30/24 1,720,469 US Treasury Note 1,445,000 1,383,588 1319 1,397,769 1.13% 2.73% 01/15/25 1,351,527 US Treasury Note 340,000 335,232 1475 337,052 0.25% 0.60% 05/31/25 308,391 US Treasury Note 1,900,000 1,866,230 1440 1,878,613 0.25% 0.71% 05/31/25 1,723,359 US Treasury Note 2,050,000 2,027,898 1532 2,035,087 0.25% 0.52% 08/31/25 1,844,359 US Treasury Note 990,000 968,228 1463 974,612 0.25% 0.81% 09/30/25 890,536	US Treasury Note	595,000	614,454	1822	602,474	2.25%	1.57%	10/31/24	571,758
US Treasury Note 1,445,000 1,383,588 1319 1,397,769 1.13% 2.73% 01/15/25 1,351,527 US Treasury Note 340,000 335,232 1475 337,052 0.25% 0.60% 05/31/25 308,391 US Treasury Note 1,900,000 1,866,230 1440 1,878,613 0.25% 0.71% 05/31/25 1,723,359 US Treasury Note 2,050,000 2,027,898 1532 2,035,087 0.25% 0.52% 08/31/25 1,844,359 US Treasury Note 990,000 968,228 1463 974,612 0.25% 0.81% 09/30/25 890,536	US Treasury Note	510,000	521,814	1789	514,821	2.13%	1.63%	11/30/24	488,405
US Treasury Note 340,000 335,232 1475 337,052 0.25% 0.60% 05/31/25 308,391 US Treasury Note 1,900,000 1,866,230 1440 1,878,613 0.25% 0.71% 05/31/25 1,723,359 US Treasury Note 2,050,000 2,027,898 1532 2,035,087 0.25% 0.52% 08/31/25 1,844,359 US Treasury Note 990,000 968,228 1463 974,612 0.25% 0.81% 09/30/25 890,536	US Treasury Note	1,820,000	1,876,875	1273	1,853,004	1.50%	0.58%	11/30/24	1,720,469
US Treasury Note 1,900,000 1,866,230 1440 1,878,613 0.25% 0.71% 05/31/25 1,723,359 US Treasury Note 2,050,000 2,027,898 1532 2,035,087 0.25% 0.52% 08/31/25 1,844,359 US Treasury Note 990,000 968,228 1463 974,612 0.25% 0.81% 09/30/25 890,536	US Treasury Note	1,445,000	1,383,588	1319		1.13%	2.73%	01/15/25	1,351,527
US Treasury Note 2,050,000 2,027,898 1532 2,035,087 0.25% 0.52% 08/31/25 1,844,359 US Treasury Note 990,000 968,228 1463 974,612 0.25% 0.81% 09/30/25 890,536	US Treasury Note	340,000	335,232	1475	337,052	0.25%	0.60%	05/31/25	308,391
US Treasury Note 990,000 968,228 1463 974,612 0.25% 0.81% 09/30/25 890,536	US Treasury Note	1,900,000	1,866,230	1440	1,878,613	0.25%	0.71%	05/31/25	1,723,359
	US Treasury Note	2,050,000	2,027,898	1532	2,035,087	0.25%	0.52%	08/31/25	1,844,359
US Treasury Note 1,600,000 1,573,125 1463 1,581,249 0.25% 0.67% 09/30/25 1,439,250	US Treasury Note	990,000	968,228	1463	974,612	0.25%	0.81%	09/30/25	890,536
	US Treasury Note	1,600,000	1,573,125	1463	1,581,249	0.25%	0.67%	09/30/25	1,439,250
US Treasury Note 435,000 427,965 1658 430,354 0.38% 0.74% 11/30/25 389,869	US Treasury Note	435,000	427,965	1658	430,354	0.38%	0.74%	11/30/25	389,869
US Treasury Note 1,910,000 1,873,218 1623 1,885,184 0.38% 0.82% 11/30/25 1,711,838	US Treasury Note	1,910,000	1,873,218	1623	1,885,184	0.38%	0.82%	11/30/25	1,711,838
US Treasury Note 2,925,000 2,845,591 1623 2,866,603 0.38% 1.06% 11/30/25 2,621,531	US Treasury Note	2,925,000	2,845,591	1623	2,866,603	0.38%	1.06%	11/30/25	2,621,531
US Treasury Note 815,000 810,034 1814 811,917 0.38% 0.50% 12/31/25 729,552	US Treasury Note	815,000	810,034	1814	811,917	0.38%	0.50%	12/31/25	729,552
US Treasury Note 1,780,000 1,751,145 1699 1,760,876 0.38% 0.73% 12/31/25 1,593,378	US Treasury Note	1,780,000	1,751,145	1699	1,760,876	0.38%	0.73%	12/31/25	1,593,378
US Treasury Note 870,000 820,995 1730 830,598 0.38% 1.86% 01/31/26 775,659	US Treasury Note	870,000	820,995	1730	830,598	0.38%	1.86%	01/31/26	775,659
US Treasury Note 1,520,000 1,466,087 1730 1,478,024 0.38% 1.27% 01/31/26 1,355,175	US Treasury Note	1,520,000	1,466,087	1730	1,478,024	0.38%	1.27%	01/31/26	1,355,175
US Treasury Note 1,540,000 1,400,437 1730 1,421,964 0.38% 2.95% 01/31/26 1,373,006	US Treasury Note	1,540,000	1,400,437	1730	1,421,964	0.38%	2.95%	01/31/26	1,373,006
US Treasury Note 2,345,000 2,248,910 1730 2,269,830 0.38% 1.42% 01/31/26 2,090,714	US Treasury Note	2,345,000	2,248,910	1730	2,269,830	0.38%	1.42%	01/31/26	2,090,714
US Treasury Note 2,940,000 3,257,428 1730 3,141,573 2.63% 0.43% 01/31/26 2,815,969	US Treasury Note	2,940,000	3,257,428	1730	3,141,573	2.63%	0.43%	01/31/26	2,815,969
US Treasury Note 1,765,000 1,717,428 1850 1,728,489 0.50% 1.15% 02/28/26 1,575,538	US Treasury Note	1,765,000	1,717,428	1850	1,728,489	0.50%	1.15%	02/28/26	1,575,538
US Treasury Note 3,110,000 3,068,088 1821 3,082,726 0.50% 0.78% 02/28/26 2,776,161						0.50%	0.78%		
US Treasury N/B Note 1,360,000 1,359,469 1666 1,359,612 0.75% 0.76% 03/31/26 1,222,938	US Treasury N/B Note	1,360,000	1,359,469	1666	1,359,612	0.75%	0.76%	, ,	1,222,938
US Treasury N/B Note 1,464,000 1,453,192 1805 1,456,353 0.75% 0.90% 05/31/26 1,308,679	,							, ,	
US Treasury N/B Note 2,120,000 1,942,947 1805 1,964,393 0.75% 2.99% 05/31/26 1,895,081									

Cash and Investment Summary Month Ended

						%		
	Par	Cost Basis	Term	November	%	Yield to	Maturity	Market
	Amount	Amount	(Days)	Value	Coupon	Maturity	Date	Value
Investments (continued)								_
US Treasury N/B Note	890,000	819,461	1927	829,716	0.88%	2.77%	09/30/26	792,656
US Treasury N/B Note	1,190,000	1,086,851	1927	1,100,034	0.88%	3.00%	09/30/26	1,059,844
US Treasury Note	1,500,000	1,457,637	2065	1,461,381	2.25%	2.91%	02/15/27	1,402,969
US Treasury N/B Note	2,115,000	1,890,281	2139	1,905,618	0.50%	2.92%	04/30/27	1,828,153
US Treasury Note	1,055,000	936,436	2200	943,880	0.50%	2.99%	06/30/27	906,641
US Treasury Note	3,315,000	3,142,905	2246	3,151,108	2.25%	3.40%	08/15/27	3,087,094
US Treasury Note	1,965,000	1,952,181	2292	1,952,381	4.13%	4.27%	09/30/27_	1,988,948
Subtotal US Treasuries	\$67,974,000	\$66,731,234		\$66,831,320		1.67%		\$62,868,103
U.S. Government Sponsored Entities								
Freddie Mac Bond	\$1,450,000	\$1,444,461	1810	\$1,449,388	2.75%	2.83%	06/19/23	\$1,434,559
Freddie Mac Bond	1,330,000	1,326,116	1,095	1,329,266	0.25%	0.35%	06/26/23	\$1,296,894
Fannie Mae Bond	1,875,000	1,870,968	1,095	1,874,186	0.25%	0.32%	07/10/23	\$1,825,076
Fannie Mae Bond	645,000	645,000	1,092	645,000	0.36%	0.36%	08/18/23	\$624,653
Freddie Mac Bond	885,000	884,097	1,098	884,781	0.25%	0.28%	08/24/23	\$856,599
Fannie Mae Bond	855,000	853,273	1,741	854,717	2.88%	2.92%	09/12/23	\$842,555
Fannie Mae Bond	1,820,000	1,803,274	1,772	1,817,310	2.88%	3.08%	09/12/23	\$1,793,508
Freddie Mac Bond	805,000	804,203	1,095	804,732	0.25%	0.28%	12/04/23	\$770,324
Federal Home Loan Bank	870,000	895,642	1,772	875,383	3.38%	2.72%	12/08/23	\$858,876
Federal Home Loan Bank	190,000	189,327	1,824	189,838	2.50%	2.58%	02/13/24	\$185,358
Fannie Mae Bond	2,055,000	2,130,234	1,769	2,087,662	1.63%	0.85%	01/07/25	\$1,940,138
Freddie Mac Bond	1,215,000	1,214,065	1,825	1,214,588	1.50%	1.52%	02/12/25	\$1,141,426
Federal Home Loan Bank	950,000	945,288	1,824	947,765	0.50%	0.60%	04/14/25	\$868,461
Fannie Mae Bond	495,000	496,629	1,792	495,793	0.63%	0.56%	04/22/25	\$453,526
Fannie Mae Bond	1,275,000	1,272,374	1,824	1,273,743	0.63%	0.67%	04/22/25	\$1,168,173
Fannie Mae Bond	1,425,000	1,432,296	1,782	1,428,574	0.63%	0.52%	04/22/25	\$1,305,605
Fannie Mae Bond	240,000	241,126	1,716	240,609	0.50%	0.40%	06/17/25	\$218,502
Fannie Mae Bond	995,000	996,473	1,693	995,808	0.50%	0.47%	06/17/25	\$905,874
Fannie Mae Bond	1,435,000	1,441,931	1,778	1,438,621	0.50%	0.40%	06/17/25	\$1,306,461
Fannie Mae Bond	1,480,000	1,476,936	1,776	1,478,440	0.50%	0.54%	06/17/25	\$1,347,430
Freddie Mac Bond	895,000	890,543	1,824	892,647	0.30%	0.34%	07/21/25	\$810,293
	950,000	945,554	1,824	,				
Fannie Mae Bond	•	,	,	947,567	0.38%	0.47%	08/25/25	\$857,276
Freddie Mac Bond	1,365,000	1,360,891	1,824	1,362,687	0.38%	0.44%	09/23/25	\$1,228,197
Fannie Mae Bond	895,000	891,796	1,821	893,114	0.50%	0.57%	11/07/25_	\$804,452
Subtotal U.S. Gov't Sponsored Entities	\$26,395,000	\$26,452,497		\$26,422,221		1.02%		\$24,844,215
Supra-National Agency Bond	d1 (70 000	¢1.660.764	1 461	¢1.660.252	0.500/	0.520/	00/22/24	#4 FF2 222
Inter-American Development Bank Notes	\$1,670,000	\$1,668,764	1,461	\$1,669,253	0.50%	0.52%	09/23/24_	\$1,553,208
Subtotal Supra-National Agency Bond	\$1,670,000	\$1,668,764		\$1,669,253		0.52%		\$1,553,208

Cash and Investment Summary Month Ended

			$\overline{}$			0/		
	Par	Cost Basis	Term	November	%	% Yield to	Maturity	Market
	Amount	Amount	(Days)	Value	Coupon	Maturity	Date	Value
Investments (continued)				,				
Municipal Bonds								
CA State Earthquake Authority Taxable Rev	\$195,000	\$195,000	949	\$195,000	1.48%	1.48%	07/01/23	\$190,232
Maryland State GO Bond	250,000	249,930	1457	249,971	0.51%	0.52%	08/01/24	235,145
CA State Dept of Wtr Res	100,000	100,000	1578	100,000	0.56%	0.56%	12/01/24	92,281
Univ. of CA Revenue Bond	90,000	90,326	1764	90,163	0.88%	0.81%	05/15/25	81,152
Univ. of CA Revenue Bond	205,000	205,000	1764	205,000	0.88%	0.88%	05/15/25	184,846
Florida State Board of Admin. Taxable Rev	200,000	201,414	1749	200,762	1.26%	1.11%	07/01/25	179,874
Florida State Board of Admin. Taxable Rev	520,000	520,000	1749	520,000	1.26%	1.26%	07/01/25	467,672
Los Angeles CCD CA Taxable GO Bonds	375,000	375,000	1725	375,000	0.77%	0.77%	08/01/25	340,110
NJ TPK Authority	205,000	205,000	1792	205,000	1.05%	1.05%	01/01/26_	184,627
Subtotal State and Local Municipal Bonds	\$2,140,000	\$2,141,670	_	\$2,140,896		0.99%	· -	\$1,955,940
Medium Term Notes								
Bank of NY Mellon	\$610,000	\$615,588	1555	\$610,532	3.50%	3.27%	04/28/23	\$607,021
Apple Inc. Corp.	565,000	563,463	1095	564,774	0.75%	0.84%	05/11/23	555,267
UnitedHealth Group Inc	720,000	755,741	1330	725,267	3.50%	2.08%	06/15/23	715,927
Pfizer Inc	1,260,000	1,276,393	1807	1,264,066	2.95%	2.67%	03/15/24	1,236,335
Amazon Com. Inc.	560,000	559,182	1096	559,606	0.45%	0.50%	05/12/24	527,381
Walmart Inc	1,425,000	1,495,195	1768	1,447,416	2.85%	1.78%	07/08/24	1,386,958
JP Morgan Chase	570,000	570,000	1461	570,000	0.65%	0.65%	09/16/24	547,553
Bank of America	725,000	725,000	1464	725,000	0.81%	0.81%	10/24/24	693,723
John Deere Capital Corp	790,000	770,045	1542	775,163	1.25%	2.17%	01/10/25	738,384
Toyota Motor	315,000	318,078	1724	316,437	1.80%	1.58%	02/13/25	296,808
Toyota Motor	425,000	429,152	1724	426,939	1.80%	1.58%	02/13/25	400,456
Novartis Capital	1,425,000	1,475,744	1743	1,447,971	1.75%	0.98%	02/14/25	1,346,564
JP Morgan Chase	555,000	555,000	1461	555,000	0.82%	0.82%	06/01/25	516,248
JP Morgan Chase	355,000	355,000	1530	355,000	0.77%	0.77%	08/09/25	326,539
Bristol Myers	349,000	345,524	1606	346,667	0.75%	0.98%	11/13/25	314,239
Bank of Americ Corp	880,000	880,000	1746	880,000	3.38%	3.38%	04/02/26	836,782
Microsoft Corp (Callable)	1,100,000	1,112,199	1874	1,109,979	2.40%	2.14%	08/08/26	1,032,533
Target Corp	150,000	149,745	2034	149,789	1.95%	1.99%	01/15/27	137,314
Target Corp	690,000	689,579	2034	689,650	1.95%	1.96%	01/15/27	631,645
Truist Financial Corp	935,000	817,779	2234	825,362	1.13%	3.91%	08/03/27	788,931
Subtotal Medium Term Notes	\$14,404,000	\$14,458,407	_	\$14,344,618	_	1.88%	· <u>-</u>	\$13,636,606
Subtotal PFM Managed Investment Accounts	\$115,518,000	\$114,387,572	_	\$114,343,308	-	1.54%	· - -	\$107,775,984
Total Investments	\$244,718,204	\$243,587,776		\$243,543,512				\$236,976,188
(Source of Investment Amortized Cost: PFM)			-	, -,	-		-	, .,

Cash and Investment Summary Month Ended

Γ	Т	T				0/		
	Par	Cost Basis	Term	November	%	% Viold to	Maturity	Market
	Amount	Amount	(Days)	Value	6 % Coupon	Yield to Maturity	Date	Value
Restricted Deposits								
Investment Pool Accounts								
CAMP - Water Connection Reserves	\$25,193,739	\$25,193,739	N/A	\$25,193,739		3.90%	N/A	\$25,193,739
LAIF - Self Insurance Reserves	6,573,509	6,573,509	N/A	6,573,509		2.01%	N/A	6,573,509
Total Investment Pool Accounts	\$31,767,248	\$31,767,248		\$31,767,248		3.51%	· -	\$31,767,248
Bond and Note Accounts								
2017A Debt Service Accounts	\$431	\$431	N/A	\$431		0.00%	N/A	\$431
2020A Debt Service Accounts	1,094,750	1,094,750	N/A	1,094,750		0.00%	N/A	1,094,750
2020B Debt Service Accounts	39	39	N/A	39		0.00%	N/A	39
2020B Capitalized Interest Account	18,605,266	18,605,266	N/A	18,605,266		3.90%	N/A	18,605,266
Total Bond and Note Accounts	\$19,700,486	\$19,700,486	-	\$19,700,486		3.68%	-	\$19,700,486
2020B Construction Project Account								
LAIF Construction Fund	\$44,747,593	\$44,747,593	N/A	\$44,747,593		2.01%	N/A	\$44,747,593
CAMP Construction Fund	10,663,578	10,663,578		10,663,578		3.90%	N/A	10,663,578
Subtotal 2020B Construction Fund	\$55,411,171	\$55,411,171		\$55,411,171		2.37%	•	\$55,411,171
Total 2020B Construction Project Accts	\$55,411,171	\$55,411,171		\$55,411,171		2.371%		\$55,411,171
CCRA Deposits Held by Member Agencies								
City of Chino	\$13,554,646	\$13,554,646	N/A	\$13,554,646		N/A	N/A	\$13,554,646
City of Chino Hills	3,216,414	3,216,414	N/A	3,216,414		N/A	N/A	3,216,414
Cucamonga Valley Water District	14,170,514	14,170,514	N/A	14,170,514		N/A	N/A	14,170,514
City of Fontana	17,025,435	17,025,435	N/A	17,025,435		N/A	N/A	17,025,435
City of Montclair City of Ontario	4,011,734	4,011,734	N/A	4,011,734		N/A	N/A	4,011,734
City of Untario City of Upland	29,653,451 3,915,124	29,653,451 3,915,124	N/A N/A	29,653,451 3,915,124		N/A N/A	N/A N/A	29,653,451 3,915,124
			11/11		-	11/11	11/11	
Subtotal CCRA Deposits Held by Member Agencies** **Total reported as of September 2022	\$85,547,318	\$85,547,318		\$85,547,318				\$85,547,318
CalDEDS Danceite								
CalPERS Deposits CERBT Account (OPEB)	\$16,000,000	\$16,000,000	N/A	\$20,051,362		N/A	N/A	\$20,051,362
Subtotal CalPERS Deposits	\$16,000,000	\$16,000,000	IV/A	\$20,051,362	-	IN/M	11/11	\$20,051,362
Escrow Deposits	. ,,	. ,,		. ,				. ,
W. M. Lyles Construction	\$9,108,420	\$9,108,420	N/A	\$9,108,420		N/A	N/A	\$9,108,420
MNR Construction, Inc	497,896	497,896	N/A	497,896		N/A	N/A	497,896
Subtotal Escrow Deposits	\$9,606,316	\$9,606,316	-,	\$9,606,316	-	,		\$9,606,316
Total Restricted Deposits	\$218,032,539	\$218,032,539		\$222,083,901				\$222,083,901
Total Cash, Investments, and Restricted Deposits as of November 30, 2022	\$464,959,216	\$463,828,788		\$467,835,886			•	\$461,268,562
= -,	Ψ101j707j410	\$ 100,020,700	:	÷ 107,000,000	=		:	# 10 1 j 200 j 30 2

Cash and Investment Summary

Month Ended November 30, 2022

Cash, Bank Deposits, and Bank Investment Accounts

CBB Demand Account (Negative balance offset by CBB Sweep Balance) CBB Payroll Account	\$1,598,361 -
CBB Workers' Compensation Account	56,896
Subtotal Demand Deposits	\$1,655,257
Other Cash and Bank Accounts	
Petty Cash	\$2,250
Subtotal Other Cash	\$2,250
US Bank Pre-Investment Money Market Account	\$550,966
Total Cash and Bank Accounts	\$2,208,473
<u>Unrestricted Investments</u>	
CBB Repurchase (Sweep) Investments Fannie Mae (FNMA)	\$14,492,950
Subtotal CBB Repurchase (Sweep)	\$14,492,950
Local Agency Investment Fund (LAIF) LAIF Fund	\$22,416,678
Subtotal Local Agency Investment Fund	\$22,416,678
California Asset Management Program (CAMP)	
Short Term	\$92,290,575
Subtotal CAMP	\$92,290,575
Subtotal Agency Managed Investment Accounts	\$129,200,203
Brokered Certificates of Deposit	to 007 000
Brokered Certificates of Deposit	\$2,935,000
Subtotal Brokered Certificates of Deposit	\$2,935,000
Supra-National Agency Bonds Inter-American Development Bank Notes	\$1,669,253
Subtotal Supra-National Agency Bonds	\$1,669,253

Cash and Investment Summary

Month Ended November 30, 2022

Unrestricted Investments Continued

Municipal Bonds	
Subtotal State and Local Municipal Bonds	\$2,140,896
Subtotal State and Municipal Bonds	\$2,140,896
Medium Term Notes	
Medium Term Notes	\$14,344,618
Subtotal Medium Term Notes	\$14,344,618
U.S. Treasury Notes	
Treasury Note	\$66,831,320
Subtotal U.S. Treasury Notes	\$66,831,320
U.S. Government Sponsored Entities	
Fannie Mae Bank	\$16,471,146
Freddie Mac Bank	7,938,089
Federal Home Loan Bank	2,012,987
Subtotal U.S. Government Sponsored Entities	\$26,422,221
Subtotal PFM Managed Investment Accounts	\$114,343,308
Subtotal PFM Managed Investment Accounts Total Investments	\$114,343,308 \$243,543,511
_	
Total Investments Restricted Deposits Investment Pool Accounts	\$243,543,511
Total Investments Restricted Deposits Investment Pool Accounts CAMP - Water Connection Reserves	\$243,543,511 \$25,193,739
Total Investments Restricted Deposits Investment Pool Accounts	\$243,543,511
Total Investments Restricted Deposits Investment Pool Accounts CAMP - Water Connection Reserves	\$243,543,511 \$25,193,739
Total Investments Restricted Deposits Investment Pool Accounts CAMP - Water Connection Reserves LAIF - Self Insurance Fund Reserves	\$243,543,511 \$25,193,739 6,573,509
Total Investments Restricted Deposits Investment Pool Accounts CAMP - Water Connection Reserves LAIF - Self Insurance Fund Reserves Subtotal Investment Pool Accounts	\$243,543,511 \$25,193,739 6,573,509
Total Investments Restricted Deposits Investment Pool Accounts CAMP - Water Connection Reserves LAIF - Self Insurance Fund Reserves Subtotal Investment Pool Accounts Bond and Note Accounts	\$243,543,511 \$25,193,739 6,573,509 \$31,767,248
Total Investments Restricted Deposits Investment Pool Accounts CAMP - Water Connection Reserves LAIF - Self Insurance Fund Reserves Subtotal Investment Pool Accounts Bond and Note Accounts 2017A Debt Service Accounts	\$243,543,511 \$25,193,739 6,573,509 \$31,767,248
Total Investments Restricted Deposits Investment Pool Accounts CAMP - Water Connection Reserves LAIF - Self Insurance Fund Reserves Subtotal Investment Pool Accounts Bond and Note Accounts 2017A Debt Service Accounts 2020A Debt Service Accounts	\$243,543,511 \$25,193,739 6,573,509 \$31,767,248 \$431 1,094,750

Cash and Investment Summary

Month Ended November 30, 2022

Restricted Deposits Continued

2020B Construction Project Accounts	
LAIF Construction Project Accounts	\$44,747,593
CAMP Construction Project Accounts	10,663,578
Subtotal 2020B Construction Project Accounts	\$55,411,171
CCRA Deposits Held by Member Agencies	
City of Chino	\$13,554,646
Cucamonga Valley Water District	14,170,514
City of Fontana	17,025,435
City of Montclair	4,011,734
City of Ontario	29,653,451
City of Chino Hills	3,216,414
City of Upland	3,915,124
Subtotal CCRA Deposits Held by Member Agencies**	\$85,547,318
**Total reported as of September 2022	
CalPERS	
CERBT Account (OPEB)	\$20,051,362
Subtotal CalPERS Accounts	\$20,051,362
Escrow Deposits	
W.M. Lyles Construction	\$9,108,420
MNR Construction, Inc.	497,896
Subtotal Escrow Deposits	\$9,606,316
Total Restricted Deposits	\$222,083,901
Total Cash, Investments, and Restricted Deposits as of November 30, 2022	\$467,835,885
Total Cash, Investments, and Restricted Deposits as of 11/30/2022	\$467,835,885
Less: Total Cash, Investments, and Restricted Deposits as of 10/31/2022	470,429,066
Total Monthly Increase (Decrease)	(\$2,593,181)

Cash and Investment Summary

Month Ended November 30, 2022

November Purchases

No.	Date	Transaction		Investment Security	Туре	Par Amount Purchased	Investment Yield to Maturity
1	11/3/2022	Purchase	US Treasury Notes		US Treasury	\$1,965,000	4.27%
			Total Purchases			\$ 1,965,000	
Nove	ember Investr	nent Maturiti	es, Calls & Sales			D. A.	
No.	Date	Transaction		Investment Security	Type	Par Amount Matured/Sold	Investment Yield to Maturity
1	11/3/2022	Sale	US Treasury Notes		US Treasury	\$2,000,000	2.58%
			Total Maturities, Co	ills & Sales		\$ 2,000,000	

Cash and Investment Summary

Month Ended November 30, 2022

Yield

Amount Invested

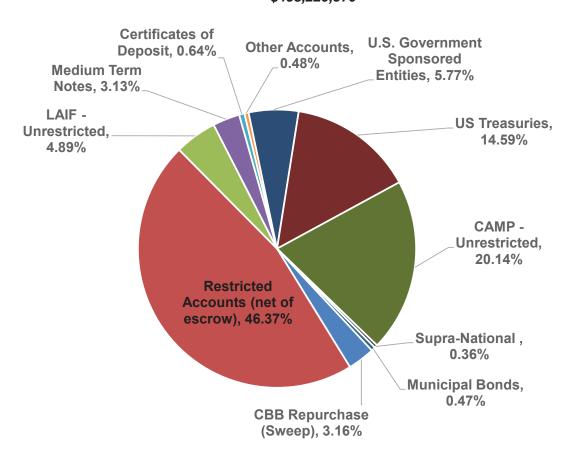
Directed investment category	Allount invested	Tielu
CBB Repurchase (Sweep)	\$14,492,950	0.250%
LAIF - Unrestricted	22,416,678	2.007%
CAMP - Unrestricted	92,290,575	3.900%
Brokered Certificates of Deposit	2,935,000	2.526%
Medium Term Notes	14,344,618	1.881%
Municipal Bonds	2,140,896	0.986%
Supra-National Bonds	1,669,253	0.520%
US Treasury Notes	66,831,320	1.673%
U.S. Government Sponsored Entities	26,422,221	1.015%
Total Investment Portfolio	\$243,543,512	
Investment Portfolio Rate of Return		2.400%
Restricted/Transitory/Other Accounts	Amount Invested	Yield
CCRA Deposits Held by Member Agencies	\$85,547,318	N/A
CalPERS OPEB (CERBT) Account	20,051,362	N/A
CAMP Restricted Water Connection Reserve	25,193,739	3.900%
LAIF Restricted Insurance Reserve	6,573,509	2.007%
US Bank - 2017A Debt Service Accounts	431	0.000%
US Bank - 2020A Refunding Bond Accounts	1,094,750	0.000%
US Bank - 2020B Revenue Note Accounts	18,605,305	3.900%
US Bank - Pre-Investment Money Market Account	550,966	3.330%
LAIF Construction Account	44,747,593	2.007%
CAMP Construction Account	10,663,578	3.900%
Citizens Business Bank - Demand Account	1,598,361	N/A
Citizens Business Bank - Workers' Compensation Account	56,896	N/A
Citizens Business Bank - Payroll Account	0	N/A
Other Accounts*	2,250	N/A
Escrow Account	9,606,316	N/A
Total Restricted/Transitory/Other Accounts	\$224,292,374	20724
Average Yield of Other Accounts		2.953%
Total Agency Directed Deposits	\$467,835,886	

^{*}Petty Cash

Directed Investment Category

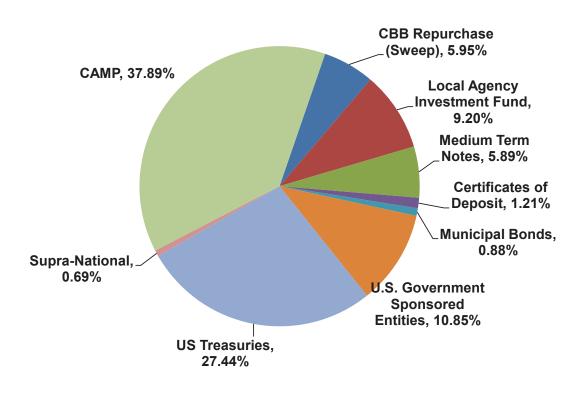
Inland Empire Utilities Agency Treasurer's Report of Financial Affairs

Month Ended November 30, 2022
Agency Investment Portfolio (Net of Escrow Accounts)
\$458,229,570



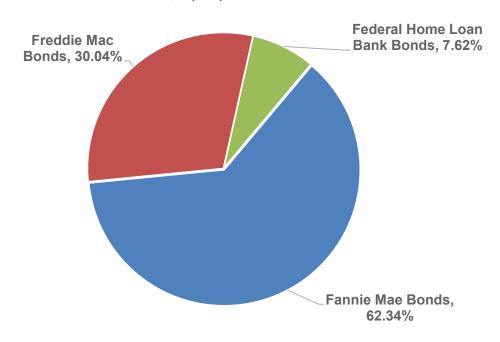
Inland Empire Utilities Agency Treasurer's Report of Financial Affairs

Month Ended November 30, 2022 Unrestricted Agency Investment Portfolio \$243,543,512



Inland Empire Utilities Agency Treasurer's Report of Financial Affairs

Month Ended November 30, 2022
U.S. Government Sponsored Entities Portfolio
\$26,422,221



Inland Empire Utilities Agency Treasurer's Report of Financial Affairs Month Ended November 30, 2022 Agency Investment Portfolio Maturity Distribution (Unrestricted) \$250,117,019

